



Office of the President

MEMORANDUM

TO: Board of Trustees

FROM: Dr. David Rankin, Interim President

DATE: June 27, 2024

RE: 2024 - 2025 Operating Budget Overview

The budget for the Southern Arkansas University Magnolia campus is submitted for your review and approval.

Tuition is \$3,690 per semester for full-time undergraduate students, enrolled in 15 hours. Students enrolled in over 15 credit hours will be assessed a per credit hour rate of \$115 on the additional credit hours. Mandatory fees for undergraduate students include a \$7 per credit hour academic enrichment fee, a \$5 per credit hour activity fee, a \$1 per credit hour activity enrichment fee, a \$19 per credit hour athletic fee, a \$13 per credit hour technology fee, a \$19.50 per credit hour facility fee, a \$4 per credit hour library fee, a \$9.50 per credit hour public safety fee, a \$5 per credit hour student recreation fee, and a \$3 per credit hour health fee. A comprehensive fee schedule is enclosed for reference.

In-state undergraduate tuition increased by \$6 per credit hour. Mandatory student fees decreased by a total of \$20 per student as the flat rate fees were removed.

The requested room and board rates for the budget year are \$3,679 per semester for traditional housing and a basic dining meal plan, which is a 3.75% increase. The board increase is attributable to the increased cost to the university from our food service contractor.

Based on the above, requests the total cost of attendance for undergraduate students enrolled in 15 credit hours a semester will increase by:

1.43% Tuition/Fees (Off-Campus students)

2.40% Tuition/Fees / Room and Board (On-Campus students)

Memorandum/Board of Trustees June 27, 2024 Page 2

Budget income estimates employ the following data and assumptions:

- Enrollment projections include a flat number of undergraduate students. The projections for graduate students use a prior year median as a baseline.
- State appropriations includes base RSA funding in categories A and B, as well as EETF funds.
- Auxiliary revenues include room and board with the current year occupancy percentages as the basis for the forecast.

Budget expenditures are driven by:

- A reserve to fund a 2.0% cost of living adjustment for teaching and staff employees has been included.
- Funds were allocated to recruit quality faculty and staff, to support growth areas, and to fund promotions and tenure. Fringe benefits have been calculated on all budgeted positions.
- Additional increases were reflected in the costs associated with the university's food service contract, cost-sharing investments in grant programs, state property insurance rates, and enhancements to the university's cybersecurity infrastructure.
- Scholarship expenses increased to address direct competition and affordability, improve student recruitment and retention, and to reflect the actual number of students eligible for merit-based scholarships or out-of-state waivers.
- The total proposed operating budget for Educational & General and Auxiliary funds for Southern Arkansas University in Magnolia is \$80,792,141.



SOUTHERN ARKANSAS UNIVERSITYTUITION and Fees

| Tuition 2024-2025 | | |
|--|-------------------------------|---------------------|
| | In-state | Out-of-state |
| Undergraduate Tuition (per hour) | \$246 | \$437 |
| Undergraduate Tuition (15 hours) | \$3,690 | \$6,555 |
| Tuition Rate for Each Hour Above 15 | \$115 | \$115 |
| Undergraduate students are considered full-time when en | rolled in 12 hours | |
| Master's Tuition (per hour) | \$320 | \$502 |
| Doctoral Tuition (per hour) | \$350 | \$350 |
| | | |
| Undergraduate Program Fees | | |
| Mandatory Fees - Per Hour | Fall/Spring | Summer |
| Academic Excellence Fee | \$7.00 | \$7.00 |
| Activity Fee | \$5.00 | N/A |
| Activity Enrichment Fee | \$1.00 | N/A |
| Athletic Fee | | N/A |
| Computer Technology Fee | | \$13.00 |
| Facility Fee | | \$19.50 |
| Library Fee | | \$4.00 |
| Public Safety Fee | | \$9.50 |
| Recreation Fee | | \$5.00 |
| Student Health Fee | • | \$3.00 |
| Total mandatory fees (15 hours) | \$1,290.00 | \$915.00 |
| Mantavia Dragram Face | | |
| Master's Program Fees | A | A |
| Master's Program Fees - Per Hour | \$90.00 | \$90.00 |
| Doctoral Program Fees | | |
| Doctoral Program Fees - Per Hour | \$50.00 | \$50.00 |
| Doctorar i Togram i ees - i er Hour | ψ30.00 | ψ30.00 |
| Other Student Initiated Fees | | |
| Freshman Orientation (BAM Registration) | \$75.00 | \$75.00 |
| Live Text Fee (one time)^ | | at cost |
| Course Change Fee (per transaction) | | \$10.00 |
| Vehicle Registration Fee (annual)^ | \$30.00 | \$20.00* |
| Late Registration Fee (per semester)^ | \$50.00 | \$50.00 |
| Deferred Payment Plan Fee | | \$40.00 |
| Late Payment Fee^ (SAU Payment Plan) | | \$60.00 |
| Reinstatement Fee^ | | N/A |
| Applied Music Fee (1 hr) | | \$40.00 |
| Applied Music Fee (2 hrs) | | \$60.00 N/A |
| Musical Instrument Usage Fee | | \$50.00 |
| Critical Maintenance Fee (business per hr) | | \$18.00 |
| Critical Maintenance Fee (education per hr) | | \$16.00 |
| Student Teaching Fee | \$100.00 | N/A |
| Critical Maintenance Fee (LPA per hr) | \$16.00 | \$16.00 |
| Laboratory Fee (per lab, non-science) | | \$10.00 |
| Critical Maintenance Fee (science per hr) | | \$18.00 |
| Laboratory Fee (per lab, science) | | \$32.00 |
| Engineering Course Fee (per hr) | | \$30.00 |
| Nursing Course Fee (per hr) | | \$20.00 |
| Nursing Fee (upon admission) | | \$100.00 \$00.00 |
| International Student Admission Fee Off-campus Fee (per hr)^ | | \$90.00 N/A |
| Online Course Fee (per rir)^\ | φ 4 .υυ \$45.00 | \$45.00 |
| Graduation Fee | | \$120.00 |
| Graduation Late Fee^ | | \$50.00 |
| Graduate School Counseling Fee | | \$30.00 |
| Graduate School Application Fee | | \$25.00 |
| Graduate School Late Application Fee | | \$100.00 |
| | | |

Refund Percentage Brackets

| Heruna Fercentage Diackets |
|---|
| Fall |
| |
| 100% |
| 80% |
| 60%September 4 - September 1 |
| 40%September 11 - September 1 |
| 20%September 18 - September 2 |
| Spring |
| 100%On or before January 1 |
| 80%January 18 - January 2 |
| 60% January 28 - February |
| 40%February 4 - February 1 |
| 20%February 11 - February 1 |
| |
| Winter and Spring Intersessions |
| 100% |
| |
| No refund after 2 nd day of class |
| Summer and Long Summer |
| 100% |
| 80%2 nd day of clas |
| 60% 3 rd - 4 th day of clas |
| 40% |
| 20% |
| O. b. Tanasa - Mb Fall and Onder |
| Sub Terms with Fall and Spring |
| 100% |
| 80% |
| 60% |
| 40% 10 th - 12 th day of clas |
| 20% 13 th - 15 th day of clas |
| Fall Term |
| All tuition, fees, and housing charges for thos |
| |

advanced registering for Fall '24 are due by: August 28, 2024.

Spring Term

All tuition, fees, and housing charges for those advanced registering for Spring '25 are due by: January 22, 2025.

Summer Term

All tuition, fees, and housing charges are due at the beginning of the summer/intersession term.

Deferred Payment Plan Dates

| Fall 2024 | Spring 2025 |
|-----------------------|----------------------|
| by August 28, 2024 | by January 22, 2025 |
| by September 13, 2024 | by February 14, 2025 |
| by October 11, 2024 | by March 14, 2025 |
| by November 15, 2024 | by April 18, 2025 |

The University reserves the right to change the amounts of fees, on-campus meals, and housing charges or to add new charges at any time such action is deemed necessary.

Book charges are not included in the stated fees.

[^] Applies to undergraduates and graduates if not purchased in fall or spring



SOUTHERN ARKANSAS UNIVERSITY™ Housing and Board Rates

Housing and Rates 2024-2025

| Traditional Residence Halls | Fall / Spring (per term) | Summer (per term) |
|-----------------------------|--------------------------|-------------------|
| Bussey Hall | \$1,811 | \$604 |
| Greene Hall | \$1,811 | \$604 |
| Harrod Hall | \$1,811 | \$604 |
| Honors Hall South* | \$1,811 | \$604 |
| Talbot Hall | \$1,811 | \$604 |
| Talley Hall | \$1,811 | \$604 |

Fall/Spring - Private rooms are an additional \$550 per semester when available. Summer - Private rooms are an additional \$175 per five-week session when available.

| Suite-style Residence Halls Fincher Hall | Fall / Spring (per term) \$2,258 | \$753 |
|---|-------------------------------------|-------------------|
| Honors Hall North Mallory Hall | \$2,258 \$2,258 | \$753 \$753 |
| Hybrid-style Residence Halls | Fall / Spring (per term) | Summer (per term) |
| Columbia Hall* | \$2,320 | \$773 |
| Magnolia Hall | \$2,320 | \$773 |
| Arkansas Hall* | \$2,320 | \$773 |
| Eichenberger Hall | \$2,320 | \$773 |
| Burns-Harsh Hall* | \$2,320 | \$773 |
| Apartments University Court (Per Bed) | Fall / Spring (per term) | Summer (per term) |
| 2 bdrm / 9 month lease | \$3,092 | \$1,030 |
| 2 bdrm / 12 month lease | \$2,783 | \$927 |
| 2 bdrm Early (12 in 9) | \$3,569 | N/A |
| University Village (Per Bed) | | |
| 2 bdrm - 9 month lease | \$3,821 | \$1,168 |
| 2 bdrm - 12 month lease | \$3,423 | \$1,140 |
| 2 bdrm - Early (12 in 9) | \$4,224 | N/A |
| 4 bdrm - 9 month lease | \$3,443 | \$1,146 |
| 4 bdrm - 12 month lease | \$3,045 | \$1,014 |
| 4 bdrm - Early (12 in 9) | \$3,712 | N/A |
| | | |
| Residence Hall Service Fee | \$50 | \$25 |

* Living-Learning Community fees may apply

| Parking Violations 2024-2025 | |
|-------------------------------------|-------|
| Disability Zone | \$100 |
| Fictitious Registration/Permit | \$50 |
| Fire Lane | \$100 |
| Improper Display/Transfer of Permit | \$25 |
| No Parking Zones/Other Parking | \$25 |
| No Permit | \$50 |
| Overline Parking | \$10 |
| Parking in Reserved | \$50 |
| Parking More Than 18" from Curb | \$10 |
| Parking on Grass | \$10 |
| Repairing Vehicles on Campus | \$10 |
| Violation of Posted Sign | \$50 |

Board Options 2024-2025

(Students living in residence halls and apartments must choose a board plan.)

Residence Hall Board Options:

Residence hall residents must choose one of the following:

| Platinum | Fall/Spring (per term) \$1.965 | Summer (per term) N/A |
|---|--------------------------------------|-----------------------------|
| (Unlimited plus \$250 DB) | . , | N/A |
| (14 Meals per week plus \$175 DB) Silver(Unlimited plus \$200 DB) | . , | \$488* |

*Summer Silver Plan has no DB

Apartment Board Options:

| Residents must choose one of the folio | owing: | |
|--|---------|-----|
| Option 1 | \$625 | N/A |
| (All DB) | | |
| Option 2 | \$675 | N/A |
| (All DB) | | |
| Option 3 | \$1,064 | N/A |
| (75 meals plus \$185 DB) | | |
| | | |

Option 4

Any of the Residence Hall options listed above

Commuter Meal Options

| Commuter 50 MP w/\$150 DE | 3\$545 |
|---------------------------|---------------|
| Commuter 25 MP w/\$100 DE | 3)\$325 |
| Declining Balance | \$125 minimum |

Declining Balance (DB)

Each time a DB purchase is made, the total cost of the food purchase is subtracted from the DB account balance. DB dollars carry over from the fall to the spring semester.

SAU Residence Halls and Apartments

SAU residence halls and apartments are available for full-time students during the sessions in which they are enrolled.

Temporary Housing

Temporary housing is provided during holidays and between terms for international students, for students who are unable to travel to their homes, and for students working locally for a fee of \$15 per night.

For dining hours, visit our website: www.SAUmag.CampusDish.com



100 East University Magnolia, AR 71753

(870) 235-4040 | (800) 332-7286 | www.**SAU**mag.edu

SOUTHERN ARKANSAS UNIVERSITY COMPARISON OF PRIOR YEAR TO CURRENT YEAR (BUDGET) -27 LINE REPORT FOR THE YEAR ENDED JUNE 30, 2025

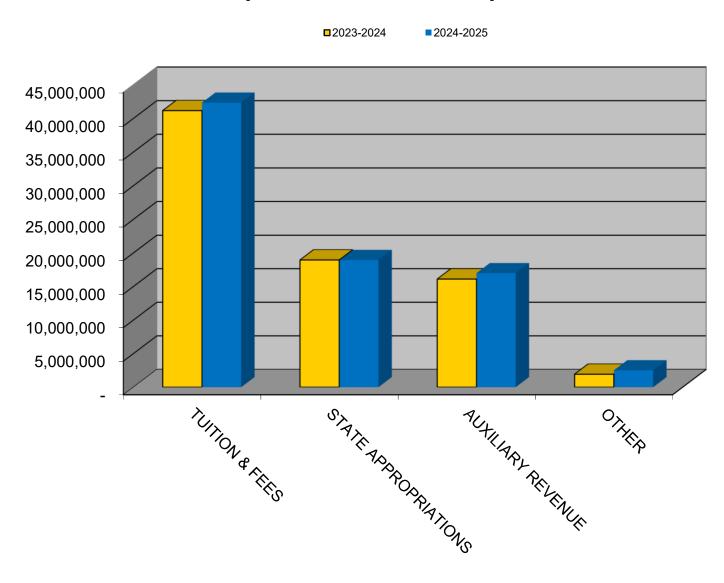
| | | 2023-2024 | 2024-2025 | | Difference | % of Total |
|----------|---------------------------------|----------------------|----------------------|----|------------|---------------|
| | REVENUE: | | | | | |
| 1 | TUITION | \$ 31,636,628 | \$ 32,458,057 | \$ | 821,429 | 40.2% |
| 2 | OTHER STUDENT FEES | 9,530,898 | 9,884,600 | | 353,702 | 12.2% |
| 3 | STATE APPROPRIATIONS | 18,949,560 | 18,948,720 | | (840) | 23.5% |
| 4 | GIFTS AND GRANTS | 1,325,870 | 1,257,447 | | (68,423) | 1.6% |
| 5 | SALES AND SERVICES | 403,050 | 760,000 | | 356,950 | 0.9% |
| 6 | OTHER | 202,500 | 497,189 | | 294,689 | 0.6% |
| 7 | TOTAL E&G REVENUE | 62,048,506 | 63,806,013 | | 1,757,507 | _ |
| 8 | AUXILIARY REVENUE | 16,112,055 | 16,986,128 | | 874,073 | 21.0% |
| 9 | TOTAL OPERATING REVENUE | 78,160,561 | 80,792,141 | | 2,631,580 | 100.0% |
| | EVDENDITUDEO. | | | | | |
| 10 | EXPENDITURES: SALARIES | 26 226 652 | 26 042 722 | | 606.090 | 33.2% |
| 10 11 | GRADUATE ASSISTANTS | 26,236,653 | 26,842,733 | | 606,080 | 33.2% 0.6% |
| 12 | STUDENT LABOR | 487,360 1,426,862 | 487,360 1,426,862 | | - | 1.8% |
| 13 | EXTRA HELP | 306,442 | 318,505 | | 12,063 | 0.4% |
| 14 | FRINGE BENEFITS | 9,240,646 | 9,483,470 | | 242,824 | 11.7% |
| 15 | SUPPLIES AND SERVICES | 9,198,630 | 9,835,724 | | 637,094 | 12.2% |
| 16 | TRAVEL | 1,184,835 | 1,184,835 | | - | 1.5% |
| 17 | UTILITIES | 3,051,395 | 2,988,895 | | (62,500) | 3.7% |
| 18 | INSURANCE | 335,643 | 448,643 | | 113,000 | 0.6% |
| 19 | SCHOLARSHIPS | 16,207,475 | 17,057,904 | | 850,429 | 21.1% |
| 20 | EQUIPMENT | 766,503 | 753,063 | | (13,440) | 0.9% |
| 21 | LIBRARY HOLDINGS | 669,205 | 671,835 | | 2,630 | 0.8% |
| 22 | TRANSFER TO (FROM) OTHER FUNDS | 1,567,290 | 1,569,009 | | 1,719 | 1.9% |
| 23 | DEBT SERVICE | 4,697,519 | 4,679,212 | | (18,307) | 5.8% |
| 24 | MAINTENANCE & SERVICE CONTRACTS | 2,784,103 | 3,044,091 | | 259,988 | 3.8% |
| 25 | TRUSTEE (HOUSING PROJECT) | - | - | | - | 0.0% |
| 26 | TOTAL OPERATING EXPENDITURES | 78,160,561 | 80,792,141 | | 2,631,580 | 100.0% |
| 27 | SURPLUS/(DEFICIT) | \$ - | \$ - | = | | |

Line#

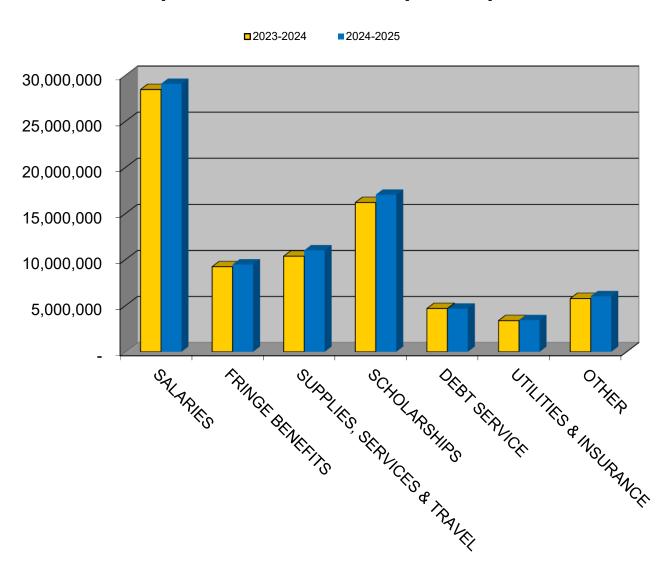
NOTES TO THE 27-LINE REPORT

- Tuition revenue reflects calculations of a flat undergraduate enrollment and the established conservative baseline for graduate enrollment. Undergraduate in-state tuition rates reflect a \$6, or 2.5%, increase per credit hour.
- 2 Mandatory student fees decreased for the budget year by removing three flat-rate fees totaling \$20 per student. This change minimized the increases to tuition and also the overall budgetary impact.
- 3 State Appropriations from the performance funding model are expected to decrease by \$71,151. This is offset by a forecasted increase in Educational Excellence Trust Funds (EETF) of \$70,311.
- 4-6 Gifts, grants, and other categories are updated to reflect actual grant and rebate revenues anticipated for the next fiscal year.
- 8 Auxiliary revenue reflects a flat residential occupancy with a 3% increase in residence hall rates and a 4.5% increase in board rates.
- A reserve for a 2.0% cost-of-living adjustment was included in the budget for teaching and staff salaries. Market adjustments on filled positions and adjustments to address capacity constrains were reflected. In addition, a limited amount of funds were budgeted to address promotions and tenure.
- The change in fringe benefits is directly related to the anticipated salary changes for the upcoming fiscal year.
- The increase in supplies and services is attributable to the university's food service contract and the investments associated with grant matching funds.
- 17-18 Utility estimates were adjusted to reflect the current utilization of natural gas and wastewater. Insurance rates increased to reflect the most current premium plus a 6.7% increase.
- Scholarship expenses increased to address direct competition and affordability, improve student recruitment and retention, and to reflect the actual number of students eligible for merit-based scholarships or out-of-state waivers.
- 24 Maintenance and service contracts reflect increases to enhance the university's cybersecurity infrastructure and supporting technology needs.

Comparison of 27-Line Report Revenues



Comparison of 27-Line Report Expenditures

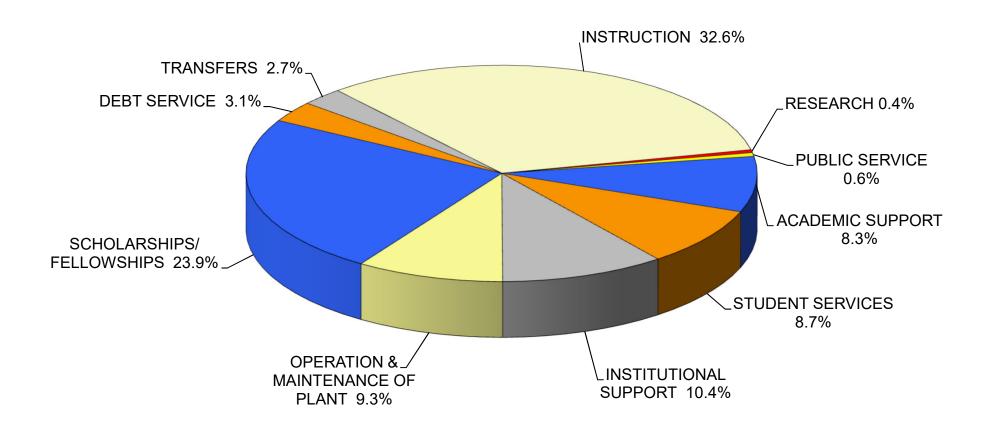


SOUTHERN ARKANSAS UNIVERSITY CURRENT FUND EXPENDITURES -- UNRESTRICTED EDUCATIONAL & GENERAL (BUDGET) MAJOR OBJECT CLASSIFICATION FOR THE YEAR ENDED JUNE 30, 2025

| | | EXTRA | | EXPENSE | DEBT | CAPITAL | | |
|----------------------------------|---------------|--------------|--------------|---------------|--------------|--------------|--------------|---------------|
| | SALARIES | HELP | BENEFITS | SUPPLIES | SERVICE | OUTLAY | TRANSFERS | TOTAL |
| INSTRUCTION | | | | | | | | |
| TEACHING SALARIES | \$ 12,452,935 | | \$ 4,120,487 | | | | | \$ 16,573,422 |
| DEPT. OPERATING EXPENSE | 1,827,366 | \$ 574,571 | 604,647 | \$ 532,953 | | \$ 287,480 | \$ 9,700 | 3,836,717 |
| OFF-CAMPUS CREDIT | - | | - | - | | | | - |
| TOTAL INSTRUCTION | 14,280,301 | 574,571 | 4,725,134 | 532,953 | - | 287,480 | 9,700 | 20,410,139 |
| RESEARCH | 39,698 | 3,100 | 59,973 | 169,946 | _ | | | 272,717 |
| PUBLIC SERVICE | 60,070 | 38,050 | 23,954 | 223,554 | _ | | | 345,628 |
| ACADEMIC SUPPORT | | | | | _ | | | |
| LIBRARIES | 367,239 | 79,810 | 141,033 | 17,290 | | 697,255 | (40,983) | 1,261,644 |
| ORGANIZED ACTIVITIES | 143,710 | 73,940 | 55,949 | 140,840 | | - | | 414,439 |
| OTHER ACADEMIC SUPPORT | 1,408,485 | 51,852 | 541,938 | 1,267,486 | | 240,163 | | 3,509,924 |
| TOTAL ACADEMIC SUPPORT | 1,919,434 | 205,602 | 738,920 | 1,425,616 | - | 937,418 | (40,983) | 5,186,007 |
| STUDENT SERVICES | 2,876,938 | 409,770 | 1,109,306 | 1,020,340 | - | - | 44,000 | 5,460,354 |
| INSTITUTIONAL SUPPORT | 3,785,530 | 148,347 | 1,456,937 | 1,249,454 | - | | (159,700) | 6,480,568 |
| OPERATION & MAINT OF PLANT | | | | | - | | | |
| UTILITIES | | | | 1,194,130 | | | | 1,194,130 |
| OTHER OPERATION & MAINT | 1,277,372 | 119,279 | 496,063 | 2,631,822 | | | | 4,524,536 |
| TOTAL OPERATION & MAINT OF PLANT | 1,277,372 | 119,279 | 496,063 | 3,825,952 | - | | 93,518 | 5,812,184 |
| SCHOLARSHIPS/FELLOWSHIPS | | | | 14,890,904 | - | | | 14,890,904 |
| DEBT SERVICE | | | | 7,500 | 1,932,908 | | | 1,940,408 |
| SUB-TOTAL | 24,239,343 | 1,498,719 | 8,610,287 | 23,346,219 | 1,932,908 | 1,224,898 | | 60,852,374 |
| TRANSFERS | | | | | | | | |
| MANDATORY | | | | | | | | |
| NON-MANDATORY | | | | | | | 1,662,441 | 1,662,441 |
| TOTAL EXPENDITURES & TRANSFERS | \$ 24,239,343 | \$ 1,498,719 | \$ 8,610,287 | \$ 23,346,219 | \$ 1,932,908 | \$ 1,224,898 | \$ 1,608,976 | \$ 62,461,350 |

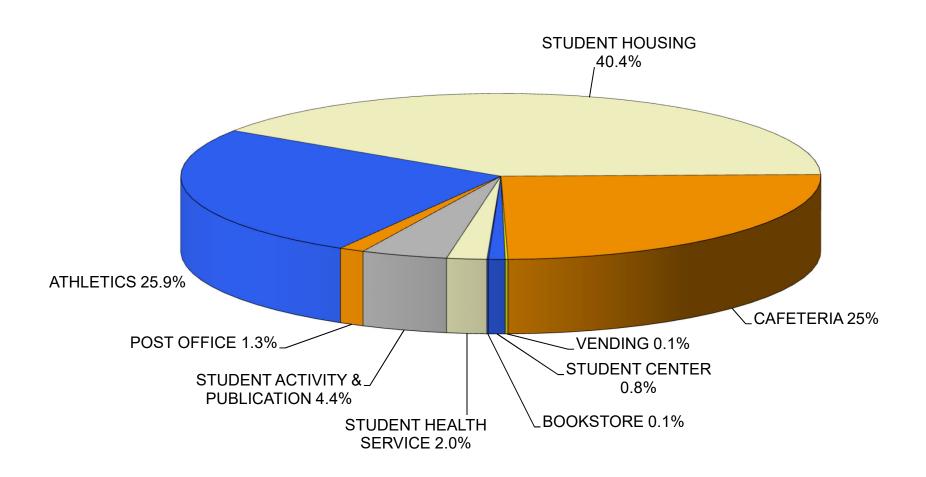
EDUCATIONAL & GENERAL EXPENDITURES

For the year ended June 30, 2025



AUXILIARY EXPENDITURES

For the year ended June 30, 2025



SOUTHERN ARKANSAS UNIVERSITY CURRENT FUND EXPENDITURES -- AUXILIARY (BUDGET) MAJOR OBJECT CLASSIFICATION FOR THE YEAR ENDED JUNE 30, 2025

| | SALARIES | EXTRA HELP | BENEFITS | EXPENSE SUPPLIES | DEBT SERVICE | CAPITAL OUTLAY | TRANSFERS | TOTAL |
|---|-------------------|------------------|------------------|---------------------|-----------------|-------------------|-------------------|---------------------|
| ATHLETICS | \$ 1,700,988 | \$ 214,918 | | \$ 3,346,358 | \$ 588,868 | | \$ (1,662,441) \$ | |
| STUDENT HOUSING FACULTY HOUSING | 424,074 | 394,330 | 147,166 | 2,437,543 6,545 | 2,157,435 | 200,000 | 1,640,490 | 7,401,038 6,545 |
| CAFETERIA VENDING | | | | 4,576,928 | | | 25,200 | 4,576,928 25,200 |
| STUDENT CENTER BOOKSTORE | 78,501 | 58,860 | 26,373 | 32,221 13,655 | | | (43,216) | 152,739 13,655 |
| STUDENT HEALTH SERVICE STUDENT ACTIVITY & PUBLICATIONS | 247,455 65,759 | 17,480 37,420 | 83,209 21,865 | 21,500 673,843 | | | _ | 369,644 798,887 |
| POST OFFICE | 86,613 | 11,000 | 28,993 | 105,280 | | | _ | 231,886 |
| SUB-TOTAL | 2,603,390 | 734,008 | 873,183 | 11,213,873 | 2,746,304 | 200,000 | (39,967) | 18,330,791 |
| TRANSFERS | | | | | | | | |
| TOTAL EXPENDITURES & TRANSFERS | \$ 2,603,390 | \$ 734,008 | \$ 873,183 | \$ 11,213,873 | \$ 2,746,304 | \$ 200,000 | \$ (39,967) | 18,330,791 |

SOUTHERN ARKANSAS UNIVERSITY REVENUE REPORT BY DEPARTMENT, FUNCTION AND FUND FOR THE YEAR ENDED JUNE 30, 2025

| Account | Account Title | Amount |
|------------------------------|---|---------------|
| 10-0000-4000 | TUITION-UG-RESSEMESTER | \$ 13,971,679 |
| 10-0000-4001 | TUITION-UG-RESSUMMER | 760,368 |
| 10-0000-4002 | TUITION-UG-NONRESSEMESTER | 9,206,335 |
| 10-0000-4003 | TUITION-UG-NONRESSUMMER | 407,000 |
| 10-0000-4004 | TUITION-GRADRESSEMESTER | 2,790,130 |
| 10-0000-4005 | TUITION-GRADRESSUMMER | 1,351,756 |
| 10-0000-4006 | TUITION-GRADNONRESSEMESTER | 3,130,991 |
| 10-0000-4007 | TUITION-GRAD-NONRESSUMMER | 497,398 |
| 10-0000-4008 | TUITION-DOCTORAL-SEMESTER | 304,000 |
| 10-0000-4009 | TUITION-DOCTORAL-SUMMER | 38,400 |
| TOTAL TUITION | N | 32,458,057 |
| 10 0000 4101 | COLIBSE EEE MILSIC | 14.060 |
| 10-0000-4101 10-0000-4102 | COURSE FEE-MUSIC COURSE FEE-NONCREDIT COURSES | 14,060 50 |
| 10-0000-4102 | COURSE FEE-NONCREDIT COURSES COURSE FEE-STUDENT TEACHING | 14,400 |
| 10-0000-4103 | COURSE FEE-STODENT TEACHING COURSE FEE-CHOIR | 3,170 |
| 10-0000-4104 | COURSE FEE-CHOIN COURSE FEE-NURSING ADMISSION | 14,420 |
| 10-0000-4105 | COURSE FEE-NORSING ADMISSION COURSE FEE-GRADUATE COUNSELING | 2,050 |
| 10-0000-4112 | COURSE FEE-GRADUATE COUNSELING COURSE FEE-LIVE TEXT | 188,430 |
| 10-0000-4112 | SCIENCE LAB FEE | 3,980 |
| 10-0000-4114 | LAB REMEDIATION FEE | 3,740 |
| 10-0000-4115 | ART LAB FEES | 920 |
| 10-0000-4117 | AGRI LAB FEES | 15,610 |
| 10-0000-4118 | BIOLOGY LAB FEES | 43,910 |
| 10-0000-4119 | CHEMISTRY LAB FEES | 24,390 |
| 10-0000-4121 | COMPUTER SCIENCE LAB FEES | 165,330 |
| 10-0000-4148 | OTHER FEE-OFF CAMPUS | 860 |
| 10-0000-4150 | OTHER FEE-COURSE CHANGE | 19,120 |
| 10-0000-4151 | OTHER FEE-GRADUATION | 163,190 |
| 10-0000-4152 | OTHER FEE-LATE REGISTRATION | 9,400 |
| 10-0000-4155 | COMPUTER/TECHNOLOGY FEE | 1,321,590 |
| 10-0000-4158 | OTHER FEE-LABS | 23,340 |
| 10-0000-4162 | COMPUTER/TECH LIBRARY | 25,420 |
| 10-0000-4163 | COMPUTER/TECH CLASSROOM | 101,660 |
| 10-0000-4164 | DEFERRED PAYMENT PLAN | 30,620 |
| 10-0000-4165 | LATE PAYMENT FEE | 75,130 |
| 10-0000-4166 | OTHER FEE-FACILITY FEE | 254,150 |
| 10-0000-4168 | OTHER FEE-LIBRARY FEE | 381,230 |
| 10-0000-4170 | FACILITY FEE - CAPITAL IMP | 1,728,240 |
| 10-0000-4170 | STUDENT RECREATION FEE | 508,310 |
| 10-0000-4172 | FRESH ORIENTATION FEES | 506,810 |
| 10-0000-4175 | GRADUATE APPLICATIONS FEES | 42,430 |
| 10-0000-4178 | PUBLIC SAFETY FEE | 965,780 |
| 10-0000-4181 | ON-LINE COURSE FEE | 881,350 |
| 10-0000-4181 | REINSTATEMENT FEE | 15,230 |
| | | |
| 10-0000-4183 | ACADEMIC EXCELLENCE FEE | 711,630 |

SOUTHERN ARKANSAS UNIVERSITY REVENUE REPORT

BY DEPARTMENT, FUNCTION AND FUND FOR THE YEAR ENDED JUNE 30, 2025

| Account | Account Title | Amount |
|------------------------------|---|------------------|
| 10-0000-4184 | CRITICAL MAINTENANCE FEE | 1,983,860 |
| 10-0000-4198 | MASTERS PROGRAM FEES | 54,120 |
| 10-0000-4199 | DOCTORAL PROGRAM FEES | 42,800 |
| TOTAL OTHER | STUDENT FEES | 9,884,600 |
| 10-0000-4200 | STATE APPRGENERAL OPER. | 16,861,877 |
| 10-0000-4200 | STATE APPRGENERAL OPER. STATE APPREDUC EXCELLENCE | 1,986,843 |
| 10-0000-4213 | STATE APPROPRIATION SYSTEM | 100,000 |
| TOTAL STATE | APPROPRIATIONS | 18,948,720 |
| | | |
| 10-0000-4303 | FOUNDATION GIFT/GRANT | 100,000 |
| 10-0000-4305 | MAGALE-LIBRARY TRUST | 42,510 |
| 10-0000-4306 | FOUNDATION SCHOLARSHIPS FEDERAL CWSP | 524,677 |
| 10-0000-4310 10-0000-4315 | SAU ENDOWMENT INCOME | 320,000 9,520 |
| 10-0000-4316 | PROFESSORSHIPS | 120,000 |
| 10-0000-4340 | INDIRECT COST-FEDERAL PROG | 135,740 |
| 10-0000-4344 | PELL ADMINSTRATION | 5,000 |
| TOTAL GIFTS A | AND GRANTS | 1,257,447 |
| 40,0000,4425 | CALEC AUTO CTICKEDS | 70,000 |
| 10-0000-4435 10-0000-4440 | SALES-AUTO STICKERS SALES-DISCARDED PROPERTY | 72,000 2,500 |
| 10-0000-4446 | SALES-ID REPLACEMENT | 3,000 |
| 10-0000-4448 | REVENUE-COPY SERVICE(NON DEPT) | 2,500 |
| 10-0000-4460 | SALES-BEEF CATTLE | 100,000 |
| 10-0000-4466 | SALES-MISC. FARM | 10,000 |
| 10-0000-4491 | INTEREST-INSURANCE | 20,000 |
| 10-0000-4493 | INTEREST-OTHER | 550,000 |
| TOTAL SALES | AND SERVICES | 760,000 |
| 10 0000 4500 | FINITE TRAFFIC | 00.000 |
| 10-0000-4500 | FINES-TRAFFIC | 30,000 |
| 10-0000-4503 10-0000-4573 | FINES-LOST LIBRARY BOOKS OPT FEE | 500 30,000 |
| 10-0000-4575 | TESTING FEE | 2,000 |
| 10-0000-4573 | SALES TAX REBATES | 279,689 |
| 10-0000-4592 | PCARD/TRAVEL CARD REBATE | 80,000 |
| 10-0000-4599 | OTHER INCOME | 65,000 |
| 10-1422-4530 | NATURAL RESOURCE RESEARCH CTR | 10,000 |
| TOTAL OTHER | INCOME | 497,189 |
| | | |
| TOTAL EDUCA | TIONAL & GENERAL REVENUE | \$ 63,806,013 |

SOUTHERN ARKANSAS UNIVERSITY REVENUE REPORT BY DEPARTMENT, FUNCTION AND FUND FOR THE YEAR ENDED JUNE 30, 2025

| Account | Department | Account Title | Amount |
|--|-------------------------|---|----------------------------|
| 20-0000-4310 | AUXILIARY | FEDERAL CWSP | \$ 147,973 |
| 20-1010-4090 | ATHLETIC ADMINISTRATION | ATHLETIC FEE | 1,855,730 |
| 20-1012-4477 | FOOTBALL | GATE RECEIPTS | 25,000 |
| 20-1013-4477 | MEN'S BASKETBALL | GATE RECEIPTS | 3,000 |
| 20-1014-4477 | BASEBALL | GATE RECEIPTS | 3,000 |
| 20-1027-4477 | SOFTBALL | GATE RECEIPTS | 500 |
| 20-2000-4173 20-2000-4413 20-2000-4427 | STUDENT HOUSING | UV SERVICE FEE RENT-RESIDENCE HALL (SUMMER) CAMPS AND CONFERENCES | 124,530 60,000 6,375 |
| | | | 190,905 |
| 20-2001-4173 20-2001-4411 | UNIVERSITY COURT | UV SERVICE FEE RENT-STUDENT APARTMENT | 1,270 85,500 |
| | | | 86,770 |
| 20-2009-4410 | MALLORY HALL | RENT-RESIDENT HALL | 342,100 |
| 20-2010-4410 | HONORS HALL-NORTH | RENT-RESIDENT HALL | 264,300 |
| 20-2011-4410 | GREENE HALL | RENT-RESIDENT HALL | 527,000 |
| 20-2012-4410 | TALBOT HALL | RENT-RESIDENT HALL | 425,900 |
| 20-2013-4410 | TALLEY HALL | RENT-RESIDENT HALL | 527,400 |
| 20-2014-4410 | HONORS HALL-SOUTH | RENT-RESIDENT HALL | 262,500 |
| 20-2015-4410 | BUSSEY HALL | RENT-RESIDENT HALL | 558,800 |
| 20-2016-4410 | HARROD HALL | RENT-RESIDENT HALL | 467,500 |
| 20-2019-4410 | FINCHER HALL | RENT-RESIDENT HALL | 338,700 |
| 20-2027-4410 | EICHENBERGER HALL | RENT-RESIDENT HALL | 201,200 |
| 20-2028-4410 | BURNS HARSH HALL | RENT-RESIDENT HALL | 380,700 |
| 20-2030-4173 20-2030-4411 | UNIVERSITY VILLAGE | UV SERVICE FEE RENT-STUDENT APARTMENT | 30,840 1,723,800 |
| | | | 1,754,640 |
| 20-3011-4412 | FACULTY HOUSING | RENT-FACULTY HOUSING | 57,440 |

SOUTHERN ARKANSAS UNIVERSITY REVENUE REPORT BY DEPARTMENT, FUNCTION AND FUND FOR THE YEAR ENDED JUNE 30, 2025

| Account | Department | Account Title | Amount |
|--|---------------------------------|--|--------------------------------|
| 20-4011-4426 20-4011-4428 20-4011-4437 | CAFETERIA | SALES-STUDENT MEALS CAFETERIA COMMISSIONS CONTRACT MAINTENANCE REIMBURSE | 5,721,375 188,805 45,000 |
| | | | 5,955,180 |
| 20-4014-4431 | VENDING-SNACK | SALES-VENDING SNACKS | 4,300 |
| 20-4016-4430 | VENDING-COKE/PEPSI | SALES-VENDING DRINKS | 40,000 |
| 20-5021-4405 | REYNOLDS CENTER | RENT- EDUC PROP | 4,000 |
| 20-5030-4408 | STORY ARENA | RENT - STORY ARENA | 4,000 |
| 20-6011-4420 | BOOKSTORE | COMMISSION SALES | 133,500 |
| 20-7011-4402 20-7011-4478 | POST OFFICE | RENT - POST OFFICE POSTAGE SALES | 2,500 90,000 |
| | | | 92,500 |
| 20-8011-4147 20-8011-4471 | HEALTH SERVICES | OTHER FEE-STUDENT HEALTH FEE REVENUE-HEALTH SERVICES | 304,980 3,000 |
| | | | 307,980 |
| 20-9013-4091 | STUDENT ACTIVITIES | STUDENT ACTIVITY FEE | 488,350 |
| 20-9014-4091 | ACTIVITY ENRICHMENT FEE | STUDENT ACTIVITY FEE | 101,660 |
| TOTAL AUXILIA | ARY REVENUES | | 15,552,528 |
| 58-0000-4493 | PRIVATIZED HOUSING | INTEREST-OTHER | 9,000 |
| 58-2023-4410 | COLUMBIA RESIDENCE HALL | RENT-RESIDENT HALL | 462,900 |
| 58-2025-4410 | MAGNOLIA RESIDENCE HALL | RENT-RESIDENT HALL | 443,600 |
| 58-2027-4410 | ARKANSAS HALL | RENT-RESIDENT HALL | 518,100 |
| TOTAL FOR PE | RIVATIZED HOUSING | | 1,433,600 |
| TOTAL FOR AL | JXILIARY & PRIVATIZED HOUSING I | REVENUES | \$ 16,986,128 |

SOUTHERN ARKANSAS UNIVERSITY E & G AND AUXILIARY EXPENSE REPORT REGULAR SALARIES

| Account | Department | Account Title | Amount |
|--|--|----------------------------|---|
| 10-0000-5010 10-1113-5010 10-1114-5010 10-1211-5010 10-1214-5010 10-1311-5010 10-1314-5010 10-1321-5010 10-1331-5010 10-1332-5010 10-1411-5010 10-1413-5010 10-1417-5010 10-1420-5010 10-1421-5010 10-1432-5010 10-1433-5010 10-1433-5010 | CURRENT E & G ACCOUNTING/ECON/FINANCE MANAGEMENT/MARKETING/MIS TEACHER EDUCATION COUNSELING & PROF STUDIES HKR HPSS ART PERFORMING ARTS & MASS COMM LANGUAGES HISTORY BEHAVIORAL/SOCIAL SCIENCES AGRICULTURE BIOLOGY NURSING PUBLIC HEALTH ENGINEERING & PHYSICS BIOCHEMISTRY & CHEMISTRY MATH & COMPUTER SCIENCE FRESH. RETENTION COURSES EDUCATION DOCTORATE PROGRAM | TEACHING SALARIES | \$ 147,000 708,233 1,065,890 491,680 467,923 494,723 372,686 677,177 634,634 537,074 549,060 491,444 585,846 721,714 63,984 646,820 394,616 1,175,340 7,416 330,276 |
| 10-5116-5010 | RESIDENTIAL LEARNING COMMUN. | | 5,100 |
| TOTAL FOR TE | ACHING SALARIES | | \$ 10,568,636 |
| 10-0000-5011 | CURRENT E & G | SUMMER TEACHING-1ST SUMMER | \$ 234,000 |
| 10-0000-5012 | CURRENT E & G | SUMMER TEACHING-2ND SUMMER | 183,200 |
| TOTAL FOR SU | IMMER TEACHING SALARIES | | \$ 417,200 |
| 10-0000-5013 | CURRENT E & G | OVERLOAD PAY-FALL | \$ 224,600 |
| 10-0000-5014 | CURRENT E & G | OVERLOAD PAY-SPRING | 161,300 |
| TOTAL FOR OV | ERLOAD PAY | | \$ 385,900 |
| 10-0000-5019 | CURRENT E & G | CAREER SERVICE BONUS | \$ 75,000 |
| 10-0000-5020 10-1110-5020 10-1113-5020 10-1114-5020 10-1210-5020 10-1211-5020 10-1214-5020 10-1221-5020 10-1310-5020 10-1311-5020 | CURRENT E & G RANKIN COLLEGE OF BUSINESS ACCOUNTING/ECON/FINANCE MANAGEMENT/MARKETING/MIS COLLEGE OF EDUCATION TEACHER EDUCATION COUNSELING & PROF STUDIES HKR HPSS COLLEGE OF LIBERAL & PERF ARTS ART | ADMINISTRATIVE SALARIES | \$ 183,000 167,147 4,500 9,000 168,183 41,691 27,226 34,801 127,304 4,500 |

SOUTHERN ARKANSAS UNIVERSITY E & G AND AUXILIARY EXPENSE REPORT REGULAR SALARIES

| Account | Department | Account Title | Amount |
|--------------|--------------------------------|---------------|---------|
| 10-1314-5020 | PERFORMING ARTS & MASS COMM | | 55,000 |
| 10-1321-5020 | LANGUAGES | | 4,500 |
| 10-1323-5020 | WRITING CENTER | | 29,746 |
| 10-1324-5020 | TRANSITIONAL STUDIES | | 8,000 |
| 10-1331-5020 | HISTORY | | 4,500 |
| 10-1332-5020 | BEHAVIORAL/SOCIAL SCIENCES | | 31,851 |
| 10-1410-5020 | COLLEGE OF SCI & ENGINEERING | | 157,954 |
| 10-1411-5020 | AGRICULTURE | | 51,155 |
| 10-1412-5020 | BIOLOGY | | 4,500 |
| 10-1413-5020 | NURSING | | 103,775 |
| 10-1420-5020 | ENGINEERING & PHYSICS | | 47,890 |
| 10-1421-5020 | BIOCHEMISTRY & CHEMISTRY | | 6,500 |
| 10-1422-5020 | NATURAL RESOURCE RESEARCH CTR | | 49,340 |
| 10-1432-5020 | MATH & COMPUTER SCIENCE | | 72,397 |
| 10-1433-5020 | FRESH. RETENTION COURSES | | 18,662 |
| 10-1450-5020 | HONORS COLLEGE | | 77,334 |
| 10-1454-5020 | INTERNATIONAL PROCESS. SERVICE | | 6,000 |
| 10-1463-5020 | CENTER FOR ECONOMIC EDUCATION | | 20,244 |
| 10-1485-5020 | CONCURRENT | | 39,924 |
| 10-1510-5020 | SCHOOL OF GRADUATE STUDIES | | 195,742 |
| 10-2365-5020 | C/S SMALL BUSINESS DEV-FY24 | | 19,849 |
| 10-2366-5020 | C/S SMALL BUSINESS DEV-FY25 | | 19,849 |
| 10-3050-5020 | ECONOMIC DEVELOPMENT | | 10,200 |
| 10-3196-5020 | SAU ON THE SQUARE | | 34,081 |
| 10-3200-5020 | VISTA PROGRAM | | 15,789 |
| 10-4000-5020 | ACADEMIC SUPPORT | | 49,221 |
| 10-4010-5020 | LIBRARY | | 367,239 |
| 10-4300-5020 | FARM | | 124,657 |
| 10-4302-5020 | OUTDOOR CAMPUS (LANEY) | | 19,053 |
| 10-4509-5020 | ACADEMY PROFESSIONAL DEVELOP | | 6,000 |
| 10-4515-5020 | FACULTY EVALUATIONS | | 2,500 |
| 10-4517-5020 | ACADEMIC ACCREDITATION | | 5,000 |
| 10-4518-5020 | INSTITUTIONAL EFFECTIVENESS | | 86,558 |
| 10-4519-5020 | CQI CONTINUOUS IMPROVEMENT | | 30,000 |
| 10-4521-5020 | TITLE IX | | 5,000 |
| 10-4523-5020 | INFORMATION TECH SERVICES | | 730,530 |
| 10-4570-5020 | ADVISING CENTER | | 194,286 |
| 10-4572-5020 | ACADEMIC ADVISORS | | 151,377 |
| 10-4575-5020 | DISTANCE LEARNING | | 148,013 |
| 10-5100-5020 | OFFICE OF STUDENT LIFE | | 178,899 |
| 10-5110-5020 | STUDENT ACTIVITIES | | 164,835 |
| 10-5116-5020 | RESIDENTIAL LEARNING COMMUN. | | 1,200 |
| 10-5125-5020 | MULTICULTURAL SERVICES | | 63,752 |
| 10-5202-5020 | DISC GOLF TEAM | | 3,000 |
| 10-5203-5020 | E-SPORTS TEAM | | 3,000 |
| 10-5204-5020 | POWERLIFTING | | 3,000 |
| 10-5205-5020 | SOCCER | | 3,000 |
| 10-5206-5020 | ARCHERY | | 3,000 |
| 10-5207-5020 | CORNHOLE | | 3,000 |
| 10-5208-5020 | DANCE | | 3,000 |
| 10-5220-5020 | CHEERLEADERS | | 4,000 |
| 10-5225-5020 | MULERIDER ACTIVITY CENTER | | 112,314 |

SOUTHERN ARKANSAS UNIVERSITY E & G AND AUXILIARY EXPENSE REPORT REGULAR SALARIES

| Account | Department | Account Title | Amount |
|--------------|-------------------------------|---------------|------------|
| 10-5226-5020 | MAC CLUB SPORTS | | 26,508 |
| 10-5300-5020 | DEPARTMENT OF CAREER SERVICES | | 79,199 |
| 10-5310-5020 | TESTING/DISABILITY SERVICES | | 80,618 |
| 10-5310-5020 | COUNSELING SERVICES | | 213,855 |
| | | | |
| 10-5318-5020 | EARLY INTERVENTION SERVICES | | 84,196 |
| 10-5400-5020 | FINANCIAL AID | | 433,682 |
| 10-5425-5020 | BUSINESS OFFICE | | 243,995 |
| 10-5450-5020 | STUDENT AID COMPLIANCE | | 6,000 |
| 10-5500-5020 | ENROLLMENT SERVICES | | 564,841 |
| 10-5504-5020 | UNIVERSITY OUTREACH-TEXAS | | 123,000 |
| 10-5505-5020 | OFFICE OF INTERNATIONAL STU | | 200,222 |
| 10-5550-5020 | ENROLLMENT RELATIONS | | 47,713 |
| 10-5600-5020 | REGISTRAR | | 227,109 |
| 10-6001-5020 | AGENCY TRANSFERS | | 24,828 |
| 10-6110-5020 | PRESIDENT | | 348,063 |
| 10-6116-5020 | EXTERNAL RELATIONS | | 102,500 |
| 10-6120-5020 | VP ACADEMIC AFFAIRS | | 220,034 |
| 10-6130-5020 | VP ADMIN/LEGAL COUNSEL | | 146,053 |
| 10-6135-5020 | VP FINANCE | | 146,311 |
| 10-6140-5020 | VP STUDENT AFFAIRS | | 246,004 |
| 10-6160-5020 | INSTITUTIONAL RESEARCH | | 70,701 |
| 10-6200-5020 | OFFICE OF ACCOUNTING | | 259,004 |
| 10-6300-5020 | HUMAN RESOURCES | | 125,442 |
| 10-6305-5020 | OFFICE OF PURCHASING/PAYROLL | | 163,253 |
| 10-6312-5020 | TELEPHONE - ENROLLMENT | | 24,801 |
| 10-6320-5020 | MOTOR POOL | | 41,151 |
| 10-6330-5020 | UNIVERSITY POLICE | | 453,232 |
| 10-6331-5020 | POLICE - PUBLIC SAFETY FEE | | 41,000 |
| 10-6400-5020 | ADMINISTRATIVE TECHNOLOGY | | 103,585 |
| 10-6410-5020 | ALUMNI | | 194,494 |
| 10-6420-5020 | SAU FOUNDATION | | 174,523 |
| 10-6421-5020 | DEVELOPMENT | | 431,317 |
| 10-6439-5020 | COMMUNICATIONS (WEB) | | 75,714 |
| 10-6440-5020 | COMMUNICATIONS CENTER | | 393,520 |
| 10-7100-5020 | PLANT ADMINISTRATION | | 423,428 |
| 10-7200-5020 | BUILDING MAINT. | | 47,891 |
| 10-7210-5020 | CARPENTRY SHOP | | 154,112 |
| 10-7215-5020 | ELECTRICAL SHOP | | 91,375 |
| 10-7220-5020 | HVAC SHOP | | 127,938 |
| 10-7225-5020 | PAINT SHOP | | 33,280 |
| 10-7230-5020 | PLUMBING SHOP | | 70,405 |
| 10-7300-5020 | CUSTODIAL | | 57,553 |
| 10-7500-5020 | GROUNDS MAINT. | | 271,390 |
| TOTAL FOR E | DUCATIONAL & GENERAL | | 11,711,408 |
| 20-1010-5020 | ATHLETIC ADMINISTRATION | | 369,324 |
| 20-1011-5020 | SPORTS INFORMATION | | 87,125 |
| 20-1012-5020 | FOOTBALL | | 308,725 |
| 20-1013-5020 | MEN'S BASKETBALL | | 86,100 |
| 20-1014-5020 | BASEBALL | | 97,694 |
| 20-1016-5020 | WOMEN'S BASKETBALL | | 58,870 |

| Account | Department | Account Title | Amount |
|------------------------------|--|--------------------------|----------------------|
| 20-1017-5020 | VOLLEYBALL | | 92,084 |
| 20-1017-5020 | MEN'S TENNIS | | 46,387 |
| 20-1019-5020 | MEN'S GOLF | | 41,565 |
| 20-1020-5020 | ATHLETIC TRAINER | | 151,375 |
| 20-1020-5020 | RODEO | | 35,285 |
| 20-1023-5020 | MEN'S CROSS COUNTRY/TRACK | | 68,253 |
| 20-1027-5020 | SOFTBALL | | 101,996 |
| 20-1027-5020 | WOMEN'S CROSS COUNTRY/TRACK | | 68,253 |
| 20-1023-5020 | WOMEN'S GOLF | | 41,565 |
| 20-1035-5020 | WOMEN'S TENNIS | | 46,387 |
| 20-2000-5020 | STUDENT HOUSING | | 406,074 |
| 20-5021-5020 | REYNOLDS CENTER | | 43,216 |
| 20-5030-5020 | STORY ARENA | | 35,285 |
| 20-7011-5020 | POST OFFICE | | 86,613 |
| 20-8011-5020 | | | |
| 20-9011-5020 | HEALTH SERVICES | | 247,455 |
| | BRAY | | 2,000 |
| 20-9082-5020 | BAND CAMP | | 7,700 |
| 20-9405-5020 | TRAP SHOOTING | | 56,059 |
| 58-2023-5020 | COLUMBIA RESIDENCE HALL | | 6,000 |
| 58-2025-5020 | MAGNOLIA RESIDENCE HALL | | 6,000 |
| 58-2027-5020 | ARKANSAS HALL | | 6,000 |
| TOTAL FOR AL | JXILIARY | | 2,603,390 |
| TOTAL FOR AL | DMINISTRATIVE SALARIES | | \$ 14,314,798 |
| 10-0000-5040 | CURRENT E & G | SALARY CONTINGENCY | \$ 31,199 |
| 10-0000-5045 10-1575-5045 | CURRENT E & G EDUCATION DOCTORATE PROGRAM | ADJUNCTS-FALL | \$ 397,800 13,500 |
| 10-15/5-5045 | EDUCATION DOCTORATE PROGRAM | | 13,300 |
| | | | 411,300 |
| | | | |
| 10-0000-5046 | CURRENT E & G | ADJUNCTS-SPRING | 403,300 |
| 10-1575-5046 | EDUCATION DOCTORATE PROGRAM | | 11,300 |
| | | | 414,600 |
| 10 0000 5047 | CLIDDENT E 8 C | ADJUNCTS-1ST SUMMER | 00 000 |
| 10-0000-5047 10-1575-5047 | CURRENT E & G EDUCATION DOCTORATE PROGRAM | ADJUNC 13-131 SUIVIIVIER | 88,800 20,000 |
| 10-13/3-304/ | LUGGATION DOCTORATE PROGRAM | | 20,000 |
| | | | 108,800 |
| | | | |

| Account | Department | Account Title | | Amount |
|------------------------------|--|---------------------|-----|-----------------|
| 10-0000-5048 10-1575-5048 | CURRENT E & G EDUCATION DOCTORATE PROGRAM | ADJUNCTS-2ND SUMMER | | 62,300 2,300 |
| | | | | 64,600 |
| TOTAL FOR AL | DJUNCTS | | _\$ | 999,300 |
| TOTAL FOR RE | EGULAR SALARIES | | \$ | 26,792,033 |

SOUTHERN ARKANSAS UNIVERSITY E & G AND AUXILIARY EXPENSE REPORT GRADUATE ASSISTANTS AND EXTRA HELP FOR THE YEAR ENDED JUNE 30, 2025

| Account | Department | Account Title | , | Amount |
|------------------------------|-------------------------------------|---------------------|-----|--------------|
| 10-1510-5025 | SCHOOL OF GRADUATE STUDIES | GRADUATE ASSISTANTS | \$ | 298,240 |
| | | | | |
| 20-1010-5025 | ATHLETIC ADMINISTRATION | GRADUATE ASSISTANTS | | 133,200 |
| 20-2000-5025 | STUDENT HOUSING | | | 29,280 |
| 20-9013-5025 | STUDENT ACTIVITIES | | | 26,640 |
| TOTAL FOR AL | JXILIARY - GRADUATE ASSISTANTS | | | 189,120 |
| TOTAL FOR GI | RADUATE ASSISTANTS | | _\$ | 487,360 |
| 10-1110-5030 | RANKIN COLLEGE OF BUSINESS | EXTRA HELP SALARIES | \$ | 500 |
| 10-1114-5030 | MANAGEMENT/MARKETING/MIS | EXTRATILLI GALARILO | Ψ | 12,063 |
| 10-1114-5030 | COLLEGE OF EDUCATION | | | 1,700 |
| 10-1314-5030 | PERFORMING ARTS & MASS COMM | | | 4,100 |
| 10-1316-5030 | THEATRE PRODUCTION | | | 1,000 |
| 10-1321-5030 | LANGUAGES | | | 8,000 |
| 10-1410-5030 | COLLEGE OF SCI & ENGINEERING | | | 1,000 |
| 10-1412-5030 | BIOLOGY | | | 1,000 |
| 10-1422-5030 | NATURAL RESOURCE RESEARCH CTR | | | 2,500 |
| 10-1432-5030 | MATH & COMPUTER SCIENCE | | | 1,000 |
| 10-1450-5030 | HONORS COLLEGE | | | 500 |
| 10-1510-5030 | SCHOOL OF GRADUATE STUDIES | | | 1,000 |
| 10-3195-5030 | COMMUNITY ENRICHMENT | | | 500 |
| 10-3196-5030 | SAU ON THE SQUARE | | | 5,000 |
| 10-3461-5030 | COMMUNITY EDUCATION | | | 6,000 |
| 10-4010-5030 | LIBRARY | | | 500 |
| 10-4300-5030 | FARM | | | 10,000 |
| 10-4517-5030 | ACADEMIC ACCREDITATION | | | 1,000 |
| 10-4518-5030 | INSTITUTIONAL EFFECTIVENESS | | | 5,000 |
| 10-4521-5030 | TITLE IX | | | 5,800 |
| 10-4530-5030 | TECHNOLOGY COMPUTER LAB | | | 2,902 |
| 10-4575-5030 | DISTANCE LEARNING | | | 500 |
| 10-5100-5030 | OFFICE OF STUDENT LIFE CHEERLEADERS | | | 400 |
| 10-5220-5030 | MULERIDER ACTIVITY CENTER | | | 1,300 |
| 10-5225-5030 | EARLY INTERVENTION SERVICES | | | 1,000 300 |
| 10-5318-5030 10-5400-5030 | FINANCIAL AID | | | 22,000 |
| 10-5500-5030 | ENROLLMENT SERVICES | | | 5,000 |
| 10-5505-5030 | OFFICE OF INTERNATIONAL STU | | | 3,500 |
| 10-5560-5030 | FRESHMEN ORIENTATION (BAM) | | | 6,000 |
| 10-6140-5030 | VP STUDENT AFFAIRS | | | 1,000 |
| 10-6180-5030 | OVERSTREET | | | 1,000 |
| 10-6300-5030 | HUMAN RESOURCES | | | 10,000 |
| 10-6330-5030 | UNIVERSITY POLICE | | | 6,000 |
| 10-6421-5030 | DEVELOPMENT | | | 2,500 |
| 10-6440-5030 | COMMUNICATIONS CENTER | | | 10,640 |
| | | | | , |

SOUTHERN ARKANSAS UNIVERSITY E & G AND AUXILIARY EXPENSE REPORT GRADUATE ASSISTANTS AND EXTRA HELP FOR THE YEAR ENDED JUNE 30, 2025

| Account | Department | Account Title | A | Amount |
|--------------|--------------------------------|---------------------|----|---------|
| 10-6450-5030 | COMMENCEMENT | | | 500 |
| 10-7100-5030 | PLANT ADMINISTRATION | | | 17,800 |
| 10-7200-5030 | BUILDING MAINT. | | | 55,000 |
| TOTAL FOR E | & G - EXTRA HELP SALARIES | | | 215,505 |
| 20-2000-5030 | STUDENT HOUSING | EXTRA HELP SALARIES | | 85,000 |
| 20-5021-5030 | REYNOLDS CENTER | | | 1,000 |
| 20-5030-5030 | STORY ARENA | | | 2,500 |
| 20-7011-5030 | POST OFFICE | | | 2,500 |
| 20-8011-5030 | HEALTH SERVICES | | | 12,000 |
| TOTAL FOR A | JXILIARY - EXTRA HELP SALARIES | | | 103,000 |
| TOTAL FOR EX | KTRA HELP SALARIES | | \$ | 318,505 |
| TOTAL FOR G | RADUATE ASSISTANTS AND EXTRA | HELP SALARIES | \$ | 805,865 |

SOUTHERN ARKANSAS UNIVERSITY E & G AND AUXILIARY EXPENSE REPORT STUDENT LABOR

| Account | Department | Account Title | | Amount |
|--------------------|-------------------------------|---------------|----|---------|
| 10-1110-5130 | RANKIN COLLEGE OF BUSINESS | FED CWSP | \$ | 5,460 |
| 10-1113-5130 | ACCOUNTING/ECON/FINANCE | | • | 6,250 |
| 10-1114-5130 | MANAGEMENT/MARKETING/MIS | | | 5,460 |
| 10-1211-5130 | TEACHER EDUCATION | | | 5,121 |
| 10-1221-5130 | HKR HPSS | | | 7,276 |
| 10-1223-5130 | ATHLETIC TRAINING | | | 2,290 |
| 10-1311-5130 | ART | | | 2,000 |
| 10-1314-5130 | PERFORMING ARTS & MASS COMM | | | 1,685 |
| 10-1316-5130 | THEATRE PRODUCTION | | | 26,270 |
| 10-1318-5130 | BAND | | | 6,000 |
| 10-1319-5130 | CHOIR | | | 1,750 |
| 10-1321-5130 | LANGUAGES | | | 6,735 |
| 10-1323-5130 | WRITING CENTER | | | 8,000 |
| 10-1331-5130 | HISTORY | | | 4,000 |
| 10-1332-5130 | BEHAVIORAL/SOCIAL SCIENCES | | | 3,000 |
| 10-1410-5130 | COLLEGE OF SCI & ENGINEERING | | | 6,000 |
| 10-1411-5130 | AGRICULTURE | | | 17,000 |
| 10-1412-5130 | BIOLOGY | | | 22,000 |
| 10-1413-5130 | NURSING | | | 7,000 |
| 10-1420-5130 | ENGINEERING & PHYSICS | | | 10,000 |
| 10-1421-5130 | BIOCHEMISTRY & CHEMISTRY | | | 6,620 |
| 10-1422-5130 | NATURAL RESOURCE RESEARCH CTR | | | 13,000 |
| 10-1432-5130 | MATH & COMPUTER SCIENCE | | | 7,660 |
| 10-1450-5130 | HONORS COLLEGE | | | 1,020 |
| 10-2310-5130 | C/S UPWARD BOUND | | | 3,100 |
| 10-3196-5130 | SAU ON THE SQUARE | | | 26,550 |
| 10-4010-5130 | LIBRARY | | | 79,310 |
| 10-4300-5130 | FARM | | | 31,940 |
| 10-4301-5130 | MONROE FARM | | | 1,000 |
| 10-4432-5130 | MATH LAB | | | 2,650 |
| 10-4518-5130 | INSTITUTIONAL EFFECTIVENESS | | | 1,000 |
| 10-4521-5130 | TITLE IX | | | 1,250 |
| 10-4530-5130 | TECHNOLOGY COMPUTER LAB | | | 12,000 |
| 10-4570-5130 | ADVISING CENTER | | | 2,940 |
| 10-5130-5130 | ACTIVITIES SET UP | | | 4,000 |
| 10-5310-5130 | TESTING/DISABILITY SERVICES | | | 4,000 |
| 10-5311-5130 | COUNSELING SERVICES | | | 3,000 |
| 10-5315-5130 | ADAPT | | | 1,070 |
| 10-5317-5130 | TEAM STUDY | | | 11,360 |
| 10-5318-5130 | EARLY INTERVENTION SERVICES | | | 5,000 |
| 10-5400-5130 | FINANCIAL AID | | | 16,000 |
| 10-5500-5130 | ENROLLMENT SERVICES | | | 4,490 |
| 10-5505-5130 | OFFICE OF INTERNATIONAL STU | | | 7,630 |
| 10-5560-5130 | FRESHMEN ORIENTATION (BAM) | | | 1,100 |
| 10-5600-5130 | REGISTRAR | | | 7,250 |
| 10-6110-5130 | PRESIDENT | | | 28,160 |
| 10-6120-5130 | VP ACADEMIC AFFAIRS | | | 8,380 |
| 10-6180-5130 | OVERSTREET | | | 6,000 |
| 10-6300-5130 | HUMAN RESOURCES | | | 8,000 |
| 10-6305-5130 | OFFICE OF PURCHASING/PAYROLL | | | 8,200 |
| 10-6320-5130 | MOTOR POOL | | | 2,827 |
| 10-6410-5130 | ALUMNI | | | 7,640 |
| .5 5 1 1 5 6 1 6 6 | | | | . ,0 10 |

SOUTHERN ARKANSAS UNIVERSITY E & G AND AUXILIARY EXPENSE REPORT STUDENT LABOR

| Account | Department | Account Title | A | Amount |
|------------------------------|--|---------------|----|------------------|
| 10-6420-5130 | SAU FOUNDATION | | | 3,970 |
| 10-6421-5130 | DEVELOPMENT | | | 4,100 |
| 10-6430-5130 | MEDIA RELATIONS | | | 3,000 |
| 10-6442-5130 | COPY CENTER | | | 5,000 |
| 10-7100-5130 | PLANT ADMINISTRATION | | | 9,044 |
| 10-7210-5130 | CARPENTRY SHOP | | | 5,017 |
| 10-7215-5130 | ELECTRICAL SHOP | | | 1,000 |
| 10-7225-5130 | PAINT SHOP | | | 3,830 |
| 10-7230-5130 | PLUMBING SHOP | | | 2,318 |
| 10-7500-5130 | GROUNDS MAINT. | | | 7,256 |
| 10-7501-5130 | LITTER CONTROL | | | 2,405 |
| TOTAL FOR E | DUCATIONAL & GENERAL | | | 524,384 |
| 20-1010-5130 | ATHLETIC ADMINISTRATION | FED CWSP | | 76,908 |
| 20-1010-5130 | MEN'S BASKETBALL | . 20 00001 | | 4,810 |
| 20-2000-5130 | STUDENT HOUSING | | | 13,890 |
| 20-2000-5130 | MULERIDER POINTE APARTMENTS | | | 3,260 |
| 20-2002-5130 | MALLORY HALL | | | 17,975 |
| 20-2009-5130 | HONORS HALL-NORTH | | | 17,975 |
| 20-2010-5130 | GREENE HALL | | | |
| | | | | 17,975 17,075 |
| 20-2012-5130 | TALBOT HALL | | | 17,975 |
| 20-2013-5130 | TALLEY HALL | | | 17,975 |
| 20-2014-5130 | HONORS HALL-SOUTH | | | 17,975 |
| 20-2015-5130 | BUSSEY HALL | | | 17,975 |
| 20-2016-5130 | HARROD HALL | | | 17,975 |
| 20-2019-5130 | FINCHER HALL | | | 17,975 |
| 20-2027-5130 | EICHENBERGER HALL | | | 17,975 |
| 20-2028-5130 | BURNS HARSH HALL | | | 17,975 |
| 20-2030-5130 | UNIVERSITY VILLAGE | | | 11,250 |
| 20-5030-5130 | STORY ARENA | | | 6,000 |
| 20-5115-5130 | BRUCE CENTER ACTIVITY CENTER | | | 390 |
| 20-7011-5130 | POST OFFICE | | | 8,500 |
| 20-8011-5130 | HEALTH SERVICES | | | 5,480 |
| 20-9011-5130 | BRAY | | | 5,000 |
| 20-9012-5130 | MULERIDER YEARBOOK | | | 2,210 |
| 20-9405-5130 | TRAP SHOOTING | EED OWOD | | 3,570 |
| 58-2023-5130 | COLUMBIA RESIDENCE HALL | FED CWSP | | 17,975 |
| 58-2025-5130 58-2027-5130 | MAGNOLIA RESIDENCE HALL ARKANSAS HALL | | | 17,975 17,975 |
| TOTAL FOR AL | JXILIARY | | | 392,918 |
| TOTAL FOR FE | EDERAL CWSP | | \$ | 917,302 |
| 10-1211-5140 | TEACHER EDUCATION | SAU CWSP | \$ | 1,440 |
| 10-1221-5140 | HKR HPSS | | * | 1,896 |
| 10-1311-5140 | ART | | | 2,000 |
| 10-1311-5140 | PERFORMING ARTS & MASS COMM | | | 1,045 |
| 10 1017-01 7 0 | . Litt Stammes / title a MAGG GOIMM | | | 1,040 |

SOUTHERN ARKANSAS UNIVERSITY E & G AND AUXILIARY EXPENSE REPORT STUDENT LABOR

| Account | Department | Account Title | Amount |
|--------------|-------------------------------|---------------|--------------|
| 10-1318-5140 | BAND | | 6,000 |
| 10-1321-5140 | LANGUAGES | | 7,750 |
| 10-1323-5140 | WRITING CENTER | | 16,000 |
| 10-1331-5140 | HISTORY | | 4,000 |
| 10-1332-5140 | BEHAVIORAL/SOCIAL SCIENCES | | 5,000 |
| 10-1433-5140 | FRESH. RETENTION COURSES | | 15,240 |
| 10-4110-5140 | MULTIMEDIA TECHNOLOGY | | 2,000 |
| 10-4300-5140 | FARM | | 30,000 |
| 10-4301-5140 | MONROE FARM | | 1,000 |
| 10-4530-5140 | TECHNOLOGY COMPUTER LAB | | 6,210 |
| 10-4570-5140 | ADVISING CENTER | | 8,600 |
| 10-5100-5140 | OFFICE OF STUDENT LIFE | | 8,000 |
| 10-5110-5140 | STUDENT ACTIVITIES | | 8,000 |
| 10-5120-5140 | PROJECT PAL | | 21,000 |
| 10-5125-5140 | MULTICULTURAL SERVICES | | 11,000 |
| 10-5200-5140 | INTRAMURALS | | 18,080 |
| 10-5225-5140 | MULERIDER ACTIVITY CENTER | | 166,950 |
| 10-5300-5140 | DEPARTMENT OF CAREER SERVICES | | 5,270 |
| 10-5310-5140 | TESTING/DISABILITY SERVICES | | 4,000 |
| 10-5312-5140 | ADA | | 4,000 |
| 10-5318-5140 | EARLY INTERVENTION SERVICES | | 5,360 |
| 10-5400-5140 | FINANCIAL AID | | 18,000 |
| 10-5425-5140 | BUSINESS OFFICE | | 4,630 |
| 10-5500-5140 | ENROLLMENT SERVICES | | 14,000 |
| 10-5550-5140 | ENROLLMENT RELATIONS | | 6,830 |
| 10-5560-5140 | FRESHMEN ORIENTATION (BAM) | | 3,000 |
| 10-5600-5140 | REGISTRAR | | 7,250 |
| 10-6180-5140 | OVERSTREET | | 9,500 |
| 10-6300-5140 | HUMAN RESOURCES | | 4,530 |
| 10-6312-5140 | TELEPHONE - ENROLLMENT | | 1,500 |
| 10-6330-5140 | UNIVERSITY POLICE | | 10,900 |
| 10-6442-5140 | COPY CENTER | | 5,000 |
| 10-7100-5140 | PLANT ADMINISTRATION | | 4,769 |
| 10-7210-5140 | CARPENTRY SHOP | | 1,175 |
| 10-7215-5140 | ELECTRICAL SHOP | | 1,000 |
| 10-7225-5140 | PAINT SHOP | | 1,520 |
| 10-7500-5140 | GROUNDS MAINT. | | 4,740 |
| 10-7501-5140 | LITTER CONTROL | | 2,405 |
| TOTAL FOR EI | DUCATIONAL & GENERAL | | 460,590 |
| 20-5021-5140 | REYNOLDS CENTER | SAU CWSP | 47,870 |
| 20-5030-5140 | STORY ARENA | | 1,100 |
| TOTAL FOR A | JXILIARY | | 48,970 |
| TOTAL FOR SA | AU CWSP | | \$ 509,560 |
| | | | |
| TOTAL FOR S | TUDENT LABOR | | \$ 1,426,862 |

SOUTHERN ARKANSAS UNIVERSITY E & G AND AUXILIARY EXPENSE REPORT FRINGE BENEFITS

| CURRENT E & G RANKIN COLLEGE OF BUSINESS ACCOUNTING/ECON/FINANCE MANAGEMENT/MARKETING/MIS COLLEGE OF EDUCATION REACHER EDUCATION RIDER RESIDENCY COUNSELING & PROF STUDIES RIKR HPSS COLLEGE OF LIBERAL & PERF ARTS ART PERFORMING ARTS & MASS COMM | ALLOCATED FRINGES | \$ | 421,639 55,615 236,984 357,401 56,053 168,879 8,467 164,637 |
|---|--|--|--|
| RANKIN COLLEGE OF BUSINESS ACCOUNTING/ECON/FINANCE MANAGEMENT/MARKETING/MIS COLLEGE OF EDUCATION EACHER EDUCATION RIDER RESIDENCY COUNSELING & PROF STUDIES HKR HPSS COLLEGE OF LIBERAL & PERF ARTS ART | , LEGO, NED I MINGEG | • | 55,615 236,984 357,401 56,053 168,879 8,467 |
| ACCOUNTING/ECON/FINANCE MANAGEMENT/MARKETING/MIS COLLEGE OF EDUCATION FEACHER EDUCATION RIDER RESIDENCY COUNSELING & PROF STUDIES MKR HPSS COLLEGE OF LIBERAL & PERF ARTS ART | | | 236,984 357,401 56,053 168,879 8,467 |
| MANAGEMENT/MARKETING/MIS COLLEGE OF EDUCATION EACHER EDUCATION RIDER RESIDENCY COUNSELING & PROF STUDIES HKR HPSS COLLEGE OF LIBERAL & PERF ARTS HRT | | | 357,401 56,053 168,879 8,467 |
| COLLEGE OF EDUCATION EACHER EDUCATION RIDER RESIDENCY COUNSELING & PROF STUDIES HKR HPSS COLLEGE OF LIBERAL & PERF ARTS HRT | | | 56,053 168,879 8,467 |
| EACHER EDUCATION RIDER RESIDENCY COUNSELING & PROF STUDIES IKR HPSS COLLEGE OF LIBERAL & PERF ARTS IRT | | | 168,879 8,467 |
| RIDER RESIDENCY COUNSELING & PROF STUDIES IKR HPSS COLLEGE OF LIBERAL & PERF ARTS IRT | | | 8,467 |
| COUNSELING & PROF STUDIES IKR HPSS COLLEGE OF LIBERAL & PERF ARTS IRT | | | |
| IKR HPSS COLLEGE OF LIBERAL & PERF ARTS IRT | | | 104,037 |
| COLLEGE OF LIBERAL & PERF ARTS ART | | | 176,067 |
| .RT | | | |
| | | | 42,329 |
| ERFURINING ARTS & MASS CUMM | | | 125,414 |
| | | | 243,767 |
| | | | 78 |
| | | | 213,132 |
| | | | 9,891 |
| | | | 2,660 |
| | | | 180,073 |
| | | | 193,153 |
| | | | 52,597 |
| | | | 180,414 |
| | | | 196,368 |
| | | | 274,475 |
| | | | 21,275 |
| | | | 230,991 |
| SIOCHEMISTRY & CHEMISTRY | | | 133,371 |
| IATURAL RESOURCE RESEARCH CTR | | | 16,599 |
| MATH & COMPUTER SCIENCE | | | 414,950 |
| RESH. RETENTION COURSES | | | 8,671 |
| IONORS COLLEGE | | | 25,752 |
| NTERNATIONAL PROCESS. SERVICE | | | 1,995 |
| ENTER FOR ECONOMIC EDUCATION | | | 6,731 |
| CONCURRENT | | | 13,275 |
| SCHOOL OF GRADUATE STUDIES | | | 65,162 |
| DUCATION DOCTORATE PROGRAM | | | 113,467 |
| C/S SMALL BUSINESS DEV-FY24 | | | 18,544 |
| C/S SMALL BUSINESS DEV-FY25 | | | 18,544 |
| ACULTY RESEARCH | | | 20,843 |
| CONOMIC DEVELOPMENT | | | 3,392 |
| COMMUNITY ENRICHMENT | | | 39 |
| SAU ON THE SQUARE | | | 11,719 |
| ISTA PROGRAM | | | 5,250 |
| COMMUNITY EDUCATION | | | 465 |
| CADEMIC SUPPORT | | | 16,366 |
| IBRARY | | | 122,146 |
| ARM | | | 42,223 |
| | | | 6,335 |
| CADEMY PROFESSIONAL DEVELOP | | | 1,995 |
| ACULTY EVALUATIONS | | | 831 |
| | | | 1,740 |
| | | | 29,168 |
| | | | 9,975 |
| | | | 2,112 |
| - 1 - 1 - 3 - 3 - 3 - 3 - 3 - 3 - 3 - 3 | PERFORMING ARTS & MASS COMM HEATRE PRODUCTION ANGUAGES WRITING CENTER RANSITIONAL STUDIES HISTORY HEHAVIORAL/SOCIAL SCIENCES COLLEGE OF SCI & ENGINEERING HIGHGRING HI | REFORMING ARTS & MASS COMM HEATRE PRODUCTION ANGUAGES WITING CENTER RANSITIONAL STUDIES RESTORY REHAVIORAL/SOCIAL SCIENCES COLLEGE OF SCI & ENGINEERING GRICULTURE RIGIOLOGY RURSING RUBLIC HEALTH RIGINEERING & PHYSICS RIGCHEMISTRY & CHEMISTRY RATHAR & COMPUTER SCIENCE RESH. RETENTION COURSES RONORS COLLEGE RESH. RETENTION COURSES RONORS COLLEGE RETER FOR ECONOMIC EDUCATION RONCURRENT ROHOOL OF GRADUATE STUDIES ROUCATION DOCTORATE PROGRAM RIS SMALL BUSINESS DEV-FY25 RACULTY RESEARCH ROMMUNITY ENRICHMENT ROMMUNITY ENRICHMENT ROMMUNITY EDUCATION ROMMUNITY EDUCATIO | ERFORMING ARTS & MASS COMM HEATRE PRODUCTION ANGUAGES VIRITING CENTER RANSITIONAL STUDIES IISTORY ISHAVIORAL/SOCIAL SCIENCES COLLEGE OF SCI & ENGINEERING GRICULTURE IOLOGY IURSING UUBLIC HEALTH INGINEERING & PHYSICS IOCHEMISTRY & CHEMISTRY IATURAL RESOURCE RESEARCH CTR IATURAL RESOURCE RESEARCH CTR IATURAL RESOURCE RESEARCH CTR IATURAL RESOURCE SCIENCE RESH. RETENTION COURSES IONORS COLLEGE INTER FOR ECONOMIC EDUCATION CONCURRENT CHOOL OF GRADUATE STUDIES DUCATION DOCTORATE PROGRAM ISS SMALL BUSINESS DEV-FY24 ISS SMALL BUSINESS DEV-FY24 ISS SMALL BUSINESS DEV-FY25 ACULTY RESEARCH CONOMIC DEVELOPMENT COMMUNITY ENRICHMENT IOUN ON THE SQUARE IISTA PROGRAM COMMUNITY EDUCATION COADEMIC SUPPORT IBRARY ARM JUTDOOR CAMPUS (LANEY) CADEMIC SUPPORTS CADEMIC ACCREDITATION SITURTIONAL EFFECTIVENESS COIL CONTINUOUS IMPROVEMENT |

SOUTHERN ARKANSAS UNIVERSITY E & G AND AUXILIARY EXPENSE REPORT FRINGE BENEFITS

| Account | Department | Account Title | Amount |
|----------------|-------------------------------|---------------|---------|
| 10-4523-5900 | INFORMATION TECH SERVICES | | 242,901 |
| 10-4530-5900 | TECHNOLOGY COMPUTER LAB | | 225 |
| 10-4570-5900 | ADVISING CENTER | | 64,600 |
| 10-4572-5900 | ACADEMIC ADVISORS | | 50,333 |
| 10-4575-5900 | DISTANCE LEARNING | | 49,253 |
| 10-4373-5900 | OFFICE OF STUDENT LIFE | | 59,515 |
| 10-5110-5900 | STUDENT ACTIVITIES | | 54,808 |
| 10-5116-5900 | RESIDENTIAL LEARNING COMMUN. | | 2,095 |
| 10-5116-5900 | MULTICULTURAL SERVICES | | 21,198 |
| 10-5125-5900 | DISC GOLF TEAM | | 998 |
| | | | |
| 10-5203-5900 | E-SPORTS TEAM | | 998 |
| 10-5204-5900 | POWERLIFTING | | 998 |
| 10-5205-5900 | SOCCER | | 998 |
| 10-5206-5900 | ARCHERY | | 998 |
| 10-5207-5900 | CORNHOLE | | 998 |
| 10-5208-5900 | DANCE | | 998 |
| 10-5220-5900 | CHEERLEADERS | | 1,431 |
| 10-5225-5900 | MULERIDER ACTIVITY CENTER | | 37,422 |
| 10-5226-5900 | MAC CLUB SPORTS | | 8,814 |
| 10-5300-5900 | DEPARTMENT OF CAREER SERVICES | | 26,334 |
| 10-5310-5900 | TESTING/DISABILITY SERVICES | | 26,805 |
| 10-5311-5900 | COUNSELING SERVICES | | 71,107 |
| 10-5318-5900 | EARLY INTERVENTION SERVICES | | 28,018 |
| 10-5400-5900 | FINANCIAL AID | | 145,904 |
| 10-5425-5900 | BUSINESS OFFICE | | 81,128 |
| 10-5450-5900 | STUDENT AID COMPLIANCE | | 1,995 |
| 10-5500-5900 | ENROLLMENT SERVICES | | 188,197 |
| 10-5504-5900 | UNIVERSITY OUTREACH-TEXAS | | 40,898 |
| 10-5505-5900 | OFFICE OF INTERNATIONAL STU | | 66,845 |
| 10-5550-5900 | ENROLLMENT RELATIONS | | 15,865 |
| 10-5560-5900 | FRESHMEN ORIENTATION (BAM) | | 465 |
| 10-5600-5900 | REGISTRAR | | 75,514 |
| 10-6001-5900 | AGENCY TRANSFERS | | 8,255 |
| 10-6110-5900 | PRESIDENT | | 115,731 |
| 10-6116-5900 | EXTERNAL RELATIONS | | 34,081 |
| 10-6120-5900 | VP ACADEMIC AFFAIRS | | 73,161 |
| 10-6130-5900 | VP ADMIN/LEGAL COUNSEL | | 48,563 |
| 10-6135-5900 | VP FINANCE | | 48,648 |
| 10-6140-5900 | VP STUDENT AFFAIRS | | 81,874 |
| 10-6160-5900 | INSTITUTIONAL RESEARCH | | 23,508 |
| 10-6180-5900 | OVERSTREET | | 78 |
| 10-6200-5900 | OFFICE OF ACCOUNTING | | 86,119 |
| 10-6300-5900 | HUMAN RESOURCES | | 42,484 |
| 10-6305-5900 | OFFICE OF PURCHASING/PAYROLL | | 54,282 |
| 10-6312-5900 | TELEPHONE - ENROLLMENT | | 8,246 |
| 10-6320-5900 | MOTOR POOL | | 13,683 |
| 10-6330-5900 | UNIVERSITY POLICE | | 151,165 |
| 10-6331-5900 | POLICE - PUBLIC SAFETY FEE | | 13,633 |
| 10-6400-5900 | ADMINISTRATIVE TECHNOLOGY | | 34,442 |
| 10-6410-5900 | ALUMNI | | 64,669 |
| 10-6420-5900 | SAU FOUNDATION | | 58,029 |
| 10-6421-5900 | DEVELOPMENT | | 143,607 |
| 10-0-12 1-0300 | DEVELOT WILING | | 140,007 |

SOUTHERN ARKANSAS UNIVERSITY E & G AND AUXILIARY EXPENSE REPORT FRINGE BENEFITS

| Account | Department | Account Title | Amount |
|--------------|-----------------------------|-----------------------|---------------|
| 10-6439-5900 | COMMUNICATIONS (WEB) | | 25,175 |
| 10-6440-5900 | COMMUNICATIONS CENTER | | 132,773 |
| 10-6450-5900 | COMMENCEMENT | | 39 |
| 10-7100-5900 | PLANT ADMINISTRATION | | 142,169 |
| 10-7200-5900 | BUILDING MAINT. | | 20,186 |
| 10-7210-5900 | CARPENTRY SHOP | | 51,242 |
| 10-7215-5900 | ELECTRICAL SHOP | | 30,382 |
| 10-7220-5900 | HVAC SHOP | | 42,539 |
| 10-7225-5900 | PAINT SHOP | | 11,066 |
| 10-7230-5900 | PLUMBING SHOP | | 23,410 |
| 10-7300-5900 | CUSTODIAL | | 19,136 |
| 10-7500-5900 | GROUNDS MAINT. | | 90,237 |
| TOTAL FOR ED | DUCATIONAL & GENERAL | | 7,785,287 |
| 20-1010-5900 | ATHLETIC ADMINISTRATION | ALLOCATED FRINGES | 122,800 |
| 20-1011-5900 | SPORTS INFORMATION | ALLOCATED I MINGLO | 28,969 |
| 20-1011-5900 | FOOTBALL | | 102,651 |
| 20-1012-5900 | MEN'S BASKETBALL | | 28,628 |
| 20-1013-5900 | BASEBALL | | 32,483 |
| 20-1014-5900 | WOMEN'S BASKETBALL | | 19,574 |
| 20-1017-5900 | VOLLEYBALL | | 30,618 |
| 20-1017-5900 | MEN'S TENNIS | | 15,424 |
| 20-1019-5900 | MEN'S GOLF | | 13,820 |
| 20-1020-5900 | ATHLETIC TRAINER | | 50,332 |
| 20-1022-5900 | RODEO | | 11,732 |
| 20-1023-5900 | MEN'S CROSS COUNTRY/TRACK | | 22,694 |
| 20-1027-5900 | SOFTBALL | | 33,914 |
| 20-1029-5900 | WOMEN'S CROSS COUNTRY/TRACK | | 22,694 |
| 20-1023-5900 | WOMEN'S GOLF | | 13,820 |
| 20-1035-5900 | WOMEN'S TENNIS | | 15,424 |
| 20-2000-5900 | STUDENT HOUSING | | 141,181 |
| 20-5021-5900 | REYNOLDS CENTER | | 14,447 |
| 20-5030-5900 | STORY ARENA | | 11,926 |
| 20-7011-5900 | POST OFFICE | | 28,993 |
| 20-8011-5900 | HEALTH SERVICES | | 83,209 |
| 20-9011-5900 | BRAY | | 665 |
| 20-9082-5900 | BAND CAMP | | 2,560 |
| 20-9405-5900 | TRAP SHOOTING | | 18,640 |
| 58-2023-5900 | COLUMBIA RESIDENCE HALL | ALLOCATED FRINGES | 1,995 |
| 58-2025-5900 | MAGNOLIA RESIDENCE HALL | , LEGO, (IED I MINOLO | 1,995 |
| 58-2027-5900 | ARKANSAS HALL | | 1,995 |
| | | | 873,183 |
| TOTAL FOR AL | LOCATED FRINGES | | _\$ 8,658,470 |

SOUTHERN ARKANSAS UNIVERSITY E & G AND AUXILIARY EXPENSE REPORT FRINGE BENEFITS FOR THE YEAR ENDED JUNE 30, 2025

| Account | Department | Account Title | Amount |
|--------------|---------------|--------------------------|-----------------|
| 10-0000-5920 | CURRENT E & G | FAC/STAFF TUITION WAIVER | \$ 825,000 |
| TOTAL FOR ST | TAFF BENEFITS | | \$ 9,483,470 |

| Account | Department | Account Title | Amount |
|--------------|--------------------------------|---------------------|-------------|
| 10-1110-6000 | RANKIN COLLEGE OF BUSINESS | SUPPLIES & SERVICES | \$ 6,354 |
| 10-1113-6000 | ACCOUNTING/ECON/FINANCE | | 3,766 |
| 10-1114-6000 | MANAGEMENT/MARKETING/MIS | | 6,070 |
| 10-1210-6000 | COLLEGE OF EDUCATION | | 7,000 |
| 10-1211-6000 | TEACHER EDUCATION | | 10,000 |
| 10-1212-6000 | RIDER RESIDENCY | | 7,608 |
| 10-1214-6000 | COUNSELING & PROF STUDIES | | 8,000 |
| 10-1221-6000 | HKR HPSS | | 11,000 |
| 10-1223-6000 | ATHLETIC TRAINING | | 1,000 |
| 10-1310-6000 | COLLEGE OF LIBERAL & PERF ARTS | | 2,000 |
| 10-1311-6000 | ART | | 7,067 |
| 10-1313-6000 | ENCORE | | 746 |
| 10-1314-6000 | PERFORMING ARTS & MASS COMM | | 13,102 |
| 10-1316-6000 | THEATRE PRODUCTION | | 20,000 |
| 10-1318-6000 | BAND | | 30,000 |
| 10-1319-6000 | CHOIR | | 2,200 |
| 10-1321-6000 | LANGUAGES | | 7,038 |
| 10-1322-6000 | YOUTH WRITING FEST. | | 2,000 |
| 10-1323-6000 | WRITING CENTER | | 522 |
| 10-1324-6000 | TRANSITIONAL STUDIES | | 1,000 |
| 10-1331-6000 | HISTORY | | 4,600 |
| 10-1332-6000 | BEHAVIORAL/SOCIAL SCIENCES | | 6,543 |
| 10-1333-6000 | PUBLIC ADMINISTRATION | | 1,000 |
| 10-1336-6000 | ANTHROPOLOGY | | 300 |
| 10-1337-6000 | ARCHEOLOGY/ANTHROPOLOGY | | 10,215 |
| 10-1410-6000 | COLLEGE OF SCI & ENGINEERING | | 3,438 |
| 10-1411-6000 | AGRICULTURE | | 8,370 |
| 10-1412-6000 | BIOLOGY | | 17,122 |
| 10-1413-6000 | NURSING | | 20,000 |
| 10-1414-6000 | VO AGRI | | 1,000 |
| 10-1420-6000 | ENGINEERING & PHYSICS | | 15,000 |
| 10-1421-6000 | BIOCHEMISTRY & CHEMISTRY | | 10,500 |
| 10-1422-6000 | NATURAL RESOURCE RESEARCH CTR | | 10,000 |
| 10-1423-6000 | POULTRY SCIENCE | | 4,000 |
| 10-1424-6000 | PLANT SCIENCE | | 4,000 |
| 10-1432-6000 | MATH & COMPUTER SCIENCE | | 17,370 |
| 10-1433-6000 | FRESH. RETENTION COURSES | | 3,196 |
| 10-1450-6000 | HONORS COLLEGE | | 4,500 |
| 10-1453-6000 | FACULTY RECRUITING | | 20,500 |
| 10-1454-6000 | INTERNATIONAL PROCESS. SERVICE | | 26,000 |
| 10-1463-6000 | CENTER FOR ECONOMIC EDUCATION | | 300 |
| 10-1485-6000 | CONCURRENT | | 2,000 |
| 10-1510-6000 | SCHOOL OF GRADUATE STUDIES | | 7,500 |
| 10-1520-6000 | UNIVERSITY STUDIES | | 1,000 |
| 10-1575-6000 | EDUCATION DOCTORATE PROGRAM | | 10,000 |
| 10-2005-6000 | GRANTS ADMIN. | | 1,296 |
| 10-2006-6000 | C/S GRANTS | | 22,857 |
| 10-2600-6000 | CLASSROOM TECHNOLOGY | | 6,000 |
| 10-2800-6000 | FACULTY RESEARCH | | 104,216 |
| 10-2900-6000 | TEACHING TECH. RESEARCH | | 10,000 |
| 10-2975-6000 | STUDENT RESEARCH | | 10,000 |
| 10-3022-6000 | MAKING MAGNOLIA BLOSSOM | | 2,228 |
| 10-3195-6000 | COMMUNITY ENRICHMENT | | 14,215 |
| 10-3196-6000 | SAU ON THE SQUARE | | 5,000 |
| 10-3200-6000 | VISTA PROGRAM | | 91,528 |

| Account | Department | Account Title | Amount |
|------------------------------|-------------------------------|---------------|----------------|
| 10-3201-6000 | MULERIDER EXPRESS (VISTA) | | 5,000 |
| 10-3421-6000 | SCIENCE FAIR | | 1,000 |
| 10-3500-6000 | COMMUNITY SERVICE INCUBATOR | | 350 |
| 10-4010-6000 | LIBRARY | | 17,000 |
| 10-4014-6000 | REMEDIATION TESTING | | 2,063 |
| 10-4015-6000 | LIVE TEXT SUBSCRIPTIONS | | 188,430 |
| 10-4110-6000 | MULTIMEDIA TECHNOLOGY | | 2,210 |
| 10-4195-6000 | FACULTY ENRICHMENT | | 2,506 |
| 10-4197-6000 | FACULTY SENATE | | 380 |
| 10-4300-6000 | FARM | | 137,300 |
| 10-4432-6000 | MATH LAB | | 300 |
| 10-4510-6000 | FACULTY DEVELOPMENT | | 10,000 |
| 10-4512-6000 | HONOR PROFESSOR AWARDS | | 3,880 |
| 10-4515-6000 | FACULTY EVALUATIONS | | 7,250 |
| 10-4516-6000 | FAC EVAL/ADMIN | | 381 |
| 10-4517-6000 | ACADEMIC ACCREDITATION | | 50,000 |
| 10-4518-6000 | INSTITUTIONAL EFFECTIVENESS | | 1,500 |
| 10-4519-6000 | CQI CONTINUOUS IMPROVEMENT | | 8,000 |
| 10-4521-6000 | TITLE IX | | 5,000 |
| 10-4523-6000 | INFORMATION TECH SERVICES | | 86,884 |
| 10-4570-6000 | ADVISING CENTER | | 11,200 |
| 10-4572-6000 | ACADEMIC ADVISORS | | 2,200 |
| 10-4575-6000 | DISTANCE LEARNING | | 120,000 |
| 10-4580-6000 | BLACKBOARD | | 106,492 |
| 10-5100-6000 | OFFICE OF STUDENT LIFE | | 28,470 |
| 10-5110-6000 | STUDENT ACTIVITIES | | 8,862 |
| 10-5115-6000 | STUDENT ORIENTATION | | 5,176 |
| 10-5116-6000 | RESIDENTIAL LEARNING COMMUN. | | 1,751 |
| 10-5120-6000 | PROJECT PAL | | 770 |
| 10-5125-6000 | MULTICULTURAL SERVICES | | 14,189 |
| 10-5190-6000 | PRESIDENT'S AMBASSADORS | | 16,439 |
| 10-5195-6000 | STUDENT ENRICHMENT | | 773 |
| 10-5200-6000 | INTRAMURALS | | 2,053 |
| 10-5203-6000 | E-SPORTS TEAM | | 15,000 |
| 10-5204-6000 | POWERLIFTING | | 2,920 |
| 10-5205-6000 10-5206-6000 | SOCCER ARCHERY | | 7,880 8,725 |
| 10-5206-6000 | CORNHOLE | | 6,725 510 |
| 10-5207-6000 | DANCE | | 4,300 |
| 10-5220-6000 | CHEERLEADERS | | 6,356 |
| 10-5225-6000 | MULERIDER ACTIVITY CENTER | | 14,850 |
| 10-5225-6000 | DEPARTMENT OF CAREER SERVICES | | 1,800 |
| 10-5310-6000 | TESTING/DISABILITY SERVICES | | 8,100 |
| 10-5311-6000 | COUNSELING SERVICES | | 4,313 |
| 10-5312-6000 | ADA | | 642 |
| 10-5315-6000 | ADAPT | | 1,525 |
| 10-5318-6000 | EARLY INTERVENTION SERVICES | | 1,080 |
| 10-5320-6000 | ASSESSMENT FEE (VPAA) | | 20,000 |
| 10-5400-6000 | FINANCIAL AID | | 11,251 |
| 10-5425-6000 | BUSINESS OFFICE | | 12,375 |
| 10-5500-6000 | ENROLLMENT SERVICES | | 87,186 |
| 10-5504-6000 | UNIVERSITY OUTREACH-TEXAS | | 15,275 |
| 10-5505-6000 | OFFICE OF INTERNATIONAL STU | | 5,842 |
| 10-5510-6000 | CATALOGS & SCHEDULES | | 2,000 |
| 10-5515-6000 | PUBLICATIONS | | 41,462 |
| | | | , |

| Account | Department | Account Title | Amount |
|------------------------------|---|---------------|-----------------|
| 10-5516-6000 | MARKETING | | 240,000 |
| 10-5550-6000 | ENROLLMENT RELATIONS | | 95,000 |
| 10-5560-6000 | FRESHMEN ORIENTATION (BAM) | | 27,000 |
| 10-5575-6000 | UNIVERSITY OUTREACH/MARKETING | | 13,000 |
| 10-5600-6000 | REGISTRAR | | 9,000 |
| 10-5601-6000 | REGISTRAR-VETERAN'S ADMIN | | 400 |
| 10-5610-6000 | STUDENT DATA IMAGING | | 10,931 |
| 10-5611-6000 | STUDENT MESSAGING SERVICE | | 7,000 |
| 10-6100-6000 | BOARD OF TRUSTEES | | 1,000 |
| 10-6110-6000 | PRESIDENT | | 9,500 |
| 10-6116-6000 | EXTERNAL RELATIONS | | 26,000 |
| 10-6120-6000 | VP ACADEMIC AFFAIRS | | 5,375 |
| 10-6121-6000 | VPAA-CONTINGENCY | | 3,785 |
| 10-6130-6000 | VP ADMIN/LEGAL COUNSEL | | 5,000 |
| 10-6131-6000 | VP ADMIN (CONTINGENCY) | | 5,000 |
| 10-6135-6000 | VP FINANCE | | 5,000 |
| 10-6136-6000 | VP FINANCE (CONTINGENCY) | | 5,000 |
| 10-6140-6000 | VP STUDENT AFFAIRS | | 20,000 |
| | VP STUD AFFAIRS (CONTINGENCY) | | |
| 10-6141-6000 10-6160-6000 | INSTITUTIONAL RESEARCH | | 15,000 2,000 |
| 10-6175-6000 | INSTITUTIONAL RESEARCH INSTITUTIONAL MEMBERSHIP | | 40,000 |
| 10-6175-6000 | OVERSTREET | | |
| 10-6190-6000 | | | 1,855 |
| | LEGAL/COLLECTIONS | | 55,000 |
| 10-6195-6000 | OFFICIAL FUNCTIONS | | 11,000 |
| 10-6198-6000 | STAFF SENATE | | 297 |
| 10-6205-6000 | BAD DEBTS | | 225,000 |
| 10-6230-6000 | VISA/MASTERCARD | | 250,000 |
| 10-6300-6000 | HUMAN RESOURCES | | 4,941 |
| 10-6305-6000 | OFFICE OF PURCHASING/PAYROLL | | 13,200 |
| 10-6310-6000 | TELEPHONE ENDOLLMENT | | 2,700 |
| 10-6312-6000 | TELEPHONE - ENROLLMENT | | 1,500 |
| 10-6320-6000 | MOTOR POOL COST ALLOCATION | | 19,500 |
| 10-6321-6000 | MOTOR POOL-COST ALLOCATION UNIVERSITY POLICE | | (40,000) |
| 10-6330-6000 | | | 21,623 |
| 10-6345-6000 | STAFF RECRUITMENT | | 9,000 |
| 10-6350-6000 | STAFF DEVELOPMENT | | 18,000 |
| 10-6400-6000 | ADMINISTRATIVE TECHNOLOGY | | 7,944 |
| 10-6410-6000 | ALUMNI | | 30,000 |
| 10-6411-6000 | ALUMNI/DEVELOPMENT PUBLICATION | | 66,190 |
| 10-6421-6000 | DEVELOPMENT | | 37,895 |
| 10-6430-6000 | MEDIA RELATIONS | | 9,423 |
| 10-6439-6000 | COMMUNICATIONS (WEB) | | 12,000 |
| 10-6440-6000 | COMMUNICATIONS CENTER | | 4,000 |
| 10-6442-6000 | COPY CENTER COOT ALL COATION | | 61,463 |
| 10-6443-6000 | COPY CENTER-COST ALLOCATION | | (300,000) |
| 10-6444-6000 | UNIVERSITY STORE | | 2,053 |
| 10-6445-6000 | PHOTO/VIDEO | | 1,714 |
| 10-6446-6000 | SATELLITE COPIERS | | 28,800 |
| 10-6450-6000 | COMMENCEMENT | | 85,000 |
| 10-7100-6000 | PLANT ADMINISTRATION | | 14,550 |
| 10-7102-6000 | ALLOCATED TO ATHLETICS | | (147,500) |
| 10-7200-6000 | BUILDING MAINT. | | 133,366 |
| 10-7202-6000 | BUILDING MAINT-PRESIDENT/EVENT | | 1,000 |
| 10-7210-6000 | CARPENTRY SHOP | | 29,566 |
| 10-7215-6000 | ELECTRICAL SHOP | | 39,955 |
| | | | |

| Account | Department | Account Title | Amount |
|------------------------------|--|---------------|---------------------|
| 10-7220-6000 | HVAC SHOP | | 76,734 |
| 10-7225-6000 | PAINT SHOP | | 14,853 |
| 10-7230-6000 | PLUMBING SHOP | | 22,160 |
| 10-7300-6000 | CUSTODIAL | | 18,269 |
| 10-7400-6000 | UTILITIES | | 21,969 |
| 10-7500-6000 | GROUNDS MAINT. | | 19,594 |
| 10-7503-6000 | PEST CONTROL | | 20,833 |
| 10-7504-6000 | LANDSCAPING | | 6,000 |
| 10-7505-6000 | SAFETY/SPECIAL PROJECTS | | 75,944 |
| 10-7600-6000 | CAMPUS BEAUTIFICATION | | 5,000 |
| TOTAL FOR E | DUCATIONAL & GENERAL | | 3,280,850 |
| 20-1010-6000 | ATHLETIC ADMINISTRATION | | 9,415 |
| 20-1011-6000 | SPORTS INFORMATION | | 4,218 |
| 20-1012-6000 | FOOTBALL | | 67,325 |
| 20-1013-6000 | MEN'S BASKETBALL | | 9,450 |
| 20-1014-6000 | BASEBALL | | 24,500 |
| 20-1016-6000 | WOMEN'S BASKETBALL | | 9,450 |
| 20-1017-6000 | VOLLEYBALL | | 10,000 |
| 20-1018-6000 | MEN'S TENNIS | | 8,500 |
| 20-1019-6000 | MEN'S GOLF | | 6,650 |
| 20-1020-6000 | ATHLETIC TRAINER | | 21,000 |
| 20-1021-6000 | ATHLETIC TRAINER-MEDICAL | | 14,805 |
| 20-1022-6000 | RODEO | | 12,125 |
| 20-1023-6000 | MEN'S CROSS COUNTRY/TRACK | | 15,635 |
| 20-1025-6000 | CONCESSIONS | | 25,000 |
| 20-1027-6000 | SOFTBALL | | 24,500 |
| 20-1029-6000 | WOMEN'S CROSS COUNTRY/TRACK | | 20,585 |
| 20-1032-6000 | WOMEN'S GOLF | | 7,000 |
| 20-1035-6000 | WOMEN'S TENNIS | | 8,500 |
| 20-1050-6000 | ATHLETIC ALLOCATION | | 147,500 |
| 20-2000-6000 | STUDENT HOUSING | | 9,842 |
| 20-2001-6000 | UNIVERSITY COURT | | 4,365 |
| 20-2002-6000 | MULERIDER POINTE APARTMENTS | | 6,000 |
| 20-2009-6000 | MALLORY HALL | | 9,000 |
| 20-2010-6000 | HONORS HALL-NORTH | | 1,610 |
| 20-2011-6000 | GREENE HALL | | 2,144 |
| 20-2012-6000 | TALBOT HALL | | 2,144 |
| 20-2013-6000 | TALLEY HALL | | 2,144 |
| 20-2014-6000 | HONORS HALL-SOUTH | | 1,730 |
| 20-2015-6000 | BUSSEY HALL | | 2,144 |
| 20-2016-6000 | HARROD HALL | | 2,144 |
| 20-2018-6000 | RESIDENCE HALL-D. ALLEN | | 190,270 |
| 20-2019-6000 | FINCHER HALL | | 2,144 |
| 20-2027-6000 | EICHENBERGER HALL | | 2,250 |
| 20-2028-6000 | BURNS HARSH HALL | | 2,250 |
| 20-2030-6000 | UNIVERSITY VILLAGE | | 18,000 |
| 20-3011-6000 | FACULTY HOUSING | | 2,873 |
| 20-4011-6000 | CAFETERIA | | 25,000 4,514,101 |
| 20-4012-6000 | FOOD SERVICE-CONTRACT | | 4,514,191 |
| 20-5030-6000 | STORY ARENA (ISA) | | 7,425 7,306 |
| 20-5114-6000 20-5115-6000 | ESPORTS ARENA (ISA) BRUCE CENTER ACTIVITY CENTER | | 7,396 3,496 |
| 20-3113-0000 | BROOF CENTER ACTIVITY CENTER | | 3, 4 90 |

| Account | Department | Account Title | , | Amount |
|--|--|------------------------------|----|--|
| 20-7011-6000 20-8011-6000 20-9011-6000 20-9012-6000 20-9013-6000 20-9405-6000 58-2023-6000 58-2027-6000 | POST OFFICE HEALTH SERVICES BRAY MULERIDER YEARBOOK STUDENT ACTIVITIES TRAP SHOOTING COLUMBIA RESIDENCE HALL MAGNOLIA RESIDENCE HALL ARKANSAS HALL | | | 100,833 14,438 4,333 2,500 50,000 15,000 2,250 2,250 2,250 |
| | | | | 5,458,574 |
| TOTAL FOR SU | JPPLIES & SERVICES | | \$ | 8,739,424 |
| 20-9013-6001 20-9014-6001 | STUDENT ACTIVITIES ACTIVITY ENRICHMENT FEE | TRANSFERS TO AGENCIES | \$ | 488,350 101,660 |
| TOTAL TRANS | FERS TO AGENCIES | | \$ | 590,010 |
| 10-4301-6004 10-6200-6004 10-9995-6004 58-2023-6004 58-2025-6004 58-2027-6004 | MONROE FARM OFFICE OF ACCOUNTING DEBT SERVICE COLUMBIA RESIDENCE HALL MAGNOLIA RESIDENCE HALL ARKANSAS HALL | ACCOUNTING/PROFESSIONAL FEES | \$ | 1,600 15,000 7,500 3,000 3,000 3,000 |
| TOTAL ACCOU | INTING/PROF FEES | | \$ | 33,100 |
| 10-1110-6005 10-1113-6005 10-6330-6005 10-7500-6005 20-1034-6005 20-2000-6005 | RANKIN COLLEGE OF BUSINESS ACCOUNTING/ECON/FINANCE UNIVERSITY POLICE GROUNDS MAINT. POST SEASON PLAY STUDENT HOUSING | OTHER SUPPLIES | \$ | 10,000 5,000 15,000 10,000 30,000 156,640 |
| TOTAL FOR OT | THER SUPPLIES | | \$ | 226,640 |
| 10-6410-6008 10-7202-6008 20-2030-6008 | ALUMNI BUILDING MAINT-PRESIDENT/EVENT UNIVERSITY VILLAGE | BUILDING/GROUNDS EXPENSES | \$ | 4,000 1,000 44,550 |
| TOTAL BUILDIN | NG/GROUNDS EXPENSES | | \$ | 49,550 |
| 10-5310-6009 | TESTING/DISABILITY SERVICES | GENERAL TESTING FEES | \$ | 1,500 |

SOUTHERN ARKANSAS UNIVERSITY E & G AND AUXILIARY EXPENSE REPORT SUPPLIES AND SERVICES FOR THE YEAR ENDED JUNE 30, 2025

| Account | Department | Account Title | Amount |
|--|--|----------------------------|--|
| 10-1110-6011 10-1210-6011 10-1310-6011 10-1410-6011 10-1510-6011 | RANKIN COLLEGE OF BUSINESS COLLEGE OF EDUCATION COLLEGE OF LIBERAL & PERF ARTS COLLEGE OF SCI & ENGINEERING SCHOOL OF GRADUATE STUDIES | CONTINGENCY | \$ 1,500 1,500 1,500 1,500 1,500 |
| TOTAL FOR CO | ONTINGENCY | | \$ 7,500 |
| 10-1118-6013 10-1217-6013 10-1333-6013 10-1510-6013 | MBA MAT PUBLIC ADMINISTRATION SCHOOL OF GRADUATE STUDIES | ACADEMIC PROGRAM MARKETING | \$ 1,000 1,000 1,000 7,000 |
| TOTAL FOR A | CADEMIC PROGRAM MARKETING | | \$ 10,000 |
| 20-1012-6014 20-1013-6014 20-1014-6014 20-1016-6014 20-1017-6014 20-1027-6014 20-1029-6014 | FOOTBALL MEN'S BASKETBALL BASEBALL WOMEN'S BASKETBALL VOLLEYBALL SOFTBALL WOMEN'S CROSS COUNTRY/TRACK | OFFICIALS | \$ 14,000 13,000 15,000 13,000 5,000 12,000 6,000 |
| TOTAL FOR O | FFICIALS | | \$ 78,000 |
| TOTAL FOR SI | JPPLIES & SERVICES | | \$ 9,735,724 |

SOUTHERN ARKANSAS UNIVERSITY E & G AND AUXILIARY EXPENSE REPORT MAINTENANCE / SERVICE CONTRACTS FOR THE YEAR ENDED JUNE 30, 2025

| Account | Department | Account Title | Amount |
|--------------|----------------------------------|-------------------------|-----------------|
| 10-1510-6060 | SCHOOL OF GRADUATE STUDIES | MNTCE/SERVICE CONTRACTS | \$ 28,312 |
| 10-4523-6060 | INFORMATION TECH SERVICES | MNTCE/SERVICE CONTRACTS | 495,500 |
| 10-4530-6060 | TECHNOLOGY COMPUTER LAB | MNTCE/SERVICE CONTRACTS | 145,079 |
| 10-5500-6060 | ENROLLMENT SERVICES | MNTCE/SERVICE CONTRACTS | 30,000 |
| 10-5505-6060 | OFFICE OF INTERNATIONAL STU | MNTCE/SERVICE CONTRACTS | 20,400 |
| 10-5610-6060 | STUDENT DATA IMAGING | MNTCE/SERVICE CONTRACTS | 45,000 |
| 10-6310-6060 | TELEPHONE | MNTCE/SERVICE CONTRACTS | 45,000 |
| 10-6400-6060 | ADMINISTRATIVE TECHNOLOGY | MNTCE/SERVICE CONTRACTS | 160,000 |
| 10-7201-6060 | BLDG MNTCE-SERVICE CONTRACTS | MNTCE/SERVICE CONTRACTS | 185,000 |
| 10-7220-6060 | HVAC SHOP | MNTCE/SERVICE CONTRACTS | 164,800 |
| 10-7300-6060 | CUSTODIAL | MNTCE/SERVICE CONTRACTS | 1,725,000 |
| TOTAL FOR MA | AINTENANCE AND SERVICE CONTRACTS | | \$ 3,044,091 |

SOUTHERN ARKANSAS UNIVERSITY E &G AND AUXILIARY EXPENSE REPORT TRAVEL

| Account | Department | Account Title | Amount | ı |
|------------------------------|--|---------------|--------|------------|
| 10-1110-6180 | RANKIN COLLEGE OF BUSINESS | TRAVEL | \$ | 371 |
| 10-1113-6180 | ACCOUNTING/ECON/FINANCE | 1101722 | | 788 |
| 10-1114-6180 | MANAGEMENT/MARKETING/MIS | | | 463 |
| 10-1210-6180 | COLLEGE OF EDUCATION | | | 495 |
| 10-1211-6180 | TEACHER EDUCATION | | | ,000 |
| 10-1214-6180 | COUNSELING & PROF STUDIES | | | ,000 |
| 10-1221-6180 | HKR HPSS | | | ,000 |
| 10-1223-6180 | ATHLETIC TRAINING | | | 633 |
| 10-1310-6180 | COLLEGE OF LIBERAL & PERF ARTS | | | 105 |
| 10-1311-6180 | ART | | | 175 |
| 10-1313-6180 | ENCORE | | | 805 |
| 10-1314-6180 | PERFORMING ARTS & MASS COMM | | | 940 |
| 10-1316-6180 | THEATRE PRODUCTION | | | 500 |
| 10-1318-6180 | BAND | | | 000 |
| 10-1319-6180 | CHOIR | | | 500 |
| 10-1320-6180 | JAZZ BAND | | | 170 |
| 10-1321-6180 | LANGUAGES | | | ,860 |
| 10-1323-6180 | WRITING CENTER | | | 698 |
| 10-1324-6180 | TRANSITIONAL STUDIES | | | 385 |
| 10-1331-6180 | HISTORY | | | 175 |
| 10-1332-6180 | BEHAVIORAL/SOCIAL SCIENCES | | | 645 |
| 10-1333-6180 | PUBLIC ADMINISTRATION | | | 235 |
| 10-1410-6180 | COLLEGE OF SCI & ENGINEERING | | | 518 |
| 10-1411-6180 | AGRICULTURE | | | 902 |
| 10-1412-6180 | BIOLOGY | | 1, | ,069 |
| 10-1413-6180 | NURSING | | 6, | ,535 |
| 10-1414-6180 | VO AGRI | | | 912 |
| 10-1420-6180 | ENGINEERING & PHYSICS | | | 133 |
| 10-1421-6180 | BIOCHEMISTRY & CHEMISTRY | | | 673 |
| 10-1422-6180 | NATURAL RESOURCE RESEARCH CTR | | | 218 |
| 10-1432-6180 | MATH & COMPUTER SCIENCE | | | 500 |
| 10-1450-6180 | HONORS COLLEGE | | | ,000 |
| 10-1453-6180 | FACULTY RECRUITING | | | ,000 |
| 10-1463-6180 | CENTER FOR ECONOMIC EDUCATION | | | 311 |
| 10-1485-6180 | CONCURRENT | | | ,500 |
| 10-1510-6180 | SCHOOL OF GRADUATE STUDIES | | | ,000 |
| 10-1575-6180 | EDUCATION DOCTORATE PROGRAM | | | ,000 |
| 10-2005-6180 | GRANTS ADMIN. | | | ,934 |
| 10-2310-6180 10-2365-6180 | C/S UPWARD BOUND C/S SMALL BUSINESS DEV-FY24 | | | 318 162 |
| 10-2366-6180 | C/S SMALL BUSINESS DEV-FY25 | | | 163 |
| 10-2975-6180 | STUDENT RESEARCH | | | ,000 |
| 10-3195-6180 | COMMUNITY ENRICHMENT | | | 233 |
| 10-4010-6180 | LIBRARY | | | 290 |
| 10-4300-6180 | FARM | | | ,940 |
| 10-4510-6180 | FACULTY DEVELOPMENT | | | 265 |
| 10-4517-6180 | ACADEMIC ACCREDITATION | | | 375 |
| 10-4518-6180 | INSTITUTIONAL EFFECTIVENESS | | | 250 |
| 10-4519-6180 | CQI CONTINUOUS IMPROVEMENT | | | ,000 |
| 10-4521-6180 | TITLE IX | | | 400 |
| 10-4523-6180 | INFORMATION TECH SERVICES | | | ,880 |
| 10-4570-6180 | ADVISING CENTER | | | 311 |
| 10-4572-6180 | ACADEMIC ADVISORS | | | 250 |
| 10-4575-6180 | DISTANCE LEARNING | | 1, | ,500 |
| 10-5100-6180 | OFFICE OF STUDENT LIFE | | | 830 |
| | | | | |

SOUTHERN ARKANSAS UNIVERSITY E &G AND AUXILIARY EXPENSE REPORT TRAVEL

| Account | Department | Account Title | Amount |
|--------------|-------------------------------|---------------|-----------------|
| 10-5110-6180 | STUDENT ACTIVITIES | | 647 |
| 10-5115-6180 | STUDENT ORIENTATION | | 156 |
| 10-5116-6180 | RESIDENTIAL LEARNING COMMUN. | | 10,000 |
| 10-5125-6180 | MULTICULTURAL SERVICES | | 1,800 |
| 10-5190-6180 | PRESIDENT'S AMBASSADORS | | 384 |
| 10-5200-6180 | INTRAMURALS | | 116 |
| 10-5201-6180 | FISHING TEAM | | 14,000 |
| 10-5202-6180 | DISC GOLF TEAM | | 3,000 |
| 10-5203-6180 | E-SPORTS TEAM | | 10,000 |
| 10-5204-6180 | POWERLIFTING | | 2,000 |
| 10-5205-6180 | SOCCER | | 8,500 |
| 10-5206-6180 | ARCHERY | | 5,750 |
| 10-5207-6180 | CORNHOLE | | 2,500 |
| 10-5208-6180 | DANCE | | 4,950 |
| 10-5210-6180 | STUDENT/FACULTY EXCHANGE | | 5,392 |
| 10-5220-6180 | CHEERLEADERS | | 6,000 |
| 10-5225-6180 | MULERIDER ACTIVITY CENTER | | 1,000 |
| 10-5300-6180 | DEPARTMENT OF CAREER SERVICES | | 388 |
| 10-5310-6180 | TESTING/DISABILITY SERVICES | | 560 |
| 10-5311-6180 | COUNSELING SERVICES | | 800 |
| 10-5315-6180 | ADAPT | | 236 |
| 10-5318-6180 | EARLY INTERVENTION SERVICES | | 300 |
| 10-5400-6180 | FINANCIAL AID | | 1,162 |
| 10-5425-6180 | BUSINESS OFFICE | | 1,000 |
| 10-5500-6180 | ENROLLMENT SERVICES | | 61,703 |
| 10-5504-6180 | UNIVERSITY OUTREACH-TEXAS | | 17,000 |
| 10-5505-6180 | OFFICE OF INTERNATIONAL STU | | 3,686 |
| 10-5505-6180 | INTL STUDENT RECRUITING | | 2,000 |
| 10-5550-6180 | ENROLLMENT RELATIONS | | 2,813 |
| 10-5600-6180 | REGISTRAR | | 500 |
| 10-5601-6180 | REGISTRAR-VETERAN'S ADMIN | | 61 |
| 10-6100-6180 | BOARD OF TRUSTEES | | 1,000 |
| 10-6110-6180 | PRESIDENT | | 1,000 |
| 10-6114-6180 | PRESIDENT EMERITUS | | 2,000 |
| 10-6116-6180 | EXTERNAL RELATIONS | | 1,000 |
| 10-6120-6180 | VP ACADEMIC AFFAIRS | | 5,943 |
| 10-6121-6180 | VPAA-CONTINGENCY | | 4,500 |
| 10-6130-6180 | VP ADMIN/LEGAL COUNSEL | | 1,000 |
| 10-6135-6180 | VP FINANCE | | 1,000 |
| 10-6140-6180 | VP STUDENT AFFAIRS | | 1,917 |
| 10-6160-6180 | INSTITUTIONAL RESEARCH | | 1,000 |
| 10-6200-6180 | OFFICE OF ACCOUNTING | | 2,200 |
| 10-6300-6180 | HUMAN RESOURCES | | 2,200 800 |
| 10-6305-6180 | OFFICE OF PURCHASING/PAYROLL | | 1,200 |
| 10-6330-6180 | UNIVERSITY POLICE | | |
| 10-6345-6180 | STAFF RECRUITMENT | | 7,954 |
| | | | 1,327 |
| 10-6410-6180 | ALUMNI DEVELOPMENT | | 2,205 28,250 |
| 10-6421-6180 | | | · |
| 10-6439-6180 | COMMUNICATIONS (WEB) | | 3,000 |
| 10-6440-6180 | COMMUNICATIONS CENTER | | 3,000 |
| 10-6445-6180 | PHOTO/VIDEO | | 400 |
| 10-7100-6180 | PLANT ADMINISTRATION | | 1,236 |
| TOTAL FOR E | DUCATIONAL & GENERAL | | 393,651 |

SOUTHERN ARKANSAS UNIVERSITY E &G AND AUXILIARY EXPENSE REPORT TRAVEL

| Account | Department | Account Title | Amount |
|--------------|-----------------------------|---------------|--------------|
| 20-1010-6180 | ATHLETIC ADMINISTRATION | TRAVEL | 107,000 |
| 20-1011-6180 | SPORTS INFORMATION | | 2,000 |
| 20-1012-6180 | FOOTBALL | | 80,000 |
| 20-1013-6180 | MEN'S BASKETBALL | | 60,000 |
| 20-1014-6180 | BASEBALL | | 70,000 |
| 20-1016-6180 | WOMEN'S BASKETBALL | | 60,000 |
| 20-1017-6180 | VOLLEYBALL | | 25,000 |
| 20-1018-6180 | MEN'S TENNIS | | 17,500 |
| 20-1019-6180 | MEN'S GOLF | | 25,000 |
| 20-1020-6180 | ATHLETIC TRAINER | | 8,000 |
| 20-1022-6180 | RODEO | | 50,000 |
| 20-1023-6180 | MEN'S CROSS COUNTRY/TRACK | | 58,500 |
| 20-1027-6180 | SOFTBALL | | 70,000 |
| 20-1029-6180 | WOMEN'S CROSS COUNTRY/TRACK | | 68,500 |
| 20-1032-6180 | WOMEN'S GOLF | | 25,000 |
| 20-1034-6180 | POST SEASON PLAY | | 30,000 |
| 20-1035-6180 | WOMEN'S TENNIS | | 17,500 |
| 20-2000-6180 | STUDENT HOUSING | | 4,752 |
| 20-5021-6180 | REYNOLDS CENTER | | 1,000 |
| 20-7011-6180 | POST OFFICE | | 500 |
| 20-8011-6180 | HEALTH SERVICES | | 932 |
| 20-9405-6180 | TRAP SHOOTING | | 10,000 |
| TOTAL FOR AL | JXILIARY | | 791,184 |
| TOTAL FOR TE | RAVEL | | \$ 1,184,835 |

SOUTHERN ARKANSAS UNIVERSITY E & G AND AUXILIARY EXPENSE REPORT UTILITIES

| Account | Department | Account Title | Amount |
|--|--|---------------------|---------------------------|
| 10-7402-6450 | ALLOCATED UTILITIES | ALLOCATED UTILITIES | \$ (1,404,908) |
| 10-3196-6451 10-7400-6451 | SAU ON THE SQUARE UTILITIES | ELECTRIC | 3,400 1,544,038 |
| | | | 1,547,438 |
| 10-3196-6452 10-7202-6452 10-7400-6452 | SAU ON THE SQUARE BUILDING MAINT-PRESIDENT/EVENT UTILITIES | GAS | 200 1,250 585,000 |
| 10-7400-0432 | UTILITIES | | 586,450 |
| 10-3196-6453 10-7202-6453 10-7400-6453 | SAU ON THE SQUARE BUILDING MAINT-PRESIDENT/EVENT UTILITIES | WATER | 400 2,400 195,000 |
| | | | 197,800 |
| 10-7400-6454 | UTILITIES | SOLID WASTE | 70,000 |
| 10-7400-6455 | UTILITIES | WASTEWATER | 205,000 |
| 10-7202-6456 | BUILDING MAINT-PRESIDENT/EVENT | CABLE | 1,400 |
| TOTAL FOR CURR | ENT E & G | | 1,203,180 |
| 20-2001-6451 20-2002-6451 20-5114-6451 | UNIVERSITY COURT MULERIDER POINTE APARTMENTS ESPORTS ARENA (ISA) | ELECTRIC | 23,500 40,000 5,800 |
| | | | 69,300 |
| 20-5114-6452 | ESPORTS ARENA (ISA) | GAS | 1,200 |
| 20-2001-6453 20-2002-6453 20-5114-6453 | UNIVERSITY COURT MULERIDER POINTE APARTMENTS ESPORTS ARENA (ISA) | WATER | 10,000 14,000 750 |
| | | | 24,750 |

SOUTHERN ARKANSAS UNIVERSITY E & G AND AUXILIARY EXPENSE REPORT UTILITIES

| Account | Department | Account Title | Amount |
|----------------|-----------------------------|---------------|--------------|
| 20-2002-6456 | MULERIDER POINTE APARTMENTS | CABLE | 13,000 |
| | | | 13,000 |
| TOTAL FOR AUX | ILIARY ENTERPRISES | | 108,250 |
| TOTAL FOR UTIL | ITIES | | \$ 1,311,430 |

SOUTHERN ARKANSAS UNIVERSITY E & G AND AUXILIARY EXPENSE REPORT INSURANCE

| Account | unt Department | | Amo | unt |
|------------------------------|-------------------------------|-----------|-----|------------------|
| 10-1413-6460 | NURSING | INSURANCE | \$ | 1,000 |
| 10-6320-6460 | MOTOR POOL | | | 63,000 |
| 10-6340-6460 | GENERAL INSURANCE | | | 94,000 |
| 10-7105-6460 | PROPERTY INSURANCE AND TAXES | | | 460,000 |
| 10-7106-6460 | ALLOCATED INSURANCE | | | (272,557) |
| TOTAL FOR EDU | CATION & GENERAL | | | 345,443 |
| 20-1010-6460 20-1022-6460 | ATHLETIC ADMINISTRATION RODEO | | | 102,000 1,200 |
| | | | | , |
| TOTAL FOR AUX | ILIARY | | | 103,200 |
| TOTAL FOR INSI | JRANCE | | \$ | 448,643 |

SOUTHERN ARKANSAS UNIVERSITY E & G AND AUXILIARY EXPENSE REPORT DEBT SERVICE FOR THE YEAR ENDED JUNE 30, 2025

| Account | Department | Account Title | Amount |
|--|-------------------|--|-----------------------------|
| 10-9917-6610 10-9917-6620 10-9917-6630 | 2016B BOND ISSUE | PRINCIPAL ON DEBT RETIREMENT INTEREST ON DEBT RETIREMENT PAYING AGENT FEE ON DEBT RET. | 250,000 173,432 2,530 |
| | | | 425,962 |
| 10-9919-6610 10-9919-6620 | 2018A BOND ISSUE | PRINCIPAL ON DEBT RETIREMENT INTEREST ON DEBT RETIREMENT | 405,000 593,494 |
| 10-9919-6630 | | PAYING AGENT FEE ON DEBT RET. | 4,210 |
| | | | 1,002,704 |
| 10-9920-6610 | 2019A BOND ISSUE | PRINCIPAL ON DEBT RETIREMENT | 255,000 |
| 10-9920-6620 10-9920-6630 | | INTEREST ON DEBT RETIREMENT PAYING AGENT FEE ON DEBT RET. | 156,300 2,430 |
| | | | 413,730 |
| 10-9921-6610 | 2020 BOND ISSUE | PRINCIPAL ON DEBT RETIREMENT | 325,000 |
| 10-9921-6620 10-9921-6630 | | INTEREST ON DEBT RETIREMENT PAYING AGENT FEE ON DEBT RET. | 174,907 2,940 |
| | | | 502,847 |
| TOTAL FOR EDU | ICATION & GENERAL | | \$ 2,345,243 |
| 20-9908-6610 | 2016 BOND ISSUE | PRINCIPAL ON DEBT RETIREMENT | 340,000 |
| 20-9908-6620 20-9908-6630 | | INTEREST ON DEBT RETIREMENT PAYING AGENT FEE ON DEBT RET. | 229,808 3,660 |
| | | | 573,468 |
| 20-9915-6610 | 2017 BOND ISSUE | PRINCIPAL ON DEBT RETIREMENT | 190,000 |
| 20-9915-6620 20-9915-6630 | | INTEREST ON DEBT RETIREMENT PAYING AGENT FEE ON DEBT RET. | 271,338 2,840 |
| | | | 464,178 |
| 20-9916-6620 | 2018B BOND ISSUE | INTEREST ON DEBT RETIREMENT | 304,288 |
| 20-9916-6630 | | PAYING AGENT FEE ON DEBT RET. | 2,870 |
| | | | 307,158 |

SOUTHERN ARKANSAS UNIVERSITY E & G AND AUXILIARY EXPENSE REPORT DEBT SERVICE FOR THE YEAR ENDED JUNE 30, 2025

| Account | Department | Account Title | Amo | unt |
|--|---------------------------|--|-------|-----------------------------|
| 20-9917-6610 20-9917-6620 | UNIVERSITY COURT LOAN | PRINCIPAL ON DEBT RETIREMENT INTEREST ON DEBT RETIREMENT | | 43,026 6,800 |
| | | | | 49,826 |
| 20-9918-6610 20-9918-6620 | MULERIDER POINTE APT LOAN | PRINCIPAL ON DEBT RETIREMENT INTEREST ON DEBT RETIREMENT | | 223,290 8,789 |
| | | | | 232,079 |
| 20-9919-6610 20-9919-6620 20-9919-6630 | 2019B BOND ISSUE | PRINCIPAL ON DEBT RETIREMENT INTEREST ON DEBT RETIREMENT PAYING AGENT FEE ON DEBT RET. | | 500,000 204,350 2,910 |
| | | | | 707,260 |
| TOTAL FOR AUX | ILIARY | | \$ 2, | 333,969 |
| TOTAL DEBT SER | RVICE | | \$ 4, | 679,212 |

SOUTHERN ARKANSAS UNIVERSITY E & G AND AUXILIARY EXPENSE REPORT SCHOLARSHIPS AND WAIVERS FOR THE YEAR ENDED JUNE 30, 2025

| Account | Department | Account Title | | Amount |
|------------------------------|--------------------------------|------------------------|----|-------------------|
| 10-1313-6800 | ENCORE | SCHOLARSHIPS & WAIVERS | \$ | 9,700 |
| 10-1319-6800 | CHOIR | | | 10,000 |
| 10-1450-6800 | HONORS COLLEGE | | | 90,000 |
| 10-1510-6800 | SCHOOL OF GRADUATE STUDIES | | | 2,640 |
| 10-5115-6800 | STUDENT ORIENTATION | | | 12,354 |
| 10-5190-6800 | PRESIDENT'S AMBASSADORS | | | 96,000 |
| 10-5220-6800 | CHEERLEADERS | | | 37,200 |
| 10-5221-6800 | STUNT QUAD (SPIRIT) | | | 37,200 |
| 10-8000-6800 | ACADEMIC SCHOLARSHIP | | | 8,660,010 |
| 10-8001-6800 | ACADEMIC SCHOLARSHIPS II | | | 70,000 |
| 10-8100-6800 | MUSIC SCHOLARSHIPS | | | 114,100 |
| 10-8102-6800 | BAND SCHOLARSHIPS | | | 725,000 |
| 10-8110-6800 | THEATRE SCHOLARSHIPS | | | 55,000 |
| 10-8120-6800 | ART SCHOLARSHIPS | | | 7,500 |
| 10-8130-6800 | AGRICULTURE SCHOLARSHIPS | | | 95,000 |
| 10-8200-6800 | OVER 60 WAIVERS | | | 117,000 |
| 10-8209-6800 | LA PARISH WAIVER | | | 770,000 |
| 10-8210-6800 | OUT-OF-STATE WAIVERS | | | 1,940,000 |
| 10-8212-6800 | MILITARY WAIVERS | | | 2,500 |
| 10-8213-6800 | FACULTY/STAFF WELLNESS WAIVER | | | 7,000 |
| 10-8218-6800 | BOWIE COUNTY WAIVER | | | 945,000 |
| 10-8220-6800 | ALUMNI WAIVER | | | 30,000 |
| 10-8300-6800 | STUDENT LEADERSHIP SCHOLARSHIP | | | 122,700 |
| 10-8320-6800 | COMMUNITY COLLEGE SCHOLARSHIP | | | 425,000 |
| 10-8321-6800 | TRANSFER SCHOLARSHIPS | | | 125,000 |
| 10-8330-6800 | NON-TRADITIONAL SCHOLARSHIPS | | | 80,000 |
| 10-8335-6800 | DEPARTMENTAL SCHOLARSHIPS | | | 105,000 |
| 10-8345-6800 | RECRUITMENT/RETENTION SCHOL | | | 200,000 |
| TOTAL FOR EDU | JCATIONAL & GENERAL | | | 14,890,904 |
| 20 4042 6000 | FOOTBALL | | | F2F 000 |
| 20-1012-6800 | MEN'S BASKETBALL | SCHOLARSHIPS & WAIVERS | | 525,000 |
| 20-1013-6800 | | | | 190,000 |
| 20-1014-6800 20-1016-6800 | BASEBALL WOMEN'S BASKETBALL | | | 145,000 |
| 20-1010-6800 | VOLLEYBALL | | | 190,000 |
| 20-1017-6800 | MEN'S TENNIS | | | 117,000 75,000 |
| 20-1019-6800 | MEN'S GOLF | | | 44,000 |
| 20-1019-6800 | RODEO | | | 90,000 |
| 20-1022-0800 | MEN'S CROSS COUNTRY/TRACK | | | 125,000 |
| 20-1023-6800 | SOFTBALL | | | 145,000 |
| 20-1027-0800 | WOMEN'S CROSS COUNTRY/TRACK | | | 150,000 |
| 20-1029-0000 | WOMEN'S GOLF | | | 44,000 |
| 20-1032-6800 | WOMEN'S GOLF WOMEN'S TENNIS | | | 75,000 |
| 20-2000-6800 | STUDENT HOUSING | | | 250,000 |
| 20-9011-6800 | BRAY | | | 2,000 |
| TOTAL FOR AUX | (ILIARY | | _ | 2,167,000 |
| | | | | |
| TOTAL FOR SCH | HOLARSHIPS AND WAIVERS | | \$ | 17,057,904 |

SOUTHERN ARKANSAS UNIVERSITY E & G AND AUXILIARY EXPENSE REPORT MAINTENANCE (ALLOCATED UTILITIES, PLANT AND INSURANCE) FOR THE YEAR ENDED JUNE 30, 2025

| Account | Department | Account Title | Amount |
|--------------|-----------------------------|-----------------------|-----------------|
| | | | |
| 20-2001-6900 | UNIVERSITY COURT | UTIL & INS ALLOCATION | \$ 40,805 |
| 20-2002-6900 | MULERIDER POINTE APARTMENTS | | 63,431 |
| 20-2009-6900 | MALLORY HALL | | 37,187 |
| 20-2010-6900 | HONORS HALL-NORTH | | 85,433 |
| 20-2011-6900 | GREENE HALL | | 109,804 |
| 20-2012-6900 | TALBOT HALL | | 109,804 |
| 20-2013-6900 | TALLEY HALL | | 109,804 |
| 20-2014-6900 | HONORS HALL-SOUTH | | 48,956 |
| 20-2015-6900 | BUSSEY HALL | | 128,156 |
| 20-2016-6900 | HARROD HALL | | 97,838 |
| 20-2019-6900 | FINCHER HALL | | 82,739 |
| 20-2027-6900 | EICHENBERGER HALL | | 50,971 |
| 20-2028-6900 | BURNS HARSH HALL | | 63,431 |
| 20-2030-6900 | UNIVERSITY VILLAGE | | 272,529 |
| 20-3011-6900 | FACULTY HOUSING | | 3,672 |
| 20-4011-6900 | CAFETERIA | | 37,737 |
| 20-5021-6900 | REYNOLDS CENTER | | 5,154 |
| 20-6011-6900 | BOOKSTORE | | 13,655 |
| 20-7011-6900 | POST OFFICE | | 3,947 |
| 20-8011-6900 | HEALTH SERVICES | | 6,130 |
| 58-2023-6900 | COLUMBIA RESIDENCE HALL | | 102,094 |
| 58-2025-6900 | MAGNOLIA RESIDENCE HALL | | 102,094 |
| 58-2027-6900 | ARKANSAS HALL | | 102,094 |
| TOTAL FOR MA | AINTENANCE | | \$ 1,677,465 |

SOUTHERN ARKANSAS UNIVERSITY E & G AND AUXILIARY EXPENSE REPORT EQUIPMENT AND LIBRARY HOLDINGS FOR THE YEAR ENDED JUNE 30, 2025

| Account | Department | Account Title | Amount |
|--|--|--------------------------------|---|
| 10-1422-7000 10-4010-7000 10-4523-7000 10-4530-7000 10-4560-7000 | NATURAL RESOURCE RESEARCH CTR LIBRARY INFORMATION TECH SERVICES TECHNOLOGY COMPUTER LAB CLASSROOM TECHNOLOGY FEE | EQUIPMENT PURCHASES | \$ 10,000 25,420 77,699 124,864 112,600 |
| TOTAL FOR ED | DUCATIONAL & GENERAL | | 350,583 |
| 20-2000-7000 | STUDENT HOUSING | EQUIPMENT PURCHASES | 200,000 |
| TOTAL FOR AL | JXILIARY | | 200,000 |
| TOTAL FOR SM | MALL EQUIPMENT | | \$ 550,583 |
| 10-1455-7010 | INSTRUCTIONAL LABS | LAB FEE EQUIPMENT PURCHASES | \$ 277,480 |
| TOTAL FOR LA | AB FEE EQUIPMENT | | \$ 277,480 |
| | | | |
| 10-4010-7450 | LIBRARY | LIBRARY HOLDINGS | \$ 75,000 |
| 10-4010-7451 | LIBRARY | LIBRARY HOLDINGS-SUBSCRIPTIONS | 381,230 |
| 10-4010-7452 | LIBRARY | SUBCRIPTIONS OTHER | 215,605 |
| 10-0000-7515 | CURRENT E & G | CAPITALIZED LIBRARY HOLDINGS | (75,000) |
| TOTAL FOR LII | BRARY | | \$ 596,835 |
| TOTAL FOR EC | QUIPMENT AND LIBRARY HOLDINGS | | \$ 1,424,898 |

SOUTHERN ARKANSAS UNIVERSITY E & G AND AUXILIARY EXPENSE REPORT TRANSFERS

| Account | Department | Account Title | Amount |
|--|--|---------------------|--|
| 10-5225-8200 10-7202-8200 10-7205-8200 | MULERIDER ACTIVITY CENTER BUILDING MAINT-PRESIDENT/EVENT CAP IMPROVE/RESERVES | M & O TRANSFER | \$ 55,000 10,573 82,945 |
| TOTAL FOR E | DUCATIONAL & GENERAL | | 148,518 |
| 20-2001-8200 20-2002-8200 20-2009-8200 20-2028-8200 20-2030-8200 20-4310-8200 | UNIVERSITY COURT MULERIDER POINTE APARTMENTS MALLORY HALL BURNS HARSH HALL UNIVERSITY VILLAGE RODEO ARENA | | 17,340 26,955 43,750 30,470 97,375 8,000 |
| TOTAL FOR A | JXILIARY | | 223,890 |
| TOTAL FOR M | & O TRANSFERS | | \$ 372,408.00 |
| 10-0000-8300 10-1450-8300 10-4010-8300 10-5500-8300 10-6331-8300 10-6450-8300 | CURRENT E & G HONORS COLLEGE LIBRARY ENROLLMENT SERVICES POLICE - PUBLIC SAFETY FEE COMMENCEMENT | INTERFUND TRANSFERS | \$ 1,662,441 9,700 (40,983) (11,000) (164,700) 5,000 |
| TOTAL FOR E | DUCATIONAL & GENERAL | | 1,460,458 |
| 20-1010-8300 20-4016-8300 20-5021-8300 58-2023-8300 58-2025-8300 58-2027-8300 | ATHLETIC ADMINISTRATION VENDING-COKE/PEPSI REYNOLDS CENTER COLUMBIA RESIDENCE HALL MAGNOLIA RESIDENCE HALL ARKANSAS HALL | | (1,662,441) 17,200 (43,216) 462,900 443,600 518,100 |
| TOTAL FOR P | RIVATIZED HOUSING | | (263,857) |
| TOTAL FOR IN | TERFUND TRANSFERS | | \$ 1,196,601 |

| Account | Department | Account Title | Amount |
|--|-----------------------------|---|---|
| 10-0000-5010 10-0000-5011 10-0000-5012 10-0000-5013 10-0000-5014 10-0000-5020 10-0000-5040 10-0000-5046 10-0000-5047 10-0000-5048 10-0000-5900 10-0000-5920 10-0000-7515 10-0000-8300 | CURRENT E & G | TEACHING SALARIES SUMMER TEACHING-1ST SUMMER SUMMER TEACHING-2ND SUMMER OVERLOAD PAY-FALL OVERLOAD PAY-SPRING CAREER SERVICE BONUS ADMINISTRATIVE SALARIES SALARY CONTINGENCY ADJUNCTS-FALL ADJUNCTS-SPRING ADJUNCTS-1ST SUMMER ADJUNCTS-2ND SUMMER ALLOCATED FRINGES FAC/STAFF TUITION WAIVER CAPITALIZED LIBRARY HOLDINGS INTERFUND TRANSFERS | 147,000 234,000 183,200 224,600 161,300 75,000 183,000 31,199 397,800 403,300 88,800 62,300 421,639 825,000 (75,000) 1,662,441 |
| | ON-CLASSIFIED CURRENT E & G | | 5,025,579 |
| 10-1110-5020 10-1110-5030 10-1110-5130 10-1110-5900 10-1110-6000 10-1110-6005 10-1110-6011 10-1110-6180 | RANKIN COLLEGE OF BUSINESS | ADMINISTRATIVE SALARIES EXTRA HELP SALARIES FED CWSP ALLOCATED FRINGES SUPPLIES & SERVICES OTHER SUPPLIES CONTINGENCY TRAVEL | 167,147 500 5,460 55,615 6,354 10,000 1,500 371 |
| 10-1113-5010 10-1113-5020 10-1113-5130 10-1113-5900 10-1113-6000 10-1113-6180 | ACCOUNTING/ECON/FINANCE | TEACHING SALARIES ADMINISTRATIVE SALARIES FED CWSP ALLOCATED FRINGES SUPPLIES & SERVICES OTHER SUPPLIES TRAVEL | 246,947 708,233 4,500 6,250 236,984 3,766 5,000 788 |
| 10-1114-5010 10-1114-5020 10-1114-5030 10-1114-5130 10-1114-5900 10-1114-6180 | MANAGEMENT/MARKETING/MIS | TEACHING SALARIES ADMINISTRATIVE SALARIES EXTRA HELP SALARIES FED CWSP ALLOCATED FRINGES SUPPLIES & SERVICES TRAVEL | 1,065,890 9,000 12,063 5,460 357,401 6,070 1,463 |
| 10-1118-6013 | MBA | ACADEMIC PROGRAM MARKETING | 1,437,347 |

| Account | Department | Account Title | Amount |
|--|---------------------------|--|--|
| 10-1210-5020 10-1210-5030 10-1210-5900 10-1210-6000 10-1210-6011 10-1210-6180 | COLLEGE OF EDUCATION | ADMINISTRATIVE SALARIES EXTRA HELP SALARIES ALLOCATED FRINGES SUPPLIES & SERVICES CONTINGENCY TRAVEL | 168,183 1,700 56,053 7,000 1,500 3,495 |
| | | | 237,931 |
| 10-1211-5010 10-1211-5020 10-1211-5130 10-1211-5140 10-1211-5900 10-1211-6000 10-1211-6180 | TEACHER EDUCATION | TEACHING SALARIES ADMINISTRATIVE SALARIES FED CWSP SAU CWSP ALLOCATED FRINGES SUPPLIES & SERVICES TRAVEL | 491,680 41,691 5,121 1,440 168,879 10,000 12,000 |
| | | | 730,811 |
| 10-1212-5900 10-1212-6000 | RIDER RESIDENCY | ALLOCATED FRINGES SUPPLIES & SERVICES | 8,467 7,608 |
| | | | 16,075 |
| 10-1214-5010 10-1214-5020 10-1214-5900 10-1214-6000 10-1214-6180 | COUNSELING & PROF STUDIES | TEACHING SALARIES ADMINISTRATIVE SALARIES ALLOCATED FRINGES SUPPLIES & SERVICES TRAVEL | 467,923 27,226 164,637 8,000 7,000 |
| 10-1217-6013 | MAT | ACADEMIC PROGRAM MARKETING | 1,000 |
| 10-1221-5010 10-1221-5020 10-1221-5130 10-1221-5140 10-1221-5900 10-1221-6000 10-1221-6180 | HKR HPSS | TEACHING SALARIES ADMINISTRATIVE SALARIES FED CWSP SAU CWSP ALLOCATED FRINGES SUPPLIES & SERVICES TRAVEL | 494,723 34,801 7,276 1,896 176,067 11,000 4,000 |
| | | | 729,763 |
| 10-1223-5130 10-1223-6000 10-1223-6180 | ATHLETIC TRAINING | FED CWSP SUPPLIES & SERVICES TRAVEL | 2,290 1,000 633 |
| | | | 3,923 |

| Account | Department | Account Title | Amount |
|--|--------------------------------|--|--|
| 10-1310-5020 10-1310-5050 10-1310-5900 10-1310-6000 10-1310-6011 10-1310-6180 | COLLEGE OF LIBERAL & PERF ARTS | ADMINISTRATIVE SALARIES ADJUNCTS-CONCURRENT ALLOCATED FRINGES SUPPLIES & SERVICES CONTINGENCY TRAVEL | 127,304 50,700 42,329 2,000 1,500 105 |
| | | | 223,938 |
| 10-1311-5010 10-1311-5020 10-1311-5130 10-1311-5140 10-1311-5900 10-1311-6000 10-1311-6180 | ART | TEACHING SALARIES ADMINISTRATIVE SALARIES FED CWSP SAU CWSP ALLOCATED FRINGES SUPPLIES & SERVICES TRAVEL | 372,686 4,500 2,000 2,000 125,414 7,067 1,175 |
| | | | 514,842 |
| 10-1313-6000 10-1313-6180 10-1313-6800 | ENCORE | SUPPLIES & SERVICES TRAVEL SCHOLARSHIPS & WAIVERS | 746 805 9,700 |
| | | | 11,251 |
| 10-1314-5010 10-1314-5020 10-1314-5030 10-1314-5130 10-1314-5140 10-1314-6000 10-1314-6180 | PERFORMING ARTS & MASS COMM | TEACHING SALARIES ADMINISTRATIVE SALARIES EXTRA HELP SALARIES FED CWSP SAU CWSP ALLOCATED FRINGES SUPPLIES & SERVICES TRAVEL | 677,177 55,000 4,100 1,685 1,045 243,767 13,102 940 |
| | | | 996,816 |
| 10-1316-5030 10-1316-5130 10-1316-5900 10-1316-6000 10-1316-6180 | THEATRE PRODUCTION | EXTRA HELP SALARIES FED CWSP ALLOCATED FRINGES SUPPLIES & SERVICES TRAVEL | 1,000 26,270 78 20,000 3,500 |
| | | | 50,848 |
| 10-1318-5130 10-1318-5140 10-1318-6000 10-1318-6180 | BAND | FED CWSP SAU CWSP SUPPLIES & SERVICES TRAVEL | 6,000 6,000 30,000 25,000 |
| | | | 67,000 |

| Account | Department | Account Title | Amount |
|--|----------------------|--|--|
| 10-1319-5130 10-1319-6000 10-1319-6180 10-1319-6800 | CHOIR | FED CWSP SUPPLIES & SERVICES TRAVEL SCHOLARSHIPS & WAIVERS | 1,750 2,200 500 10,000 |
| | | | 14,450 |
| 10-1320-6180 | JAZZ BAND | TRAVEL | 1,170 |
| 10-1321-5010 10-1321-5020 10-1321-5030 10-1321-5130 10-1321-5140 10-1321-5900 10-1321-6000 10-1321-6180 | LANGUAGES | TEACHING SALARIES ADMINISTRATIVE SALARIES EXTRA HELP SALARIES FED CWSP SAU CWSP ALLOCATED FRINGES SUPPLIES & SERVICES TRAVEL | 634,634 4,500 8,000 6,735 7,750 213,132 7,038 1,860 |
| 10-1322-6000 | YOUTH WRITING FEST. | SUPPLIES & SERVICES | 2,000 |
| 10-1323-5020 10-1323-5130 10-1323-5140 10-1323-5900 10-1323-6000 10-1323-6180 | WRITING CENTER | ADMINISTRATIVE SALARIES FED CWSP SAU CWSP ALLOCATED FRINGES SUPPLIES & SERVICES TRAVEL | 29,746 8,000 16,000 9,891 522 698 |
| | | | 64,857 |
| 10-1324-5020 10-1324-5900 10-1324-6000 10-1324-6180 | TRANSITIONAL STUDIES | ADMINISTRATIVE SALARIES ALLOCATED FRINGES SUPPLIES & SERVICES TRAVEL | 8,000 2,660 1,000 385 |
| | | | 12,045 |
| 10-1331-5010 10-1331-5020 10-1331-5130 10-1331-5140 10-1331-5900 10-1331-6000 10-1331-6180 | HISTORY | TEACHING SALARIES ADMINISTRATIVE SALARIES FED CWSP SAU CWSP ALLOCATED FRINGES SUPPLIES & SERVICES TRAVEL | 537,074 4,500 4,000 4,000 180,073 4,600 1,175 |

| Account | Department | Account Title | Amount |
|--|------------------------------|---|---|
| 10-1332-5010 10-1332-5020 10-1332-5130 10-1332-5140 10-1332-6000 10-1332-6180 | BEHAVIORAL/SOCIAL SCIENCES | TEACHING SALARIES ADMINISTRATIVE SALARIES FED CWSP SAU CWSP ALLOCATED FRINGES SUPPLIES & SERVICES TRAVEL | 549,060 31,851 3,000 5,000 193,153 6,543 1,645 |
| 10-1333-6000 10-1333-6013 10-1333-6180 | PUBLIC ADMINISTRATION | SUPPLIES & SERVICES ACADEMIC PROGRAM MARKETING TRAVEL | 790,252 1,000 1,000 235 2,235 |
| 10-1336-6000 | ANTHROPOLOGY | SUPPLIES & SERVICES | 300 |
| 10-1337-6000 | ARCHEOLOGY/ANTHROPOLOGY | SUPPLIES & SERVICES | 10,215 |
| 10-1410-5020 10-1410-5030 10-1410-5130 10-1410-5900 10-1410-6000 10-1410-6111 10-1410-6180 | COLLEGE OF SCI & ENGINEERING | ADMINISTRATIVE SALARIES EXTRA HELP SALARIES FED CWSP ALLOCATED FRINGES SUPPLIES & SERVICES CONTINGENCY TRAVEL | 157,954 1,000 6,000 52,597 3,438 1,500 518 |
| | | | 223,007 |
| 10-1411-5010 10-1411-5020 10-1411-5130 10-1411-5900 10-1411-6000 10-1411-6180 | AGRICULTURE | TEACHING SALARIES ADMINISTRATIVE SALARIES FED CWSP ALLOCATED FRINGES SUPPLIES & SERVICES TRAVEL | 491,444 51,155 17,000 180,414 8,370 902 |
| | | | 749,285 |
| 10-1412-5010 10-1412-5020 10-1412-5030 10-1412-5130 10-1412-5900 10-1412-6000 10-1412-6180 | BIOLOGY | TEACHING SALARIES ADMINISTRATIVE SALARIES EXTRA HELP SALARIES FED CWSP ALLOCATED FRINGES SUPPLIES & SERVICES TRAVEL | 585,846 4,500 1,000 22,000 196,368 17,122 1,069 |

| Account | Department | Account Title | Amount |
|--|-------------------------------|---|--|
| 10-1413-5010 10-1413-5020 10-1413-5130 10-1413-5900 10-1413-6000 10-1413-6180 10-1413-6460 | NURSING | TEACHING SALARIES ADMINISTRATIVE SALARIES FED CWSP ALLOCATED FRINGES SUPPLIES & SERVICES TRAVEL INSURANCE | 721,714 103,775 7,000 274,475 20,000 6,535 1,000 |
| 40.4444.0000 | V0 400 | | 1,134,499 |
| 10-1414-6000 10-1414-6180 | VO AGRI | SUPPLIES & SERVICES TRAVEL | 1,000 912 |
| | | | 1,912 |
| 10-1417-5010 10-1417-5900 | PUBLIC HEALTH | TEACHING SALARIES ALLOCATED FRINGES | 63,984 21,275 |
| | | | 85,259 |
| 10-1420-5010 10-1420-5020 10-1420-5130 10-1420-5900 10-1420-6000 10-1420-6180 | ENGINEERING & PHYSICS | TEACHING SALARIES ADMINISTRATIVE SALARIES FED CWSP ALLOCATED FRINGES SUPPLIES & SERVICES TRAVEL | 646,820 47,890 10,000 230,991 15,000 1,133 |
| 10-1421-5010 10-1421-5020 10-1421-5130 10-1421-5900 10-1421-6000 10-1421-6180 | BIOCHEMISTRY & CHEMISTRY | TEACHING SALARIES ADMINISTRATIVE SALARIES FED CWSP ALLOCATED FRINGES SUPPLIES & SERVICES TRAVEL | 394,616 6,500 6,620 133,371 10,500 673 |
| 10-1422-5020 10-1422-5030 10-1422-5130 10-1422-5900 10-1422-6000 10-1422-6180 10-1422-7000 | NATURAL RESOURCE RESEARCH CTR | ADMINISTRATIVE SALARIES EXTRA HELP SALARIES FED CWSP ALLOCATED FRINGES SUPPLIES & SERVICES TRAVEL EQUIPMENT PURCHASES | 49,340 2,500 13,000 16,599 10,000 218 10,000 |
| | | | 101,657 |
| 10-1423-6000 | POULTRY SCIENCE | SUPPLIES & SERVICES | 4,000 |
| 10-1424-6000 | PLANT SCIENCE | SUPPLIES & SERVICES | 4,000 |

| Account | Department | Account Title | Amount |
|--|--------------------------------|--|--|
| 10-1432-5010 10-1432-5020 10-1432-5030 10-1432-5130 10-1432-5900 10-1432-6180 | MATH & COMPUTER SCIENCE | TEACHING SALARIES ADMINISTRATIVE SALARIES EXTRA HELP SALARIES FED CWSP ALLOCATED FRINGES SUPPLIES & SERVICES TRAVEL | 1,175,340 72,397 1,000 7,660 414,950 17,370 500 |
| | | | 1,689,217 |
| 10-1433-5010 10-1433-5020 10-1433-5140 10-1433-5900 10-1433-6000 | FRESH. RETENTION COURSES | TEACHING SALARIES ADMINISTRATIVE SALARIES SAU CWSP ALLOCATED FRINGES SUPPLIES & SERVICES | 7,416 18,662 15,240 8,671 3,196 |
| 10-1450-5020 10-1450-5030 10-1450-5130 10-1450-5900 10-1450-6000 10-1450-6180 10-1450-6800 10-1450-8300 | HONORS COLLEGE | ADMINISTRATIVE SALARIES EXTRA HELP SALARIES FED CWSP ALLOCATED FRINGES SUPPLIES & SERVICES TRAVEL SCHOLARSHIPS & WAIVERS INTERFUND TRANSFERS | 53,185 77,334 500 1,020 25,752 4,500 10,000 90,000 9,700 |
| | | | 218,806 |
| 10-1453-6000 10-1453-6180 | FACULTY RECRUITING | SUPPLIES & SERVICES TRAVEL | 20,500 5,000 |
| | | | 25,500 |
| 10-1454-5020 10-1454-5900 10-1454-6000 | INTERNATIONAL PROCESS. SERVICE | ADMINISTRATIVE SALARIES ALLOCATED FRINGES SUPPLIES & SERVICES | 6,000 1,995 26,000 33,995 |
| 10-1455-7010 | INSTRUCTIONAL LABS | LAB FEE EQUIPMENT PURCHASES | 277,480 |
| 10-1463-5020 10-1463-5900 10-1463-6000 10-1463-6180 | CENTER FOR ECONOMIC EDUCATION | ADMINISTRATIVE SALARIES ALLOCATED FRINGES SUPPLIES & SERVICES TRAVEL | 20,244 6,731 300 311 27,586 |

| Account | Department | Account Title | Amount |
|--|-----------------------------|--|--|
| 10-1485-5020 10-1485-5900 10-1485-6000 10-1485-6180 | CONCURRENT | ADMINISTRATIVE SALARIES ALLOCATED FRINGES SUPPLIES & SERVICES TRAVEL | 39,924 13,275 2,000 3,500 |
| | | | 58,699 |
| 10-1510-5020 10-1510-5025 10-1510-5030 10-1510-5900 10-1510-6001 10-1510-6013 10-1510-6060 10-1510-6180 10-1510-6800 | SCHOOL OF GRADUATE STUDIES | ADMINISTRATIVE SALARIES GRADUATE ASSISTANTS EXTRA HELP SALARIES ALLOCATED FRINGES SUPPLIES & SERVICES CONTINGENCY ACADEMIC PROGRAM MARKETING MNTCE/SERVICE CONTRACTS TRAVEL SCHOLARSHIPS & WAIVERS | 195,742 298,240 1,000 65,162 7,500 1,500 7,000 28,312 6,000 2,640 |
| 40 4500 0000 | | | 613,096 |
| 10-1520-6000 | UNIVERSITY STUDIES | SUPPLIES & SERVICES | 1,000 |
| 10-1575-5010 10-1575-5045 10-1575-5046 10-1575-5047 10-1575-5048 10-1575-5900 10-1575-6000 10-1575-6180 | EDUCATION DOCTORATE PROGRAM | TEACHING SALARIES ADJUNCTS-FALL ADJUNCTS-SPRING ADJUNCTS-1ST SUMMER ADJUNCTS-2ND SUMMER ALLOCATED FRINGES SUPPLIES & SERVICES TRAVEL | 330,276 13,500 11,300 20,000 2,300 113,467 10,000 |
| | | | 510,843 |
| TOTAL FOR IN | STRUCTION | | 17,591,439 |
| 10-2005-6000 10-2005-6180 | GRANTS ADMIN. | SUPPLIES & SERVICES TRAVEL | 1,296 1,934 |
| | | | 3,230 |
| 10-2006-6000 | C/S GRANTS | SUPPLIES & SERVICES | 22,857 |
| 10-2310-5130 10-2310-6180 | C/S UPWARD BOUND | FED CWSP TRAVEL | 3,100 318 |
| | | | 3,418 |

| Account | Department | Account Title | Amount |
|--|-----------------------------|---|---|
| 10-2365-5020 10-2365-5900 10-2365-6180 | C/S SMALL BUSINESS DEV-FY24 | ADMINISTRATIVE SALARIES ALLOCATED FRINGES TRAVEL | 19,849 18,544 4,162 |
| | | | 42,555 |
| 10-2366-5020 10-2366-5900 10-2366-6180 | C/S SMALL BUSINESS DEV-FY25 | ADMINISTRATIVE SALARIES ALLOCATED FRINGES TRAVEL | 19,849 18,544 4,163 |
| | | | 42,556 |
| 10-2600-6000 | CLASSROOM TECHNOLOGY | SUPPLIES & SERVICES | 6,000 |
| 10-2800-5900 10-2800-6000 | FACULTY RESEARCH | ALLOCATED FRINGES SUPPLIES & SERVICES | 20,843 104,216 |
| | | | 125,059 |
| 10-2900-6000 | TEACHING TECH. RESEARCH | SUPPLIES & SERVICES | 10,000 |
| 10-2975-6000 10-2975-6180 | STUDENT RESEARCH | SUPPLIES & SERVICES TRAVEL | 10,000 5,000 |
| | | | 15,000 |
| TOTAL FOR RE | ESEARCH | | 270,675 |
| 10-3022-6000 | MAKING MAGNOLIA BLOSSOM | SUPPLIES & SERVICES | 2,228 |
| 10-3050-5020 10-3050-5900 | ECONOMIC DEVELOPMENT | ADMINISTRATIVE SALARIES ALLOCATED FRINGES | 10,200 3,392 |
| | | | 13,592 |
| 10-3195-5030 10-3195-5900 10-3195-6000 10-3195-6180 | COMMUNITY ENRICHMENT | EXTRA HELP SALARIES ALLOCATED FRINGES SUPPLIES & SERVICES TRAVEL | 500 39 14,215 233 |
| | | | 14,987 |
| 10-3196-5020 10-3196-5030 10-3196-5130 10-3196-5900 10-3196-6000 10-3196-6451 10-3196-6453 | SAU ON THE SQUARE | ADMINISTRATIVE SALARIES EXTRA HELP SALARIES FED CWSP ALLOCATED FRINGES SUPPLIES & SERVICES ELECTRIC GAS WATER | 34,081 5,000 26,550 11,719 5,000 3,400 200 400 |

| Account | Department | Account Title | Amount |
|--|-----------------------------|--|--|
| 10-3200-5020 10-3200-5900 10-3200-6000 | VISTA PROGRAM | ADMINISTRATIVE SALARIES ALLOCATED FRINGES SUPPLIES & SERVICES | 15,789 5,250 91,528 |
| | | _ | 112,567 |
| 10-3201-6000 | MULERIDER EXPRESS (VISTA) | SUPPLIES & SERVICES | 5,000 |
| 10-3421-6000 | SCIENCE FAIR | SUPPLIES & SERVICES | 1,000 |
| 10-3461-5030 10-3461-5900 | COMMUNITY EDUCATION | EXTRA HELP SALARIES ALLOCATED FRINGES | 6,000 465 |
| | | <u>-</u> | 6,465 |
| 10-3500-6000 | COMMUNITY SERVICE INCUBATOR | SUPPLIES & SERVICES | 350 |
| TOTAL FOR PL | JBLIC SERVICE | - | 242,539 |
| 10-4000-5020 10-4000-5900 | ACADEMIC SUPPORT | ADMINISTRATIVE SALARIES ALLOCATED FRINGES | 49,221 16,366 |
| | | <u>-</u> | 65,587 |
| 10-4010-5020 10-4010-5030 10-4010-5130 10-4010-5900 10-4010-6000 10-4010-7000 10-4010-7450 10-4010-7451 10-4010-7452 10-4010-8300 | LIBRARY | ADMINISTRATIVE SALARIES EXTRA HELP SALARIES FED CWSP ALLOCATED FRINGES SUPPLIES & SERVICES TRAVEL EQUIPMENT PURCHASES LIBRARY HOLDINGS LIBRARY HOLDINGS-SUBSCRIPTIONS SUBCRIPTIONS OTHER INTERFUND TRANSFERS | 367,239 500 79,310 122,146 17,000 290 25,420 75,000 381,230 215,605 (40,983) |
| 10-4014-6000 | REMEDIATION TESTING | SUPPLIES & SERVICES | 2,063 |
| 10-4015-6000 | LIVE TEXT SUBSCRIPTIONS | SUPPLIES & SERVICES | 188,430 |
| 10-4110-5140 10-4110-6000 | MULTIMEDIA TECHNOLOGY | SAU CWSP SUPPLIES & SERVICES | 2,000 2,210 |
| | | - | 4,210 |
| 10-4195-6000 | FACULTY ENRICHMENT | SUPPLIES & SERVICES | 2,506 |
| 10-4197-6000 | FACULTY SENATE | SUPPLIES & SERVICES | 380 |

| Account | Department | Account Title | Amount |
|--|------------------------------|--|---|
| 10-4300-5020 10-4300-5030 10-4300-5130 10-4300-5140 10-4300-5900 10-4300-6000 10-4300-6180 | FARM | ADMINISTRATIVE SALARIES EXTRA HELP SALARIES FED CWSP SAU CWSP ALLOCATED FRINGES SUPPLIES & SERVICES TRAVEL | 124,657 10,000 31,940 30,000 42,223 137,300 1,940 |
| | | | 378,060 |
| 10-4301-5130 10-4301-5140 10-4301-6004 | MONROE FARM | FED CWSP SAU CWSP ACCOUNTING/PROFESSIONAL FEES | 1,000 1,000 1,600 |
| | | | 3,600 |
| 10-4302-5020 10-4302-5900 | OUTDOOR CAMPUS (LANEY) | ADMINISTRATIVE SALARIES ALLOCATED FRINGES | 19,053 6,335 |
| | | | 25,388 |
| 10-4432-5130 10-4432-6000 | MATH LAB | FED CWSP SUPPLIES & SERVICES | 2,650 300 |
| | | | 2,950 |
| 10-4509-5020 10-4509-5900 | ACADEMY PROFESSIONAL DEVELOP | ADMINISTRATIVE SALARIES ALLOCATED FRINGES | 6,000 1,995 |
| | | | 7,995 |
| 10-4510-6000 10-4510-6180 | FACULTY DEVELOPMENT | SUPPLIES & SERVICES TRAVEL | 10,000 3,265 |
| | | | 13,265 |
| 10-4512-6000 | HONOR PROFESSOR AWARDS | SUPPLIES & SERVICES | 3,880 |
| 10-4515-5020 10-4515-5900 10-4515-6000 | FACULTY EVALUATIONS | ADMINISTRATIVE SALARIES ALLOCATED FRINGES SUPPLIES & SERVICES | 2,500 831 7,250 |
| | | | 10,581 |
| 10-4516-6000 | FAC EVAL/ADMIN | SUPPLIES & SERVICES | 381 |
| 10-4517-5020 10-4517-5030 10-4517-5900 10-4517-6000 10-4517-6180 | ACADEMIC ACCREDITATION | ADMINISTRATIVE SALARIES EXTRA HELP SALARIES ALLOCATED FRINGES SUPPLIES & SERVICES TRAVEL | 5,000 1,000 1,740 50,000 2,375 |

| Account | Department | Account Title | Amount |
|--|-----------------------------|--|--|
| 10-4518-5020 10-4518-5030 10-4518-5130 10-4518-5900 10-4518-6000 10-4518-6180 | INSTITUTIONAL EFFECTIVENESS | ADMINISTRATIVE SALARIES EXTRA HELP SALARIES FED CWSP ALLOCATED FRINGES SUPPLIES & SERVICES TRAVEL | 86,558 5,000 1,000 29,168 1,500 250 |
| | | | 123,476 |
| 10-4519-5020 10-4519-5900 10-4519-6000 10-4519-6180 | CQI CONTINUOUS IMPROVEMENT | ADMINISTRATIVE SALARIES ALLOCATED FRINGES SUPPLIES & SERVICES TRAVEL | 30,000 9,975 8,000 5,000 |
| | | | 52,975 |
| 10-4521-5020 10-4521-5030 10-4521-5130 10-4521-5900 10-4521-6000 10-4521-6180 | TITLE IX | ADMINISTRATIVE SALARIES EXTRA HELP SALARIES FED CWSP ALLOCATED FRINGES SUPPLIES & SERVICES TRAVEL | 5,000 5,800 1,250 2,112 5,000 1,400 |
| 10-4523-5020 10-4523-5900 10-4523-6000 10-4523-6180 10-4523-7000 | INFORMATION TECH SERVICES | ADMINISTRATIVE SALARIES ALLOCATED FRINGES SUPPLIES & SERVICES MNTCE/SERVICE CONTRACTS TRAVEL EQUIPMENT PURCHASES | 730,530 242,901 86,884 495,500 3,880 77,699 |
| | | | 1,637,394 |
| 10-4530-5030 10-4530-5130 10-4530-5140 10-4530-5900 10-4530-6060 10-4530-7000 | TECHNOLOGY COMPUTER LAB | EXTRA HELP SALARIES FED CWSP SAU CWSP ALLOCATED FRINGES MNTCE/SERVICE CONTRACTS EQUIPMENT PURCHASES | 2,902 12,000 6,210 225 145,079 124,864 |
| | | | 291,280 |
| 10-4560-7000 | CLASSROOM TECHNOLOGY FEE | EQUIPMENT PURCHASES | 112,600 |
| 10-4570-5020 10-4570-5130 10-4570-5140 10-4570-5900 10-4570-6000 10-4570-6180 | ADVISING CENTER | ADMINISTRATIVE SALARIES FED CWSP SAU CWSP ALLOCATED FRINGES SUPPLIES & SERVICES TRAVEL | 194,286 2,940 8,600 64,600 11,200 311 |

| Account | Department | Account Title | Amount |
|--|------------------------------|---|---|
| 10-4572-5020 10-4572-5900 10-4572-6000 10-4572-6180 | ACADEMIC ADVISORS | ADMINISTRATIVE SALARIES ALLOCATED FRINGES SUPPLIES & SERVICES TRAVEL | 151,377 50,333 2,200 250 |
| | | | 204,160 |
| 10-4575-5020 10-4575-5030 10-4575-5900 10-4575-6000 10-4575-6180 | DISTANCE LEARNING | ADMINISTRATIVE SALARIES EXTRA HELP SALARIES ALLOCATED FRINGES SUPPLIES & SERVICES TRAVEL | 148,013 500 49,253 120,000 1,500 |
| | | | 319,266 |
| 10-4580-6000 | BLACKBOARD | SUPPLIES & SERVICES | 106,492 |
| TOTAL FOR A | CADEMIC SUPPORT | | 5,162,290 |
| 10-5100-5020 10-5100-5030 10-5100-5140 10-5100-5900 10-5100-6000 10-5100-6180 | OFFICE OF STUDENT LIFE | ADMINISTRATIVE SALARIES EXTRA HELP SALARIES SAU CWSP ALLOCATED FRINGES SUPPLIES & SERVICES TRAVEL | 178,899 400 8,000 59,515 28,470 830 276,114 |
| 10-5110-5020 10-5110-5140 10-5110-5900 10-5110-6000 10-5110-6180 | STUDENT ACTIVITIES | ADMINISTRATIVE SALARIES SAU CWSP ALLOCATED FRINGES SUPPLIES & SERVICES TRAVEL | 164,835 8,000 54,808 8,862 647 |
| | | | 237,152 |
| 10-5115-6000 10-5115-6180 10-5115-6800 | STUDENT ORIENTATION | SUPPLIES & SERVICES TRAVEL SCHOLARSHIPS & WAIVERS | 5,176 156 12,354 |
| 10-5116-5010 10-5116-5020 10-5116-5900 10-5116-6000 10-5116-6180 | RESIDENTIAL LEARNING COMMUN. | TEACHING SALARIES ADMINISTRATIVE SALARIES ALLOCATED FRINGES SUPPLIES & SERVICES TRAVEL | 17,686 5,100 1,200 2,095 1,751 10,000 |
| 10-5120-5140 | PROJECT PAL | SAU CWSP | 21,000 |
| 10-5120-6000 | | SUPPLIES & SERVICES | 770 |
| | | | 21,770 |

| Account | Department | Account Title | Amount |
|--|-------------------------|---|---|
| 10-5125-5020 10-5125-5140 10-5125-5900 10-5125-6000 10-5125-6180 | MULTICULTURAL SERVICES | ADMINISTRATIVE SALARIES SAU CWSP ALLOCATED FRINGES SUPPLIES & SERVICES TRAVEL | 63,752 11,000 21,198 14,189 1,800 |
| | | | 111,939 |
| 10-5130-5130 | ACTIVITIES SET UP | FED CWSP | 4,000 |
| 10-5190-6000 | PRESIDENT'S AMBASSADORS | SUPPLIES & SERVICES | 16,439 |
| 10-5190-6180 10-5190-6800 | | TRAVEL SCHOLARSHIPS & WAIVERS | 384 96,000 |
| | | | 112,823 |
| 10-5195-6000 | STUDENT ENRICHMENT | SUPPLIES & SERVICES | 773 |
| 10-5200-5140 10-5200-6000 10-5200-6180 | INTRAMURALS | SAU CWSP SUPPLIES & SERVICES TRAVEL | 18,080 2,053 116 |
| | | | 20,249 |
| 10-5201-6180 | FISHING TEAM | TRAVEL | 14,000 |
| 10-5202-5020 10-5202-5900 10-5202-6180 | DISC GOLF TEAM | ADMINISTRATIVE SALARIES ALLOCATED FRINGES TRAVEL | 3,000 998 3,000 |
| | | | 6,998 |
| 10-5203-5020 10-5203-5900 10-5203-6000 10-5203-6180 | E-SPORTS TEAM | ADMINISTRATIVE SALARIES ALLOCATED FRINGES SUPPLIES & SERVICES TRAVEL | 3,000 998 15,000 10,000 |
| | | | 28,998 |
| 10-5204-5020 10-5204-5900 10-5204-6000 10-5204-6180 | POWERLIFTING | ADMINISTRATIVE SALARIES ALLOCATED FRINGES SUPPLIES & SERVICES TRAVEL | 3,000 998 2,920 2,000 |
| | | | 8,918 |
| 10-5205-5020 10-5205-5900 10-5205-6000 10-5205-6180 | SOCCER | ADMINISTRATIVE SALARIES ALLOCATED FRINGES SUPPLIES & SERVICES TRAVEL | 3,000 998 7,880 8,500 |
| | | | 20,378 |

| Account | Department | Account Title | Amount |
|--|---------------------------|--|--------------------------------|
| 10-5206-5020 10-5206-5900 10-5206-6000 10-5206-6180 | ARCHERY | ADMINISTRATIVE SALARIES ALLOCATED FRINGES SUPPLIES & SERVICES TRAVEL | 3,000 998 8,725 5,750 |
| 10-3200-0100 | | IIVAVEL | 18,473 |
| 10-5207-5020 | CORNHOLE | ADMINISTRATIVE SALARIES | 3,000 |
| 10-5207-5900 | COMMICE | ALLOCATED FRINGES | 998 |
| 10-5207-6000 | | SUPPLIES & SERVICES | 510 |
| 10-5207-6180 | | TRAVEL | 2,500 |
| | | | 7,008 |
| 10-5208-5020 | DANCE | ADMINISTRATIVE SALARIES | 3,000 |
| 10-5208-5900 | | ALLOCATED FRINGES | 998 |
| 10-5208-6000 | | SUPPLIES & SERVICES | 4,300 |
| 10-5208-6180 | | TRAVEL | 4,950 |
| | | | 13,248 |
| 10-5210-6180 | STUDENT/FACULTY EXCHANGE | TRAVEL | 5,392 |
| 10-5220-5020 | CHEERLEADERS | ADMINISTRATIVE SALARIES | 4,000 |
| 10-5220-5030 | | EXTRA HELP SALARIES | 1,300 |
| 10-5220-5900 | | ALLOCATED FRINGES | 1,431 |
| 10-5220-6000 | | SUPPLIES & SERVICES | 6,356 |
| 10-5220-6180 | | TRAVEL | 6,000 |
| 10-5220-6800 | | SCHOLARSHIPS & WAIVERS | 37,200 |
| | | | 56,287 |
| 10-5221-6800 | STUNT QUAD (SPIRIT) | SCHOLARSHIPS & WAIVERS | 37,200 |
| 10-5225-5020 | MULERIDER ACTIVITY CENTER | ADMINISTRATIVE SALARIES | 112,314 |
| 10-5225-5030 | | EXTRA HELP SALARIES | 1,000 |
| 10-5225-5140 | | SAU CWSP | 166,950 |
| 10-5225-5900 | | ALLOCATED FRINGES | 37,422 |
| 10-5225-6000 | | SUPPLIES & SERVICES | 14,850 |
| 10-5225-6180 10-5225-8200 | | TRAVEL M & O TRANSFER | 1,000 55,000 |
| 10-3223-6200 | | W & O TRANSFER | |
| | | | 388,536 |
| 10-5226-5020 | MAC CLUB SPORTS | ADMINISTRATIVE SALARIES | 26,508 |
| 10-5226-5900 | | ALLOCATED FRINGES | 8,814 |
| | | | 35,322 |

| Account | Department | Account Title | Amount |
|--|-------------------------------|---|---|
| 10-5300-5020 10-5300-5140 10-5300-5900 10-5300-6000 10-5300-6180 | DEPARTMENT OF CAREER SERVICES | ADMINISTRATIVE SALARIES SAU CWSP ALLOCATED FRINGES SUPPLIES & SERVICES TRAVEL | 79,199 5,270 26,334 1,800 388 |
| | | | 112,991 |
| 10-5310-5020 10-5310-5130 10-5310-5140 10-5310-5900 10-5310-6000 10-5310-6009 10-5310-6180 | TESTING/DISABILITY SERVICES | ADMINISTRATIVE SALARIES FED CWSP SAU CWSP ALLOCATED FRINGES SUPPLIES & SERVICES GENERAL TESTING FEES TRAVEL | 80,618 4,000 4,000 26,805 8,100 1,500 560 |
| | | | 125,583 |
| 10-5311-5020 10-5311-5130 10-5311-5900 10-5311-6000 10-5311-6180 | COUNSELING SERVICES | ADMINISTRATIVE SALARIES FED CWSP ALLOCATED FRINGES SUPPLIES & SERVICES TRAVEL | 213,855 3,000 71,107 4,313 800 293,075 |
| 10-5312-5140 10-5312-6000 | ADA | SAU CWSP SUPPLIES & SERVICES | 4,000 642 |
| | | | 4,642 |
| 10-5315-5130 10-5315-6000 10-5315-6180 | ADAPT | FED CWSP SUPPLIES & SERVICES TRAVEL | 1,070 1,525 236 |
| 40 5047 5400 | TEAM OTHERY | EED OWOD | 2,831 |
| 10-5317-5130 | TEAM STUDY | FED CWSP | 11,360 |
| 10-5318-5020 10-5318-5030 10-5318-5130 10-5318-5140 10-5318-5900 10-5318-6000 10-5318-6180 | EARLY INTERVENTION SERVICES | ADMINISTRATIVE SALARIES EXTRA HELP SALARIES FED CWSP SAU CWSP ALLOCATED FRINGES SUPPLIES & SERVICES TRAVEL | 84,196 300 5,000 5,360 28,018 1,080 300 |
| | | | 124,254 |
| 10-5320-6000 | ASSESSMENT FEE (VPAA) | SUPPLIES & SERVICES | 20,000 |

| Account | Department | Account Title | Amount |
|--|-----------------------------|---|--|
| 10-5400-5020 10-5400-5030 10-5400-5130 10-5400-5140 10-5400-5900 | FINANCIAL AID | ADMINISTRATIVE SALARIES EXTRA HELP SALARIES FED CWSP SAU CWSP ALLOCATED FRINGES | 433,682 22,000 16,000 18,000 145,904 |
| 10-5400-6000 10-5400-6180 | | SUPPLIES & SERVICES TRAVEL | 11,251 1,162 647,999 |
| 10-5425-5020 10-5425-5140 | BUSINESS OFFICE | ADMINISTRATIVE SALARIES SAU CWSP | 243,995 4,630 |
| 10-5425-5900 10-5425-6000 10-5425-6180 | | ALLOCATED FRINGES SUPPLIES & SERVICES TRAVEL | 81,128 12,375 1,000 |
| 10-5425-6160 | | TRAVEL | 343,128 |
| 10-5450-5020 10-5450-5900 | STUDENT AID COMPLIANCE | ADMINISTRATIVE SALARIES ALLOCATED FRINGES | 6,000 1,995 |
| | | | 7,995 |
| 10-5500-5020 10-5500-5030 10-5500-5130 | ENROLLMENT SERVICES | ADMINISTRATIVE SALARIES EXTRA HELP SALARIES FED CWSP | 564,841 5,000 4,490 |
| 10-5500-5140 10-5500-5900 | | SAU CWSP ALLOCATED FRINGES | 14,000 188,197 |
| 10-5500-6000 10-5500-6060 10-5500-6180 | | SUPPLIES & SERVICES MNTCE/SERVICE CONTRACTS TRAVEL | 87,186 30,000 61,703 |
| 10-5500-8300 | | INTERFUND TRANSFERS | (11,000) |
| 40 5504 5000 | LININ/EDOLTY OUTDEACH TEVAO | ADMINISTRATIVE OALABIEO | 944,417 |
| 10-5504-5020 10-5504-5900 10-5504-6000 | UNIVERSITY OUTREACH-TEXAS | ADMINISTRATIVE SALARIES ALLOCATED FRINGES SUPPLIES & SERVICES | 123,000 40,898 15,275 |
| 10-5504-6180 | | TRAVEL | 17,000 |
| | | | 196,173 |
| 10-5505-5020 10-5505-5030 | OFFICE OF INTERNATIONAL STU | ADMINISTRATIVE SALARIES EXTRA HELP SALARIES | 200,222 3,500 |
| 10-5505-5130 10-5505-5900 | | FED CWSP ALLOCATED FRINGES | 7,630 66,845 |
| 10-5505-6000 10-5505-6060 | | SUPPLIES & SERVICES MNTCE/SERVICE CONTRACTS | 5,842 20,400 |
| 10-5505-6180 | | TRAVEL | 3,686 |
| | | | 308,125 |
| 10-5507-6180 | INTL STUDENT RECRUITING | TRAVEL | 2,000 |

| Account | Department | Account Title | Amount |
|--|-------------------------------|--|---|
| 10-5510-6000 | CATALOGS & SCHEDULES | SUPPLIES & SERVICES | 2,000 |
| 10-5515-6000 | PUBLICATIONS | SUPPLIES & SERVICES | 41,462 |
| 10-5516-6000 | MARKETING | SUPPLIES & SERVICES | 240,000 |
| 10-5550-5020 10-5550-5140 10-5550-5900 10-5550-6000 10-5550-6180 | ENROLLMENT RELATIONS | ADMINISTRATIVE SALARIES SAU CWSP ALLOCATED FRINGES SUPPLIES & SERVICES TRAVEL | 47,713 6,830 15,865 95,000 2,813 |
| 10-5560-5030 10-5560-5130 10-5560-5140 10-5560-5900 10-5560-6000 | FRESHMEN ORIENTATION (BAM) | EXTRA HELP SALARIES FED CWSP SAU CWSP ALLOCATED FRINGES SUPPLIES & SERVICES | 6,000 1,100 3,000 465 27,000 |
| 10-5575-6000 | UNIVERSITY OUTREACH/MARKETING | SUPPLIES & SERVICES | 13,000 |
| 10-5600-5020 10-5600-5130 10-5600-5140 10-5600-5900 10-5600-6000 10-5600-6180 | REGISTRAR | ADMINISTRATIVE SALARIES FED CWSP SAU CWSP ALLOCATED FRINGES SUPPLIES & SERVICES TRAVEL | 227,109 7,250 7,250 75,514 9,000 500 |
| | | | 326,623 |
| 10-5601-6000 10-5601-6180 | REGISTRAR-VETERAN'S ADMIN | SUPPLIES & SERVICES TRAVEL | 400 61 |
| | | | 461 |
| 10-5610-6000 10-5610-6060 | STUDENT DATA IMAGING | SUPPLIES & SERVICES MNTCE/SERVICE CONTRACTS | 10,931 45,000 |
| | | | 55,931 |
| 10-5611-6000 | STUDENT MESSAGING SERVICE | SUPPLIES & SERVICES | 7,000 |
| TOTAL FOR ST | TUDENT SERVICES | | 5,500,246 |
| 10-6001-5020 10-6001-5900 | AGENCY TRANSFERS | ADMINISTRATIVE SALARIES ALLOCATED FRINGES | 24,828 8,255 |
| | | | 33,083 |

| Account | Department | Account Title | Amount |
|------------------------------|--------------------------|--|----------------|
| 10-6100-6000 10-6100-6180 | BOARD OF TRUSTEES | SUPPLIES & SERVICES TRAVEL | 1,000 1,000 |
| | | | 2,000 |
| 10-6110-5020 | PRESIDENT | ADMINISTRATIVE SALARIES | 348,063 |
| 10-6110-5130 | | FED CWSP | 28,160 |
| 10-6110-5900 | | ALLOCATED FRINGES | 115,731 |
| 10-6110-6000 | | SUPPLIES & SERVICES | 9,500 |
| 10-6110-6180 | | TRAVEL | 1,000 |
| | | | 502,454 |
| 10-6114-6180 | PRESIDENT EMERITUS | TRAVEL | 2,000 |
| 10-6116-5020 | EXTERNAL RELATIONS | ADMINISTRATIVE SALARIES | 102,500 |
| 10-6116-5900 | | ALLOCATED FRINGES | 34,081 |
| 10-6116-6000 | | SUPPLIES & SERVICES | 26,000 |
| 10-6116-6180 | | TRAVEL | 1,000 |
| | | | 163,581 |
| 10-6120-5020 | VP ACADEMIC AFFAIRS | ADMINISTRATIVE SALARIES | 220,034 |
| 10-6120-5130 | | FED CWSP | 8,380 |
| 10-6120-5900 | | ALLOCATED FRINGES SUPPLIES & SERVICES TRAVEL | 73,161 |
| 10-6120-6000 | | | 5,375 |
| 10-6120-6180 | | | 5,943 |
| | | | 312,893 |
| 10-6121-6000 | VPAA-CONTINGENCY | SUPPLIES & SERVICES | 3,785 |
| 10-6121-6180 | VITAVOGNIMOLINOT | TRAVEL | 4,500 |
| | | | 8,285 |
| 10-6130-5020 | VP ADMIN/LEGAL COUNSEL | ADMINISTRATIVE SALARIES | 146,053 |
| 10-6130-5900 | | ALLOCATED FRINGES | 48,563 |
| 10-6130-6000 | | SUPPLIES & SERVICES | 5,000 |
| 10-6130-6180 | | TRAVEL | 1,000 |
| | | | 200,616 |
| 10-6131-6000 | VP ADMIN (CONTINGENCY) | SUPPLIES & SERVICES | 5,000 |
| 10-6135-5020 | VP FINANCE | ADMINISTRATIVE SALARIES | 146,311 |
| 10-6135-5900 | | ALLOCATED FRINGES | 48,648 |
| 10-6135-6000 | | SUPPLIES & SERVICES | 5,000 |
| 10-6135-6180 | | TRAVEL | 1,000 |
| | | | 200,959 |
| 10-6136-6000 | VP FINANCE (CONTINGENCY) | SUPPLIES & SERVICES | 5,000 |

| Account | Department | Account Title | Amount |
|--|-------------------------------|--|---|
| 10-6140-5020 10-6140-5030 10-6140-5900 10-6140-6000 10-6140-6180 | VP STUDENT AFFAIRS | ADMINISTRATIVE SALARIES EXTRA HELP SALARIES ALLOCATED FRINGES SUPPLIES & SERVICES TRAVEL | 246,004 1,000 81,874 20,000 1,917 |
| | | | 350,795 |
| 10-6141-6000 | VP STUD AFFAIRS (CONTINGENCY) | SUPPLIES & SERVICES | 15,000 |
| 10-6160-5020 10-6160-5900 10-6160-6000 10-6160-6180 | INSTITUTIONAL RESEARCH | ADMINISTRATIVE SALARIES ALLOCATED FRINGES SUPPLIES & SERVICES TRAVEL | 70,701 23,508 2,000 1,000 |
| | | | 97,209 |
| 10-6175-6000 | INSTITUTIONAL MEMBERSHIP | SUPPLIES & SERVICES | 40,000 |
| 10-6180-5030 10-6180-5130 10-6180-5140 10-6180-5900 10-6180-6000 | OVERSTREET | EXTRA HELP SALARIES FED CWSP SAU CWSP ALLOCATED FRINGES SUPPLIES & SERVICES | 1,000 6,000 9,500 78 1,855 |
| 10-6190-6000 | LEGAL/COLLECTIONS | SUPPLIES & SERVICES | 55,000 |
| 10-6195-6000 | OFFICIAL FUNCTIONS | SUPPLIES & SERVICES | 11,000 |
| 10-6198-6000 | STAFF SENATE | SUPPLIES & SERVICES | 297 |
| 10-6200-5020 10-6200-5900 10-6200-6004 10-6200-6180 | OFFICE OF ACCOUNTING | ADMINISTRATIVE SALARIES ALLOCATED FRINGES ACCOUNTING/PROFESSIONAL FEES TRAVEL | 259,004 86,119 15,000 2,200 |
| | | | 362,323 |
| 10-6205-6000 | BAD DEBTS | SUPPLIES & SERVICES | 225,000 |
| 10-6230-6000 | VISA/MASTERCARD | SUPPLIES & SERVICES | 250,000 |
| 10-6300-5020 10-6300-5030 10-6300-5130 10-6300-5140 10-6300-5900 10-6300-6000 10-6300-6180 | HUMAN RESOURCES | ADMINISTRATIVE SALARIES EXTRA HELP SALARIES FED CWSP SAU CWSP ALLOCATED FRINGES SUPPLIES & SERVICES TRAVEL | 125,442 10,000 8,000 4,530 42,484 4,941 800 |

| Account | Department | Account Title | Amount |
|--|------------------------------|--|--|
| 10-6305-5020 10-6305-5130 10-6305-5900 10-6305-6000 10-6305-6180 | OFFICE OF PURCHASING/PAYROLL | ADMINISTRATIVE SALARIES FED CWSP ALLOCATED FRINGES SUPPLIES & SERVICES TRAVEL | 163,253 8,200 54,282 13,200 1,200 |
| | | | 240,135 |
| 10-6310-6000 10-6310-6060 | TELEPHONE | SUPPLIES & SERVICES MNTCE/SERVICE CONTRACTS | 2,700 45,000 |
| | | | 47,700 |
| 10-6312-5020 10-6312-5140 10-6312-5900 10-6312-6000 | TELEPHONE - ENROLLMENT | ADMINISTRATIVE SALARIES SAU CWSP ALLOCATED FRINGES SUPPLIES & SERVICES | 24,801 1,500 8,246 1,500 |
| | | | 36,047 |
| 10-6320-5020 10-6320-5130 10-6320-5900 10-6320-6000 10-6320-6460 | MOTOR POOL | ADMINISTRATIVE SALARIES FED CWSP ALLOCATED FRINGES SUPPLIES & SERVICES INSURANCE | 41,151 2,827 13,683 19,500 63,000 |
| | | | 140,161 |
| 10-6321-6000 | MOTOR POOL-COST ALLOCATION | SUPPLIES & SERVICES | (40,000) |
| 10-6330-5020 10-6330-5030 10-6330-5140 10-6330-5900 10-6330-6000 10-6330-6005 10-6330-6180 | UNIVERSITY POLICE | ADMINISTRATIVE SALARIES EXTRA HELP SALARIES SAU CWSP ALLOCATED FRINGES SUPPLIES & SERVICES OTHER SUPPLIES TRAVEL | 453,232 6,000 10,900 151,165 21,623 15,000 7,954 |
| 10-6331-5020 10-6331-5900 10-6331-8300 | POLICE - PUBLIC SAFETY FEE | ADMINISTRATIVE SALARIES ALLOCATED FRINGES INTERFUND TRANSFERS | 41,000 13,633 (164,700) |
| | | | (110,067) |
| 10-6340-6460 | GENERAL INSURANCE | INSURANCE | 94,000 |
| 10-6345-6000 10-6345-6180 | STAFF RECRUITMENT | SUPPLIES & SERVICES TRAVEL | 9,000 1,327 |
| | | | 10,327 |
| 10-6350-6000 | STAFF DEVELOPMENT | SUPPLIES & SERVICES | 18,000 |

| Account | Department | Account Title | Amount |
|--|--------------------------------|---|--|
| 10-6400-5020 10-6400-5900 10-6400-6000 10-6400-6060 | ADMINISTRATIVE TECHNOLOGY | ADMINISTRATIVE SALARIES ALLOCATED FRINGES SUPPLIES & SERVICES MNTCE/SERVICE CONTRACTS | 103,585 34,442 7,944 160,000 |
| | | | 305,971 |
| 10-6410-5020 10-6410-5130 10-6410-5900 10-6410-6000 10-6410-6008 10-6410-6180 | ALUMNI | ADMINISTRATIVE SALARIES FED CWSP ALLOCATED FRINGES SUPPLIES & SERVICES BUILDING/GROUNDS EXPENSES TRAVEL | 194,494 7,640 64,669 30,000 4,000 2,205 |
| | | | 303,008 |
| 10-6411-6000 | ALUMNI/DEVELOPMENT PUBLICATION | SUPPLIES & SERVICES | 66,190 |
| 10-6420-5020 10-6420-5130 10-6420-5900 | SAU FOUNDATION | ADMINISTRATIVE SALARIES FED CWSP ALLOCATED FRINGES | 174,523 3,970 58,029 |
| | | | 236,522 |
| 10-6421-5020 10-6421-5030 10-6421-5130 10-6421-5900 10-6421-6000 10-6421-6180 | DEVELOPMENT | ADMINISTRATIVE SALARIES EXTRA HELP SALARIES FED CWSP ALLOCATED FRINGES SUPPLIES & SERVICES TRAVEL | 431,317 2,500 4,100 143,607 37,895 28,250 |
| | | | 647,669 |
| 10-6430-5130 10-6430-6000 | MEDIA RELATIONS | FED CWSP SUPPLIES & SERVICES | 3,000 9,423 |
| | | | 12,423 |
| 10-6439-5020 10-6439-5900 10-6439-6000 10-6439-6180 | COMMUNICATIONS (WEB) | ADMINISTRATIVE SALARIES ALLOCATED FRINGES SUPPLIES & SERVICES TRAVEL | 75,714 25,175 12,000 3,000 |
| | | | 115,889 |
| 10-6440-5020 10-6440-5030 10-6440-5900 10-6440-6000 10-6440-6180 | COMMUNICATIONS CENTER | ADMINISTRATIVE SALARIES EXTRA HELP SALARIES ALLOCATED FRINGES SUPPLIES & SERVICES TRAVEL | 393,520 10,640 132,773 4,000 3,000 |

| Account | Department | Account Title | Amount |
|--|------------------------------|--|---|
| 10-6442-5130 10-6442-5140 10-6442-6000 | COPY CENTER | FED CWSP SAU CWSP SUPPLIES & SERVICES | 5,000 5,000 61,463 |
| | | | 71,463 |
| 10-6443-6000 | COPY CENTER-COST ALLOCATION | SUPPLIES & SERVICES | (300,000) |
| 10-6444-6000 | UNIVERSITY STORE | SUPPLIES & SERVICES | 2,053 |
| 10-6445-6000 10-6445-6180 | PHOTO/VIDEO | SUPPLIES & SERVICES TRAVEL | 1,714 400 |
| | | | 2,114 |
| 10-6446-6000 | SATELLITE COPIERS | SUPPLIES & SERVICES | 28,800 |
| 10-6450-5030 10-6450-5900 10-6450-6000 10-6450-8300 | COMMENCEMENT | EXTRA HELP SALARIES ALLOCATED FRINGES SUPPLIES & SERVICES INTERFUND TRANSFERS | 500 39 85,000 5,000 |
| | | | 90,539 |
| TOTAL FOR IN | ISTITUTIONAL SUPPORT | | 6,285,876 |
| 10-7100-5020 10-7100-5030 10-7100-5130 10-7100-5140 10-7100-5900 10-7100-6000 10-7100-6180 | PLANT ADMINISTRATION | ADMINISTRATIVE SALARIES EXTRA HELP SALARIES FED CWSP SAU CWSP ALLOCATED FRINGES SUPPLIES & SERVICES TRAVEL | 423,428 17,800 9,044 4,769 142,169 14,550 1,236 |
| | | | 612,996 |
| 10-7102-6000 | ALLOCATED TO ATHLETICS | SUPPLIES & SERVICES | (147,500) |
| 10-7105-6460 | PROPERTY INSURANCE AND TAXES | INSURANCE | 460,000 |
| 10-7106-6460 | ALLOCATED INSURANCE | INSURANCE | (272,557) |
| 10-7200-5020 10-7200-5030 10-7200-5900 10-7200-6000 | BUILDING MAINT. | ADMINISTRATIVE SALARIES EXTRA HELP SALARIES ALLOCATED FRINGES SUPPLIES & SERVICES | 47,891 55,000 20,186 133,366 |
| | | | 256,443 |
| 10-7201-6060 | BLDG MNTCE-SERVICE CONTRACTS | MNTCE/SERVICE CONTRACTS | 185,000 |

| Account | Department | Account Title | Amount |
|--|--------------------------------|---|---|
| 10-7202-6000 10-7202-6008 10-7202-6452 10-7202-6453 10-7202-6456 | BUILDING MAINT-PRESIDENT/EVENT | SUPPLIES & SERVICES BUILDING/GROUNDS EXPENSES GAS WATER CABLE | 1,000 1,000 1,250 2,400 1,400 |
| 10-7202-8200 | | M & O TRANSFER | 10,573 17,623 |
| 10-7205-8200 | CAP IMPROVE/RESERVES | M & O TRANSFER | 82,945 |
| 10-7210-5020 10-7210-5130 10-7210-5140 10-7210-5900 10-7210-6000 | CARPENTRY SHOP | ADMINISTRATIVE SALARIES FED CWSP SAU CWSP ALLOCATED FRINGES SUPPLIES & SERVICES | 154,112 5,017 1,175 51,242 29,566 |
| | | | 241,112 |
| 10-7215-5020 10-7215-5130 10-7215-5140 10-7215-5900 10-7215-6000 | ELECTRICAL SHOP | ADMINISTRATIVE SALARIES FED CWSP SAU CWSP ALLOCATED FRINGES SUPPLIES & SERVICES | 91,375 1,000 1,000 30,382 39,955 |
| 10-7220-5020 10-7220-5900 10-7220-6000 10-7220-6060 | HVAC SHOP | ADMINISTRATIVE SALARIES ALLOCATED FRINGES SUPPLIES & SERVICES MNTCE/SERVICE CONTRACTS | 127,938 42,539 76,734 164,800 |
| | | | 412,011 |
| 10-7225-5020 10-7225-5130 10-7225-5140 10-7225-5900 10-7225-6000 | PAINT SHOP | ADMINISTRATIVE SALARIES FED CWSP SAU CWSP ALLOCATED FRINGES SUPPLIES & SERVICES | 33,280 3,830 1,520 11,066 14,853 |
| 10-7230-5020 10-7230-5130 10-7230-5900 | PLUMBING SHOP | ADMINISTRATIVE SALARIES FED CWSP ALLOCATED FRINGES | 70,405 2,318 23,410 |
| 10-7230-6000 | | SUPPLIES & SERVICES | 22,160 118,293 |

| Account | Department | Account Title | Amount |
|--|------------------------------------|---|--|
| 10-7300-5020 10-7300-5900 10-7300-6000 10-7300-6060 | CUSTODIAL | ADMINISTRATIVE SALARIES ALLOCATED FRINGES SUPPLIES & SERVICES MNTCE/SERVICE CONTRACTS | 57,553 19,136 18,269 1,725,000 |
| | | | 1,819,958 |
| 10-7400-6000 10-7400-6451 10-7400-6452 10-7400-6453 10-7400-6454 10-7400-6455 | UTILITIES | SUPPLIES & SERVICES ELECTRIC GAS WATER SOLID WASTE WASTEWATER | 21,969 1,544,038 585,000 195,000 70,000 205,000 |
| 10.7100.0450 | ALL COATED LITH ITIES | ALLOCATED LITHETIES | 2,621,007 |
| 10-7402-6450 10-7500-5020 10-7500-5130 10-7500-5140 10-7500-5900 10-7500-6000 10-7500-6005 | ALLOCATED UTILITIES GROUNDS MAINT. | ALLOCATED UTILITIES ADMINISTRATIVE SALARIES FED CWSP SAU CWSP ALLOCATED FRINGES SUPPLIES & SERVICES OTHER SUPPLIES | (1,404,908) 271,390 7,256 4,740 90,237 19,594 10,000 |
| 10-7501-5130 10-7501-5140 | LITTER CONTROL | FED CWSP SAU CWSP | 2,405 2,405 |
| | | | 4,810 |
| 10-7503-6000 | PEST CONTROL | SUPPLIES & SERVICES | 20,833 |
| 10-7504-6000 | LANDSCAPING | SUPPLIES & SERVICES | 6,000 |
| 10-7505-6000 | SAFETY/SPECIAL PROJECTS | SUPPLIES & SERVICES | 75,944 |
| 10-7600-6000 | CAMPUS BEAUTIFICATION | SUPPLIES & SERVICES | 5,000 |
| TOTAL FOR M | AINTENANCE & OPERATION | | 5,746,488 |
| 10-8000-6800 | ACADEMIC SCHOLARSHIP | SCHOLARSHIPS & WAIVERS | 8,660,010 |
| 10-8001-6800 | ACADEMIC SCHOLARSHIPS II | SCHOLARSHIPS & WAIVERS | 70,000 |
| 10-8100-6800 | MUSIC SCHOLARSHIPS | SCHOLARSHIPS & WAIVERS | 114,100 |
| 10-8102-6800 | BAND SCHOLARSHIPS | SCHOLARSHIPS & WAIVERS | 725,000 |
| 10-8110-6800 | THEATRE SCHOLARSHIPS | SCHOLARSHIPS & WAIVERS | 55,000 |

| Account | Department | Account Title | Amount |
|--|--------------------------------|--|--|
| 10-8120-6800 | ART SCHOLARSHIPS | SCHOLARSHIPS & WAIVERS | 7,500 |
| 10-8130-6800 | AGRICULTURE SCHOLARSHIPS | SCHOLARSHIPS & WAIVERS | 95,000 |
| 10-8200-6800 | OVER 60 WAIVERS | SCHOLARSHIPS & WAIVERS | 117,000 |
| 10-8209-6800 | LA PARISH WAIVER | SCHOLARSHIPS & WAIVERS | 770,000 |
| 10-8210-6800 | OUT-OF-STATE WAIVERS | SCHOLARSHIPS & WAIVERS | 1,940,000 |
| 10-8212-6800 | MILITARY WAIVERS | SCHOLARSHIPS & WAIVERS | 2,500 |
| 10-8213-6800 | FACULTY/STAFF WELLNESS WAIVER | SCHOLARSHIPS & WAIVERS | 7,000 |
| 10-8218-6800 | BOWIE COUNTY WAIVER | SCHOLARSHIPS & WAIVERS | 945,000 |
| 10-8220-6800 | ALUMNI WAIVER | SCHOLARSHIPS & WAIVERS | 30,000 |
| 10-8300-6800 | STUDENT LEADERSHIP SCHOLARSHIP | SCHOLARSHIPS & WAIVERS | 122,700 |
| 10-8320-6800 | COMMUNITY COLLEGE SCHOLARSHIP | SCHOLARSHIPS & WAIVERS | 425,000 |
| 10-8321-6800 | TRANSFER SCHOLARSHIPS | SCHOLARSHIPS & WAIVERS | 125,000 |
| 10-8330-6800 | NON-TRADITIONAL SCHOLARSHIPS | SCHOLARSHIPS & WAIVERS | 80,000 |
| 10-8335-6800 | DEPARTMENTAL SCHOLARSHIPS | SCHOLARSHIPS & WAIVERS | 105,000 |
| 10-8345-6800 | RECRUITMENT/RETENTION SCHOL | SCHOLARSHIPS & WAIVERS | 200,000 |
| TOTAL FOR SO | CHOLARSHIPS & WAIVERS | | 14,595,810 |
| 10-9917-6610 10-9917-6620 10-9917-6630 | 2016B BOND ISSUE | PRINCIPAL ON DEBT RETIREMENT INTEREST ON DEBT RETIREMENT PAYING AGENT FEE ON DEBT RET. | 250,000 173,432 2,530 425,962 |
| 10-9919-6610 10-9919-6620 10-9919-6630 | 2018A BOND ISSUE | PRINCIPAL ON DEBT RETIREMENT INTEREST ON DEBT RETIREMENT PAYING AGENT FEE ON DEBT RET. | 405,000 593,494 4,210 1,002,704 |
| 10-9920-6610 10-9920-6620 10-9920-6630 | 2019A BOND ISSUE | PRINCIPAL ON DEBT RETIREMENT INTEREST ON DEBT RETIREMENT PAYING AGENT FEE ON DEBT RET. | 255,000 156,300 2,430 413,730 |

| Account | Department | Account Title | Amount |
|------------------------------|-----------------------------|-------------------------------------|-------------------|
| 10-9921-6610 | 2020 BOND ISSUE | PRINCIPAL ON DEBT RETIREMENT | 325,000 |
| 10-9921-6620 | | INTEREST ON DEBT RETIREMENT | 174,907 |
| 10-9921-6630 | | PAYING AGENT FEE ON DEBT RET. | 2,940 |
| | | | 502,847 |
| 10-9995-6004 | DEBT SERVICE | ACCOUNTING/PROFESSIONAL FEES | 7,500 |
| TOTAL FOR DE | EBT SERVICE | | 2,352,743 |
| TOTAL FOR CU | JRRENT E & G | | 62,773,685 |
| 20-1010-5020 | ATHLETIC ADMINISTRATION | ADMINISTRATIVE SALARIES | 369,324 |
| 20-1010-5025 | / THE TIE / ISMINISTRUCTION | GRADUATE ASSISTANTS | 133,200 |
| 20-1010-5130 | | FED CWSP | 76,908 |
| 20-1010-5900 | | ALLOCATED FRINGES | 122,800 |
| 20-1010-6000 | | SUPPLIES & SERVICES | 9,415 |
| 20-1010-6180 | | TRAVEL | 107,000 |
| 20-1010-6460 | | INSURANCE | 102,000 |
| 20-1010-8300 | | INTERFUND TRANSFERS | (1,662,441) |
| | | | (741,794) |
| 20-1011-5020 | SPORTS INFORMATION | ADMINISTRATIVE SALARIES | 87,125 |
| 20-1011-5900 | | ALLOCATED FRINGES | 28,969 |
| 20-1011-6000 | | SUPPLIES & SERVICES | 4,218 |
| 20-1011-6180 | | TRAVEL | 2,000 |
| | | | 122,312 |
| 20-1012-5020 | FOOTBALL | ADMINISTRATIVE SALARIES | 308,725 |
| 20-1012-5900 | | ALLOCATED FRINGES | 102,651 |
| 20-1012-6000 | | SUPPLIES & SERVICES | 67,325 |
| 20-1012-6014 | | OFFICIALS | 14,000 |
| 20-1012-6180 20-1012-6800 | | TRAVEL SCHOLARSHIPS & WAIVERS | 80,000 525,000 |
| 20 1012 0000 | | CONCENTION CAWAIVERC | 1,097,701 |
| 00 4040 5000 | MENIO DA OVETDALI | ADMINIOTRATIVE CALABIEC | 00.400 |
| 20-1013-5020 | MEN'S BASKETBALL | ADMINISTRATIVE SALARIES FED CWSP | 86,100 |
| 20-1013-5130 20-1013-5900 | | ALLOCATED FRINGES | 4,810 28,628 |
| 20-1013-5900 | | SUPPLIES & SERVICES | 26,626 9,450 |
| 20-1013-6014 | | OFFICIALS | 13,000 |
| 20-1013-6180 | | TRAVEL | 60,000 |
| 20-1013-6800 | | SCHOLARSHIPS & WAIVERS | 190,000 |
| | | | 391,988 |

| Account | Department | Account Title | Amount |
|--|--------------------------|--|--------------------------------------|
| 20-1014-5020 20-1014-5900 20-1014-6000 20-1014-6014 | BASEBALL | ADMINISTRATIVE SALARIES ALLOCATED FRINGES SUPPLIES & SERVICES OFFICIALS | 97,694 32,483 24,500 15,000 |
| 20-1014-6180 20-1014-6800 | | TRAVEL SCHOLARSHIPS & WAIVERS | 70,000 145,000 |
| | | | 384,677 |
| 20-1016-5020 20-1016-5900 | WOMEN'S BASKETBALL | ADMINISTRATIVE SALARIES ALLOCATED FRINGES | 58,870 19,574 |
| 20-1016-5900 | | SUPPLIES & SERVICES | 9,450 |
| 20-1016-6014 | | OFFICIALS | 13,000 |
| 20-1016-6180 | | TRAVEL | 60,000 |
| 20-1016-6800 | | SCHOLARSHIPS & WAIVERS | 190,000 |
| | | | 350,894 |
| 20-1017-5020 | VOLLEYBALL | ADMINISTRATIVE SALARIES | 92,084 |
| 20-1017-5900 | | ALLOCATED FRINGES | 30,618 |
| 20-1017-6000 | | SUPPLIES & SERVICES | 10,000 |
| 20-1017-6014 | | OFFICIALS | 5,000 |
| 20-1017-6180 | | TRAVEL | 25,000 |
| 20-1017-6800 | | SCHOLARSHIPS & WAIVERS | 117,000 |
| | | | 279,702 |
| 20-1018-5020 | MEN'S TENNIS | ADMINISTRATIVE SALARIES | 46,387 |
| 20-1018-5900 | | ALLOCATED FRINGES | 15,424 |
| 20-1018-6000 | | SUPPLIES & SERVICES | 8,500 |
| 20-1018-6180 | | TRAVEL | 17,500 |
| 20-1018-6800 | | SCHOLARSHIPS & WAIVERS | 75,000 |
| | | | 162,811 |
| 20-1019-5020 | MEN'S GOLF | ADMINISTRATIVE SALARIES | 41,565 |
| 20-1019-5900 | | ALLOCATED FRINGES | 13,820 |
| 20-1019-6000 | | SUPPLIES & SERVICES | 6,650 |
| 20-1019-6180 | | TRAVEL | 25,000 |
| 20-1019-6800 | | SCHOLARSHIPS & WAIVERS | 44,000 |
| | | | 131,035 |
| 20-1020-5020 | ATHLETIC TRAINER | ADMINISTRATIVE SALARIES | 151,375 |
| 20-1020-5900 | | ALLOCATED FRINGES | 50,332 |
| 20-1020-6000 | | SUPPLIES & SERVICES | 21,000 |
| 20-1020-6180 | | TRAVEL | 8,000 |
| | | | 230,707 |
| 20-1021-6000 | ATHLETIC TRAINER-MEDICAL | SUPPLIES & SERVICES | 14,805 |

| Account | Department | Account Title | Amount |
|--|-----------------------------|---|--|
| 20-1022-5020 20-1022-5900 20-1022-6000 20-1022-6180 20-1022-6460 20-1022-6800 | RODEO | ADMINISTRATIVE SALARIES ALLOCATED FRINGES SUPPLIES & SERVICES TRAVEL INSURANCE SCHOLARSHIPS & WAIVERS | 35,285 11,732 12,125 50,000 1,200 90,000 |
| | | | 200,342 |
| 20-1023-5020 20-1023-5900 20-1023-6000 20-1023-6180 20-1023-6800 | MEN'S CROSS COUNTRY/TRACK | ADMINISTRATIVE SALARIES ALLOCATED FRINGES SUPPLIES & SERVICES TRAVEL SCHOLARSHIPS & WAIVERS | 68,253 22,694 15,635 58,500 125,000 |
| | | | 290,082 |
| 20-1025-6000 | CONCESSIONS | SUPPLIES & SERVICES | 25,000 |
| 20-1027-5020 20-1027-5900 20-1027-6000 20-1027-6014 20-1027-6180 20-1027-6800 | SOFTBALL | ADMINISTRATIVE SALARIES ALLOCATED FRINGES SUPPLIES & SERVICES OFFICIALS TRAVEL SCHOLARSHIPS & WAIVERS | 101,996 33,914 24,500 12,000 70,000 145,000 |
| | | | 387,410 |
| 20-1029-5020 20-1029-5900 20-1029-6000 20-1029-6014 20-1029-6180 20-1029-6800 | WOMEN'S CROSS COUNTRY/TRACK | ADMINISTRATIVE SALARIES ALLOCATED FRINGES SUPPLIES & SERVICES OFFICIALS TRAVEL SCHOLARSHIPS & WAIVERS | 68,253 22,694 20,585 6,000 68,500 150,000 |
| | | | 336,032 |
| 20-1032-5020 20-1032-5900 20-1032-6000 20-1032-6180 20-1032-6800 | WOMEN'S GOLF | ADMINISTRATIVE SALARIES ALLOCATED FRINGES SUPPLIES & SERVICES TRAVEL SCHOLARSHIPS & WAIVERS | 41,565 13,820 7,000 25,000 44,000 |
| 20-1034-6005 | POST SEASON PLAY | OTHER SUPPLIES | 30,000 |
| 20-1034-6180 | | TRAVEL | 30,000 |
| | | | 60,000 |

| Account | Department | Account Title | Amount |
|--|-----------------------------|---|---|
| 20-1035-5020 20-1035-5900 20-1035-6000 20-1035-6180 20-1035-6800 | WOMEN'S TENNIS | ADMINISTRATIVE SALARIES ALLOCATED FRINGES SUPPLIES & SERVICES TRAVEL SCHOLARSHIPS & WAIVERS | 46,387 15,424 8,500 17,500 75,000 |
| | | | 162,811 |
| 20-1050-6000 | ATHLETIC ALLOCATION | SUPPLIES & SERVICES | 147,500 |
| TOTAL FOR IN | NTERCOLLEGIATE ATHLETICS | | 4,165,400 |
| 20-2000-5020 20-2000-5025 20-2000-5030 20-2000-5130 20-2000-5900 20-2000-6000 20-2000-6005 20-2000-6180 20-2000-6800 20-2000-7000 | STUDENT HOUSING | ADMINISTRATIVE SALARIES GRADUATE ASSISTANTS EXTRA HELP SALARIES FED CWSP ALLOCATED FRINGES SUPPLIES & SERVICES OTHER SUPPLIES TRAVEL SCHOLARSHIPS & WAIVERS EQUIPMENT PURCHASES | 406,074 29,280 85,000 13,890 141,181 9,842 156,640 4,752 250,000 200,000 |
| | | | 1,296,659 |
| 20-2001-6000 20-2001-6451 20-2001-6453 20-2001-6900 20-2001-8200 | UNIVERSITY COURT | SUPPLIES & SERVICES ELECTRIC WATER UTIL & INS ALLOCATION M & O TRANSFER | 4,365 23,500 10,000 40,805 17,340 |
| 20-2002-5130 20-2002-6000 20-2002-6451 20-2002-6453 20-2002-6456 20-2002-6900 20-2002-8200 | MULERIDER POINTE APARTMENTS | FED CWSP SUPPLIES & SERVICES ELECTRIC WATER CABLE UTIL & INS ALLOCATION M & O TRANSFER | 96,010 3,260 6,000 40,000 14,000 13,000 63,431 26,955 |
| | | | 166,646 |
| 20-2009-5130 20-2009-6000 20-2009-6900 20-2009-8200 | MALLORY HALL | FED CWSP SUPPLIES & SERVICES UTIL & INS ALLOCATION M & O TRANSFER | 17,975 9,000 37,187 43,750 |
| | | | 107,912 |

| Account | Department | Account Title | Amount |
|--|-------------------------|--|---------------------------|
| 20-2010-5130 20-2010-6000 20-2010-6900 | HONORS HALL-NORTH | FED CWSP SUPPLIES & SERVICES UTIL & INS ALLOCATION | 17,975 1,610 85,433 |
| | | | 105,018 |
| 20-2011-5130 | GREENE HALL | FED CWSP | 17,975 |
| 20-2011-6000 20-2011-6900 | | SUPPLIES & SERVICES UTIL & INS ALLOCATION | 2,144 109,804 |
| | | | 129,923 |
| 20-2012-5130 | TALBOT HALL | FED CWSP | 17,975 |
| 20-2012-6000 20-2012-6900 | | SUPPLIES & SERVICES UTIL & INS ALLOCATION | 2,144 109,804 |
| | | | 129,923 |
| 20-2013-5130 | TALLEY HALL | FED CWSP | 17,975 |
| 20-2013-6000 20-2013-6900 | | SUPPLIES & SERVICES UTIL & INS ALLOCATION | 2,144 109,804 |
| | | | 129,923 |
| 20-2014-5130 | HONORS HALL-SOUTH | FED CWSP | 17,975 |
| 20-2014-6000 20-2014-6900 | | SUPPLIES & SERVICES UTIL & INS ALLOCATION | 1,730 48,956 |
| | | | 68,661 |
| 20-2015-5130 | BUSSEY HALL | FED CWSP | 17,975 |
| 20-2015-6000 20-2015-6900 | | SUPPLIES & SERVICES UTIL & INS ALLOCATION | 2,144 128,156 |
| | | | 148,275 |
| 20-2016-5130 | HARROD HALL | FED CWSP | 17,975 |
| 20-2016-6000 20-2016-6900 | | SUPPLIES & SERVICES UTIL & INS ALLOCATION | 2,144 97,838 |
| | | | 117,957 |
| 20-2018-6000 | RESIDENCE HALL-D. ALLEN | SUPPLIES & SERVICES | 190,270 |
| 20-2019-5130 | FINCHER HALL | FED CWSP | 17,975 |
| 20-2019-6000 20-2019-6900 | | SUPPLIES & SERVICES UTIL & INS ALLOCATION | 2,144 82,739 |
| | | | 102,858 |

| Account | Department | Account Title | Amount |
|--|-----------------------|---|---|
| 20-2027-5130 20-2027-6000 20-2027-6900 | EICHENBERGER HALL | FED CWSP SUPPLIES & SERVICES UTIL & INS ALLOCATION | 17,975 2,250 50,971 |
| | | | 71,196 |
| 20-2028-5130 20-2028-6000 20-2028-6900 20-2028-8200 | BURNS HARSH HALL | FED CWSP SUPPLIES & SERVICES UTIL & INS ALLOCATION M & O TRANSFER | 17,975 2,250 63,431 30,470 |
| | | | 114,126 |
| 20-2030-5130 20-2030-6000 20-2030-6008 20-2030-6900 20-2030-8200 | UNIVERSITY VILLAGE | FED CWSP SUPPLIES & SERVICES BUILDING/GROUNDS EXPENSES UTIL & INS ALLOCATION M & O TRANSFER | 11,250 18,000 44,550 272,529 97,375 |
| TOTAL FOR ST | FUDENT HOUSING | | 3,419,061 |
| 20-3011-6000 20-3011-6900 | FACULTY HOUSING | SUPPLIES & SERVICES UTIL & INS ALLOCATION | 2,873 3,672 |
| TOTAL FOR FA | ACULTY HOUSING | | 6,545 |
| 20-4011-6000 20-4011-6900 | CAFETERIA | SUPPLIES & SERVICES UTIL & INS ALLOCATION | 25,000 37,737 |
| | | | 62,737 |
| 20-4012-6000 | FOOD SERVICE-CONTRACT | SUPPLIES & SERVICES | 4,514,191 |
| 20-4016-8300 | VENDING-COKE/PEPSI | INTERFUND TRANSFERS | 17,200 |
| 20-4310-8200 | RODEO ARENA | M & O TRANSFER | 8,000 |
| TOTAL FOR FO | DOD SERVICE | | 4,602,128 |
| 20-5021-5020 20-5021-5030 20-5021-5140 20-5021-5900 20-5021-6180 20-5021-6900 20-5021-8300 | REYNOLDS CENTER | ADMINISTRATIVE SALARIES EXTRA HELP SALARIES SAU CWSP ALLOCATED FRINGES TRAVEL UTIL & INS ALLOCATION INTERFUND TRANSFERS | 43,216 1,000 47,870 14,447 1,000 5,154 (43,216) |

| Account | Department | Account Title | Amount |
|--|------------------------------|---|--|
| 20-5030-5020 20-5030-5030 20-5030-5130 20-5030-5140 20-5030-5900 20-5030-6000 | STORY ARENA | ADMINISTRATIVE SALARIES EXTRA HELP SALARIES FED CWSP SAU CWSP ALLOCATED FRINGES SUPPLIES & SERVICES | 35,285 2,500 6,000 1,100 11,926 7,425 |
| | | | 64,236 |
| 20-5114-6000 20-5114-6451 20-5114-6452 20-5114-6453 | ESPORTS ARENA (ISA) | SUPPLIES & SERVICES ELECTRIC GAS WATER | 7,396 5,800 1,200 750 |
| | | | 15,146 |
| 20-5115-5130 20-5115-6000 | BRUCE CENTER ACTIVITY CENTER | FED CWSP SUPPLIES & SERVICES | 390 3,496 |
| | | | 3,886 |
| TOTAL FOR S | TUDENT ACTIVITIES | | 152,739 |
| 20-6011-6900 | BOOKSTORE | UTIL & INS ALLOCATION | 13,655 |
| TOTAL FOR BO | OOKSTORE | | 13,655 |
| 20-7011-5020 20-7011-5030 20-7011-5130 20-7011-5900 20-7011-6000 20-7011-6180 20-7011-6900 | POST OFFICE | ADMINISTRATIVE SALARIES EXTRA HELP SALARIES FED CWSP ALLOCATED FRINGES SUPPLIES & SERVICES TRAVEL UTIL & INS ALLOCATION | 86,613 2,500 8,500 28,993 100,833 500 3,947 |
| TOTAL FOR PO | OST OFFICE | | 231,886 |
| 20-8011-5020 20-8011-5030 20-8011-5130 20-8011-5900 20-8011-6000 20-8011-6180 20-8011-6900 TOTAL FOR IN | HEALTH SERVICES | ADMINISTRATIVE SALARIES EXTRA HELP SALARIES FED CWSP ALLOCATED FRINGES SUPPLIES & SERVICES TRAVEL UTIL & INS ALLOCATION | 247,455 12,000 5,480 83,209 14,438 932 6,130 |
| | | | |
| 20-9011-5020 20-9011-5130 | BRAY | ADMINISTRATIVE SALARIES FED CWSP | 2,000 5,000 |

| Account | Department | Account Title | Amount |
|--|---------------------------|--|-----------------------|
| 20-9011-5900 20-9011-6000 20-9011-6800 | | ALLOCATED FRINGES SUPPLIES & SERVICES SCHOLARSHIPS & WAIVERS | 665 4,333 2,000 |
| 20 00 11 0000 | | | 13,998 |
| 20-9012-5130 | MULERIDER YEARBOOK | FED CWSP | 2,210 |
| 20-9012-6000 | MULERIDER TEARBOOK | SUPPLIES & SERVICES | 2,500 |
| | | | 4,710 |
| 20-9013-5025 | STUDENT ACTIVITIES | GRADUATE ASSISTANTS | 26,640 |
| 20-9013-6000 20-9013-6001 | | SUPPLIES & SERVICES TRANSFERS TO AGENCIES | 50,000 488,350 |
| | | | 564,990 |
| 20-9014-6001 | ACTIVITY ENRICHMENT FEE | TRANSFERS TO AGENCIES | 101,660 |
| 20-9082-5020 | BAND CAMP | ADMINISTRATIVE SALARIES | 7,700 |
| 20-9082-5900 | | ALLOCATED FRINGES | 2,560 |
| | | | 10,260 |
| 20-9405-5020 | TRAP SHOOTING | ADMINISTRATIVE SALARIES | 56,059 |
| 20-9405-5130 20-9405-5900 | | FED CWSP ALLOCATED FRINGES | 3,570 18,640 |
| 20-9405-6000 | | SUPPLIES & SERVICES | 15,000 |
| 20-9405-6180 | | TRAVEL | 10,000 |
| | | | 103,269 |
| 20-9908-6610 | 2016 BOND ISSUE | PRINCIPAL ON DEBT RETIREMENT | 340,000 |
| 20-9908-6620 20-9908-6630 | | INTEREST ON DEBT RETIREMENT PAYING AGENT FEE ON DEBT RET. | 229,808 3,660 |
| 20-3300-0030 | | TATING AGENTTEE ON BEBT RET. | 573,468 |
| 00 0045 0040 | 2017 POND 12011 | | |
| 20-9915-6610 20-9915-6620 | 2017 BOND ISSUE | PRINCIPAL ON DEBT RETIREMENT INTEREST ON DEBT RETIREMENT | 190,000 271,338 |
| 20-9915-6630 | | PAYING AGENT FEE ON DEBT RET. | 2,840 |
| | | | 464,178 |
| 20-9916-6620 | 2018B BOND ISSUE | INTEREST ON DEBT RETIREMENT | 304,288 |
| 20-9916-6630 | | PAYING AGENT FEE ON DEBT RET. | 2,870 |
| | | | 307,158 |
| 20-9917-6610 20-9917-6620 | UNIVERSITY COURT LOAN | PRINCIPAL ON DEBT RETIREMENT INTEREST ON DEBT RETIREMENT | 43,026 6,800 |
| 20-9917-0020 | | HATEINED ON DEDT INFINERAL | |
| | | | 49,826 |
| 20-9918-6610 | MULERIDER POINTE APT LOAN | PRINCIPAL ON DEBT RETIREMENT | 223,290 |

| Account | Department | Account Title | Amount |
|--|-------------------------|---|--|
| 20-9918-6620 | | INTEREST ON DEBT RETIREMENT | 8,789 |
| | | _ | 232,079 |
| 20-9919-6610 20-9919-6620 | 2019B BOND ISSUE | PRINCIPAL ON DEBT RETIREMENT INTEREST ON DEBT RETIREMENT | 500,000 204,350 |
| 20-9919-6630 | | PAYING AGENT FEE ON DEBT RET. | 2,910 |
| | | - | 707,260 |
| TOTAL FOR STUDENT PUBLICATIONS | | | 3,132,856 |
| TOTAL FOR AUXILIARY ENTERPRISES | | | 16,093,914 |
| 58-2023-5020 58-2023-5130 58-2023-5900 58-2023-6000 | COLUMBIA RESIDENCE HALL | ADMINISTRATIVE SALARIES FED CWSP ALLOCATED FRINGES SUPPLIES & SERVICES | 6,000 17,975 1,995 2,250 |
| 58-2023-6004 58-2023-6900 58-2023-8300 | | ACCOUNTING/PROFESSIONAL FEES UTIL & INS ALLOCATION INTERFUND TRANSFERS | 3,000 102,094 462,900 596,214 |
| 58-2025-5020 58-2025-5130 58-2025-5900 58-2025-6000 58-2025-6004 58-2025-6900 58-2025-8300 | MAGNOLIA RESIDENCE HALL | ADMINISTRATIVE SALARIES FED CWSP ALLOCATED FRINGES SUPPLIES & SERVICES ACCOUNTING/PROFESSIONAL FEES UTIL & INS ALLOCATION INTERFUND TRANSFERS | 6,000 17,975 1,995 2,250 3,000 102,094 443,600 |
| 58-2027-5020 | ARKANSAS HALL | - ADMINISTRATIVE SALARIES | 576,914 6,000 |
| 58-2027-5130 58-2027-5900 58-2027-6000 58-2027-6004 58-2027-6900 58-2027-8300 | | FED CWSP ALLOCATED FRINGES SUPPLIES & SERVICES ACCOUNTING/PROFESSIONAL FEES UTIL & INS ALLOCATION INTERFUND TRANSFERS | 17,975 1,995 2,250 3,000 102,094 518,100 |
| | | - | 651,414 |
| TOTAL FOR PRIVATIZED HOUSING | | | 1,824,542 |
| TOTAL FOR E & G AND AUXILIARY AND PRIVATIZED HOUSING | | | 80,692,141 |